

Reston Community Center Community Survey

2019 Report

Prepared by the Center for Survey Research Weldon Cooper Center for Public Service University of Virginia

About this Report

The Center for Survey Research at the University of Virginia's Weldon Cooper Center conducted a survey for the Reston Community Center during the summer of 2019 to assess awareness and support for RCC; to understand current and projected use of programs; to identify barriers to RCC use; to assess the level of support for a performing arts center; and to identify accessible sources for information on leisure activities.

Center for Survey Research Contributing Staff

- Kara Fitzgibbon, Director
- Tom Guterbock, Academic Director





Weldon Cooper Center for Public Service Center for Survey Research

Table of Contents

I. Introduction	1
About the Survey	1
Survey Methodology	1
Survey Response	3
Demographic Overview	3
Analysis	8
Open-end Coding	8
Group Comparisons	8
II. Familiarity and Awareness	. 10
Importance of RCC	
Quality of life in Reston	. 10
Reston as a more attractive place to live	. 11
Reston as a more attractive place for businesses	. 11
III. Participation and Interest in RCC Programming	. 12
Use in Past Twelve Months	. 12
Age of participants	
Frequency of participation	. 12
Reasons for not attending in past twelve months	. 12
Lifetime participation	. 13
Participation and Interest per Program Type	
Most relevant existing programs	
Programs residents would like to see offered	. 15
IV. Access and Barriers to Participation	. 17
Desired Frequency and Type of Participation	
Barriers to Participation	. 17
Reasons for not attending as frequently as desired	
Strategies to Enable Participation	. 19
V. Facilities	. 20
Current Demand	. 20
Desired Facility Updates	
Performing Arts Center	
RCC Financing	
VI. Communications and Outreach	. 27
Regularly Used Media	. 27
Broadcast Television	
Sources for Leisure/Recreation Information	. 29
VII. Summary	
Awareness of RCC	. 33
Use of Programs	. 33
Barriers to Participation	
Support for a Performing Arts Center	
Communications	
Conclusion	. 34

Appendices

Appendix A: Weighted Probability Frequencies Appendix B: Weighted Probability and Non-probability Cross-tabulations Appendix C: Weighted Probability Cross-tabulations by Select Demographics Appendix D: Weighted Probability Means Comparisons across Demographics Appendix E: Questionnaire Appendix F: Open-ended Probability Responses Appendix G: Open-ended Non-probability Responses Appendix H: Methodology

List of Figures

Figure 1. Importance of RCC to overall quality of life in Reston	11
Figure 2. Reasons household has not participated in RCC programs in last 12 months	
Figure 3. Participation and interest by program type	14
Figure 4. Barriers to more frequent RCC participation	
Figure 5. Types of art content enjoyed by household	22
Figure 6. Interest in a larger venue in Reston	
Figure 7. Support for arts venue built by developer and operated by RCC	
Figure 8. Support for arts venue financed and built by bond issue	25
Figure 9. Types of media used on a regular basis	
Figure 10. Source of information about RCC programs and activities Figure 11. Source of information about leisure-time activities in general	30

List of Tables

Table 1. Survey tasks and dates	. 2
Table 2. Sample and population distributions across racial/ethnic affiliation and homeownership	
status	.4
Table 3. Sample and population distributions across gender, age, marital status, children, Hispan	nic
origin, and language	. 5
Table 4. Sample and population distributions across employment status, income, and education.	. 6
Table 5. Sample distributions across job location, length of residence, awareness of RCC, and use	
of RCC	. 7

EXECUTIVE SUMMARY

The Center for Survey Research at the University of Virginia conducted the 2019 Reston Community Center (RCC) Community Survey during the summer of 2019 to assess awareness and support for RCC; to understand current and projected use of programs; to identify barriers to RCC use; to assess the level of support for a performing arts center; and to identify accessible sources for information on leisure activities. Highlights of responses are identified below.

A total of 1,906 community members participated in the survey; 1,089 of these completions were probability-based and 817 were non-probability. A probability sample ensures that results reflect the community across demographic categories and present more accurate reflections of the community's attitudes. A non-probability sample offers the opportunity for anyone who is interested to offer their views, but also may reflect views that are not representative of the community taken as a whole. Across these samples, the survey was able to capture the wide range of experiences and opinions of Reston community members. In particular, the probability sample successfully reached residents relatively new to Reston (34% have lived in Reston less than 5 years) as well as residents with a range of experiences in using RCC. While the probability and non-probability samples vary somewhat in demographics and experiences with RCC, the two samples often responded comparably on opinion items, including on support for a new arts venue.

Because of the scientific methods used to recruit the probability sample, statistical results from the probability respondents can be generalized to the Reston population with a certain level of confidence (95%). For results based on the probability sample, the margin of error due to sampling is +/- 3.7%. Because of this, highlighted findings focus on responses from the probability sample, though there is occasional reference to the non-probability results as well. For complete responses across both samples, please see Appendix B of this report.

AWARENESS OF RESTON COMMUNITY CENTER

There were high levels of awareness and support for RCC.

- More than four out of five (84%) probability respondents said they were "very familiar" or "somewhat familiar" with RCC. This figure jumps to 96% of non-probability respondents.
- Strong majorities said RCC makes Reston a more attractive place to live (90%) or have a business (76%); these figures are nearly identical among the non-probability sample. Nearly half (47%) of probability respondents said that RCC is "very important" to the overall quality of life in Reston; 62% of non-probability respondents consider RCC "very important" to Reston.
- Over half of probability respondents (54%) said that they or a family member have participated in an RCC-sponsored event or class in the past twelve months. Among the respondents whose households had not attended RCC in the past year, 52% had attended an RCC program or event at some point in the past. In contrast, 81% of non-probability households had attended RCC in the past year, and among the households who had not attended in the past year, 73% had attended at some point in the past.

USE OF PROGRAMS

- Community events (40%), the Professional Touring Artist Series at the CenterStage (31%), drop-in swim (23%) and rental of RCC space (22%) were the most widely used programs/services among probability respondents. These were also the same top four used programs/services by non-probability respondents, though with higher rates of participation.
- Among probability respondents, lifelong learning had the highest level of potential interest (63%) yet only 17% participation. Similarly, land-based fitness and wellness programs were of interest (61%) with relatively low actual participation (17%).

Three in four probability respondents (76%) expressed a desire to participate in RCC programs more than they currently do, with classes being the area of greatest interest. Eighty percent of non-probability respondents would like to participate more than they do.

BARRIERS TO PARTICIPATION

Across samples, respondents express being "too busy" as the primary reason for not participating in RCC programs as much as they would like. In addition, they selected "current programs are scheduled at inconvenient times" and "lack of awareness of existing programs" as the other top reasons for not participating more.

SUPPORT FOR A PERFORMING ARTS CENTER

The topic of a performing arts center has drawn wide public attention with Reston residents holding passionate views. Survey findings suggest:

- There is widespread support for this type of center in Reston. Two-thirds (68%) of
 probability respondents were at least somewhat interested in Reston having a larger
 venue for performing arts, with half being either interested or very interested. These
 proportions of support are closely matched among non-probability respondents as
 well.
- Over 80% of probability respondents were at least somewhat supportive of RCC operating the arts venue if it were built by a developer; 68% of respondents were either supportive or very supportive of this. Support was again very similarly reported within the non-probability sample.
- The majority of probability respondents (56%) were supportive of RCC financing the building of a new arts venue by means of a bond issue, though support was comparatively lower than other scenarios. Nearly 40% of probability respondents were either supportive or very supportive of this financing route, and these percentages are comparable among non-probability respondents as well.

COMMUNICATIONS

RCC is committed to serving the entire Reston community and was interested in the types of media respondents regularly use, as well as respondents' sources for finding information on recreational activities.

- Online and print journalism, radio, broadcast television, and Facebook were the most widely used media, with approximately half of respondents regularly using each of these media.
- The RCC seasonal program guide was the most widely used source for information about RCC programming.
- Friends, family, and internet searches were the most widely cited source for general leisure/recreational information, followed by social media and local newspapers.

I. Introduction

About the Survey

The 2019 Reston Community Center Community Survey was conducted by the Center for Survey Research (CSR) during the summer of 2019. The purpose of the survey was to assess awareness and support for RCC; to understand current and projected use of programs; to identify barriers to RCC use; to assess the level of support for a performing arts center and to identify accessible sources for information on leisure activities.

The 2019 survey follows the 2009 Reston Community Center Citizen Satisfaction Survey, which CSR conducted for RCC in the fall of 2009. Since that time, the Reston population, like much of Northern Virginia, has grown¹. The total Reston population has increased by over 10% in the last decade, with the number of adults and households also increasing. The proportion of residents who are renters increased from 31% in 2009 to 39% in 2019. The population is also older, with a higher proportion of residents aged 65 and older. In addition, there is now a higher proportion of residents who identify as Hispanic or Latino than there was in 2009. Finally, the population's annual household income is higher, with a greater proportion in 2019 of households with an annual income over \$150,000, adjusted for inflation.

In addition to these demographic shifts, Reston has experienced significant changes in infrastructure. In 2014, the Silver Line officially opened, which facilitated travel in and out of Reston. Following the Silver Line extension, new zoning areas have been established that permit higher densities of mixed-use and residential building. With these changes, ongoing development, and increased population size, Reston residents continue to face high traffic congestion. Reston Community Center itself has undergone changes since the last survey, including the Aquatics Center renovation undertaken at the start of 2019. As RCC considers its plans for the next ten years, the results of this survey are intended to provide RCC with greater understanding of the current community's practices, needs, and priorities as they relate to recreation, leisure-time and culture.

Survey Methodology

The RCC's Board of Governors Long Range Planning Committee developed a conceptual outline to serve as the basis of the questionnaire. Using the conceptual outline and previous surveys conducted by the Center for Survey Research with residents of the Reston community, a questionnaire was developed and later pretested by a focus group convened at RCC on June 4, 2019. During the focus group, participants were first asked to individually complete the questionnaire. In group discussion, they were then given the opportunity to provide feedback on the content of the questionnaire and ask questions regarding the intent of the survey. Based on pretest feedback, significant edits were made to the questionnaire, including clarification of the survey's purpose, reformatting of the questionnaire, and reorganization of questions to

¹ Comparisons drawn between 2009 and 2019 are based on figures for Reston from the U.S. Census Bureau's American Community Survey 5-year Estimates.

improve flow and facilitate conditional logic, or skip patterns within the questionnaire. See Appendix E for a copy of the final questionnaire.

To support community-wide participation and maintain statistical integrity, the survey followed a mixed-probability and mixed-mode design. More specifically, the final sample was acquired through both probability and non-probability methods, and data were collected through both mail-in paper questionnaires as well as an online option. The questionnaires across sample types and modes were identical in terms of their content.

The probability sample was based on a stratified address-based sample (ABS) of 5,500 Reston households, meaning the probability survey was only available to Reston residents. These participants were first mailed an advance letter followed by a questionnaire packet that contained a cover letter and postage-paid return envelope. Non-respondents were sent a second questionnaire packet that provided instructions to participate in the survey online as an alternative to the included paper questionnaire. A closeout postcard was sent as a final reminder to non-respondents from the probability sample.

Non-probability participation was available to any individual over 18 who sought out the survey. RCC posted to their website a publicly available, open-access link to the online questionnaire. In addition, RCC made available 400 paper survey packets that community members could pick up, complete, and mail back directly to CSR.

For both samples, the questionnaire was available online in English and Spanish, and was available on paper in English, Spanish, Chinese, Russian, and Arabic.

A timeline of key dates during survey design and data collection is presented in Table 1.

Task	Date
Pretest focus group	June 4, 2019
Mail advance letters (probability)	July 3, 2019
Mail first questionnaire packets	July 15, 2019
(probability)	
Mail reminder letter (probability)	July 15, 2019
Open-source web survey launched (non- probability)	August 5, 2019
Mail second questionnaire, web-referral	August 15, 2019
packets (probability)	·····guet · e, _ e · e
Mail closeout reminder postcard	August 30, 2019
(probability)	
Close data collection (all)	September 16, 2019

Table 1. Survey tasks and dates

Data collection for probability and non-probability responses ended on September 16, 2019. CSR managed the tracking of responses and performed data entry for all paper completions. Data entry validation was performed on 15% of submitted questionnaires.

Survey Response

A total of 1,906 complete responses were collected, 1,089 of which were probability-based and 817 were non-probability. The survey response rate (based on completions from the probability sample) was 19.8%, with a margin of error of \pm 3.7 percent at the 95 percent level of confidence². For a detailed discussion of the survey methodology, including sampling design and weighting procedures, please see Appendix H.

Demographic Overview

An early task in the analysis of any survey data is comparing the demographics of the survey sample with the demographics of the population being studied. For example, surveys often over-represent women and people in higher socio-economic categories. When there are discrepancies between the demographic characteristics of the survey respondents and the full population, it is wise to "post-weight" the data in order to compensate for these differences. In post-weighting, greater statistical weight is assigned to respondents who are in categories under-represented in the survey results compared to the population, whereas those in over-represented groups are given lesser weight. Put differently, applying weights allows the survey sample to more closely mirror the demographics of Reston.

These weights are calculated by matching the survey sample's percentages to the population percentages on selected variables. The weighting procedure leads to small differences in the survey results but increases their accuracy by making them more reflective of the actual study population.

The probability survey data were post-weighted to the population (Reston residents) on a single characteristic: homeownership status by race. This means that survey responses from individuals in under-represented race/homeowner categories will be given greater weight so that the final data file more closely matches the distribution of these categories in the population. The non-probability results cannot be weighted because it is unknown what population this sample represents (e.g., some non-probability respondents live in Reston while others work in Reston but live elsewhere, others may live and work in a nearby area but still attend RCC events, and so on). For a complete description of the weighting procedures, including the base weighting conducted to counteract the effects of the probability sampling design, see Appendix H.

Table 2 provides the proportion breakdowns across racial/ethnic affiliation and homeownership within the samples and population. The first column shows the count and proportions of these variables among the non-probability sample, which as noted, cannot be weighted. The second column of the table shows the results from the probability sample prior to any weighting. The third column shows the results of the probability sample after all weighting has been applied. The narrative of the report focuses on the weighted probability sample as it this data that provides the study's ability to draw statistical inference and

² This margin of error is calculated using the finite population correction factor (fpc), which was 0.978 for this survey, and incorporating the design effect due to weighting, which was 1.625.

generalize survey results to the population of Reston. The fourth column presents estimates of the Reston population, when available. These population estimates are from the U.S. Census Bureau's American Community Survey 5-year Estimates.

As seen in Table 2, renters were under-represented across racial/ethnic affiliations, and White homeowners were over-represented. Post-stratification weighting helped to bring the probability sample in closer alignment to the Reston population on this measure. Specifically, the percentage of White homeowners in the weighted probability sample was brought down to 52%, and the percentage of White renters was brought up to 28%. The percentages of African American/Black renters, Asian renters, and Multiracial/Other race renters were also brought up to more closely match the Reston population.

	Non-probability Sample		Sam	Probability Sample Unweighted		Probability Sample Weighted		ton
	Own	Rent	Own	Rent	Own	Rent	Own	Rent
White	76.9%	7.4%	73.4%	10.1%	52.4%	27.5%	51.6%	27.1%
African American/Black	2.5%	1.5%	2.6%	1.2%	2.9%	4.2%	2.8%	5.2%
Asian	3.4%	0.5%	5.9%	1.8%	5.2%	4.1%	5.1%	4.5%
Multiracial/Other race	6.6%	1.2%	4.2%	0.7%	1.3%	2.5%	1.3%	2.4%
Total	89.4%	10.6%	86.2%	13.8%	61.8%	38.2%	60.8%	39.2%

While the post-stratification weighting only incorporated race by homeownership, other demographic proportions within the weighted probability sample were impacted. The following demographic overview discusses additional characteristics of the weighted probability data. Complete demographics for the full sample can be found in Appendix B.

As seen in Table 3, approximately 61% of the weighted probability respondents were female. The non-probability sample had an even larger portion female (78%). Slightly more than a third of the weighted probability respondents (34%) were over 64 years old, 29% were between the ages of 50 and 64, 13% were ages 40 to 49, and 24% were under 40 years of age. The probability respondents were slightly younger than respondents from the non-probability sample, though both still skewed older than the population. The average age of the weighted probability sample was 55 years old.

Approximately 62% of weighted probability respondents were married, with 21% of weighted probability respondents reporting that they had children living in the household. Both the probability and non-probability samples reflect the population well in the proportion of households with children.

						1 414 -		
		on-		ability		bility	_	_
	-	ability		mple	San	-	Res	ton
-		nple		eighted	Weighted			
	Ν	%	Ν	%	Ν	%	Ν	%
Gender								
Male	146	22.3%	410	39.8%	397	38.7%	22958	47.0%
Female	508	77.7%	619	60.2%	630	61.3%	25879	53.0%
Total	654	100.0%	1029	100.0%	1028	100.0%	48837	100.0%
Age			-					
18-29	10	1.6%	41	4.1%	73	7.5%	8943	18.3%
30-39	86	14.0%	146	14.7%	163	16.8%	9774	20.0%
40-49	114	18.5%	135	13.6%	124	12.7%	8940	18.3%
50-64	154	25.0%	286	28.9%	279	28.6%	12184	25.0%
65 and above	251	40.8%	382	38.6%	336	34.4%	8996	18.4%
Total	615	100.0%	990	100.0%	975	100.0%	48837	100.0%
Marital status								
Married	469	69.9%	689	66.1%	647	62.2%	25586	52.4%
Divorced or Separated	88	13.1%	142	13.6%	150	14.4%	6835	12.4%
Widowed	47	7.0%	79	7.6%	83	7.9%	1871	3.8%
Single	67	10.0%	132	12.7%	160	15.4%	14545	29.8%
Total	671	100.0%	1089	100.0%	1040	100.0%	48837	100.0%
Household has children in th	ne home	2						
No children	467	70.4%	738	77.5%	741	78.8%	18987	74.6%
Yes, have children	196	29.6%	214	22.5%	199	21.2%	6451	25.4%
Total	663	100.0%	952	100.0%	939	100.0%	25438	100.0%
Hispanic/Latinx origin								
Yes	17	2.6%	51	5.0%	55	5.4%	5284	10.8%
No	628	97.4%	959	95.0%	954	94.6%	43553	89.2%
Total	645	100.0%	1010	100.0%	1009	100.0%	48837	100.0%
Primary language spoken at								
English	660	96.6%	985	93.5%	965	91.6%	35431	72.5%
Language other than		5 0.070		55.570		5	00101	,
English	23	3.4%	68	6.5%	88	8.4%	13406	27.5%
Total	683	100.0%	1053	100.0%	1053	100.0%	48837	100.0%
10101	005	100.070	1000	100.070	1055	100.070	-0057	100.070

Table 3. Sample and population distributions across gender, age, marital status, children, Hispanic origin, and language

Five percent of probability respondents identified themselves as being of Hispanic or LatinX origin, which is a greater proportion than represented in the non-probability sample, though both show underrepresentation compared to the population of Reston.

Nine in ten weighted probability respondents (92%) reported English to be the primary language spoken in their household, compared to 73% in the population. Of those reporting

languages other than English, nearly one-quarter (24%) reported Spanish and an additional one-fifth (20%) reported Chinese as the primary language spoken in their household.

As seen in Table 4, 54% of weighted probability respondents were working full-time, an additional 9% were either working part-time or were self-employed, and 28% percent were retired. Of those reporting their income, 12% had annual household incomes less than \$50,000, over one-quarter (28%) earned \$50,000 to \$100,000, one-fifth (22%) earned \$100,000 to \$150,000, and two-fifths (39%) earned \$150,000 or more. The survey samples did skew toward a higher average income than the general population, though representation is fairly well matched in the middle-income categories from \$50,000 to \$149,999.

	Non- probability Sample		Probability Sample Unweighted		Probability Sample Weighted		Reston	
	Ν	%	Ν	%	Ν	%	Ν	%
Employment status ¹								
Working full-time	297	44.1%	521	50.0%	562	53.8%		
Working part-time	43	6.4%	62	5.9%	59	5.6%		
Working self-employed	38	5.6%	51	4.9%	39	3.7%		
Homemaker	28	4.2%	35	3.4%	39	3.8%		
Retired	244	36.2%	340	32.6%	290	27.8%		
Other	24	3.6%	34	3.3%	54	5.2%		
Total	674	100.0%	1043	100.0%	1043	100.0%		
Household income								
Less than \$50,000	40	8.6%	61	7.8%	94	11.7%	4276	16.8%
\$50,000 to \$99,999	118	25.4%	179	22.8%	222	27.5%	6668	26.2%
\$100,000 to \$149,999	110	23.7%	182	23.2%	177	21.8%	5709	22.4%
\$150,000 and higher	197	42.4%	362	46.2%	316	39.0%	8785	34.5%
Total	465	100.0%	784	100.0%	804	100.0%	25438	100.0%
Education								
Some college or less	65	9.7%	128	12.3%	152	14.7%	17794	36.4%
4-year college	179	26.7%	286	27.4%	302	29.0%	16991	34.8%
Some graduate school or								
more	426	63.6%	630	60.3%	586	56.3%	14052	28.8%
Total	670	100.0%	1044	100.0%	1040	100.0%	48837	100.0%

¹ Comparable categories are not available in the American Community Survey

Approximately 15% of weighted probability residents' highest achieved educational level was some college or less. Twenty-nine percent had attained a four-year college degree. Over half

(56%) had done some graduate work or completed a graduate program. Both survey samples did skew toward more education than the general Reston population.

Turning to measures specific to the survey, over two-thirds (69%) of the employed weighted probability respondents had a job located somewhere other than Reston (Table 5); this proportion was much lower among the non-probability respondents, where there was a more even split. About one-third of weighted probability respondents (34%) were relatively new to Reston, having lived there for less than five years. Fifteen percent had lived in Reston five to nine years, 24% had lived there 10 to 24 years, and 27% had lived there more than 25 years. The non-probability respondents had generally lived in Reston longer.

	Non-probability Sample		Proba San Unwei	nple	Probability Sample Weighted					
	Ν	%	Ν	%	Ν	%				
Job location										
Reston	162	48.20%	166	29.2%	182	30.8%				
Elsewhere	174	51.80%	402	70.8%	410	69.2%				
Total	336	100.0%	568	100.0%	592	100.0%				
Length of residence in Reston										
Less than 5 years	86	13.70%	268	25.2%	358	33.7%				
5 to 9 years	82	13.10%	146	13.7%	163	15.4%				
10 to 24 years	199	31.70%	291	27.3%	251	23.6%				
25 years or more	261	41.60%	359	33.7%	290	27.3%				
Total	628	100.0%	1064	100.0%	1061	100.0%				
Heard of Reston Community C	enter									
Yes	799	97.80%	1026	95.5%	1010	94.0%				
No	18	2.20%	48	4.5%	64	6.0%				
Total	817	100.0%	1074	100.0%	1074	100.0%				
Used Reston Community Cente	er in last 1	2 months								
Yes	635	81.20%	547	55.1%	527	54.1%				
No	147	18.80%	446	44.9%	448	45.9%				
Total	782	100.0%	993	100.0%	975	100.0%				

Table 5. Sample distributions across job location, length of residence, awareness of RCC, and use of RCC

Ninety-four percent of the weighted probability sample had heard of RCC, and 54% had someone in their household who participated in or attended an RCC program or event in the past 12 months. RCC use was much higher among the non-probability respondents with 81% having had someone in their household participate or attend an RCC event in the last 12 months.

For complete frequencies of the probability sample, see Appendix A. For additional comparison between the probability and non-probability samples, see Appendix B.

Analysis

Open-end Responses Coding

To provide respondents ample opportunity to fully share their experiences and opinions with RCC, the survey questionnaire contained multiple open-ended questions where respondents could write-in their answers. CSR performed thematic coding across all the open-ended responses, which entails an inductive and iterative process. When a similar or related response appears repeatedly for a given question, a code is assigned to represent that response category. These codes were tracked, assigned, and tallied using Microsoft Excel. Coding schemes were also reviewed by a second analyst to improve integrity of the subjective coding process.

For the close-ended questions that contained an open-end answer choice (e.g., an "Other, please specify"), new categories were added to the quantitative data file and analysis was rerun when the new category had a critical mass of cases (typically at least five cases). If an open-ended response was given by just one case, then a new category was not added to the data file because the count size would be too small for meaningful analysis. Additionally, if a respondent gave an open-ended response that matched one of the existing categories, their response was reassigned to the existing category.

For the free-form open-ended questions (e.g., "What programs or facilities would you like to see RCC offer that it does not currently?"), a summary is provided in the narrative of the recurrent common themes that emerged across those responses. The complete list of open-ended responses, by question, can be viewed in Appendices F and G.

Group Comparisons

For this study, two types of comparison analysis were prepared: cross-tabulations and means comparisons. Across both types of comparison, statistical significance tests were performed to verify the existence of statistical differences among various subgroups. For the cross-tabulations, Chi-Square tests of independence were used to determine statistical significance; t-tests were run to determine statistical significance across the means comparisons. Put simply, if a survey result is found to be statistically significant, then we can confidently expect the same finding to exist in our population (i.e., Reston).

The cross-tabulation analysis examines most of the attitudinal and behavioral measures by five demographic variables:

- Age
- Zip code
- Homeownership status
- Length of residence in Reston
- The presence of children in the home

The results of the demographic cross-tabulation analysis are presented in Appendix C.

The means comparison analysis breaks down a subset of attitudinal and behavioral measures by the following demographic variables:

- Marital status
- Gender
- Education
- The presence of children in the home
- Length of residence in Reston
- Homeownership status
- Zip code
- Age
- Employment status
- Location of job
- Ownership status of commercial/rental property in Reston
- Ownership status of a business in Reston
- Primary language spoken in the home
- Hispanic identification
- Racial/ethnic identification
- Annual household income

The results of the means comparison analysis can be found in Appendix D.

Unless otherwise noted, the analysis and summary of findings in this report are based on weighted probability responses only, which provide the measures of prevalence and enable inference to the larger Reston community.

While the scientifically drawn probability sample provides the statistical inference for the study, it was still vital to include non-probability data collection as well for several reasons. First, unlike the probability sample, the non-probability method allowed non-residents of Reston to participate in the survey. This is especially important as RCC serves not just those who live in Reston but all members of the Reston community, including those who work in Reston but may live elsewhere. Additionally, the non-probability design permitted additional household members to respond, not just those selected from the ABS sample, making the survey process more inclusive. Finally, the non-probability design provided the opportunity for any individual to express their experiences with and opinions about RCC. Because of that, the non-probability platform very well may have attracted more active and involved respondents, compared to the probability cases, as these were individuals who sought out the survey.

For complete non-probability responses, see Appendix B, which includes a comparison of non-probability respondents to probability respondents across all responses, and see Appendix G for non-probability respondents' open-ended comments.

II. Familiarity and Awareness

To begin, respondents were asked whether or not they had heard of Reston Community Center (RCC). Overwhelmingly, respondents indicated that they had heard of RCC, with 94% answering "yes" to this question. Only respondents who had heard of RCC were asked the remaining questions. Respondents who had not heard of RCC were asked to skip to the last section of the questionnaire – demographics.

Respondents who had heard of RCC were then asked about their familiarity with RCC's program offerings. Approximately four out of five respondents (83%) were at least somewhat familiar with RCC programming. There were several statistically significant demographic differences regarding familiarity. Residents who have children at home, own their homes, and/or are retired are more familiar with RCC programming. Additionally, familiarity increases with age as well as length of residence in Reston. See Appendix D (Mean Comparisons) for additional comparisons.

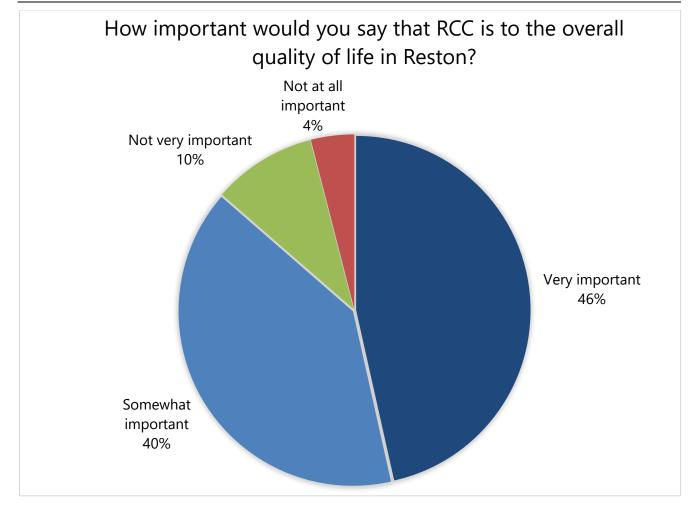
Importance of RCC

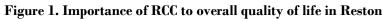
To gauge the general importance of RCC to the Reston community, respondents were asked a series of questions about RCC's impact on the quality of life in Reston and the extent to which RCC makes Reston a more attractive place to live and/or work.

Quality of life in Reston

When asked how important they consider RCC to the overall quality of life in Reston, respondents overwhelmingly agreed it was important (Figure 1). Nearly half of respondents (46%) said RCC was "very important," and an additional 40% said "somewhat important."

Reported importance was highest among residents who are older, work in Reston, speak a language other than English at home, whose household income is below \$50,000, and/or those who have lived in Reston for longer than 24 years (Appendix D).





Reston as a more attractive place to live

Nine out of ten respondents (90%) think RCC makes Reston a more attractive place to live. Agreement to this sentiment was highest among respondents who are younger than 29 and those older than 49 (Appendix C).

Reston as a more attractive place for businesses

In addition to RCC's impact on Reston as a place to live, respondents were asked their opinion on RCC's impact on Reston as a place for businesses. Three-quarters (76%) of respondents reported that RCC makes Reston a more attractive place for a business to locate.³ Respondents over 64 years old and those without children agreed with this sentiment at a statistically higher rate (Appendix C).

³ The 76% who answered "yes" reflects the valid percent, meaning between respondents who answered "yes" or "no," 76% said "yes." Two other answer categories were available for respondents – "it depends" and "don't know." These categories are excluded from the valid percent calculation, but counts and percent totals for all four categories are presented in Appendix C. It is worth noting that sizeable portions of respondents did select one of these two other categories.

III. Participation and Interest in RCC Programming

Use in Past Twelve Months

To assess current participation, respondents were asked, "In the past 12 months, have you and/or a household member attended a performance, class, workshop, or event at RCC or RCC-sponsored event?" Approximately half of respondents (54%) indicated that they or a household member had attended RCC in the last 12 months.

Participation in RCC programs in the past 12 months did vary by select demographic characteristics. Older respondents reported recent household participation at a higher rate than younger participants did. Rate of participation also increased with length of residence and the presence of children in the home (Appendix C).

Age of participants

Respondents who indicated their household had used RCC in the past 12 months were asked the ages of all household members who had recently participated. Over 40% of respondents reported a household member older than 65 who had used RCC, and this was the most reported age group. Participants ages 50 to 65 (reported by 33% of respondents) were the second most common age group of household RCC participants. For the complete age breakdown, see Appendix A.

Frequency of participation

Respondents whose households had used RCC programs in the last 12 months were also asked how frequently they or their household members participated. Most respondents (64%) indicated that they/their household members participate only occasionally. Seventeen percent participate a few times a month, 9% participate once a week and 10% participate multiple times a week.

Reasons for not attending in past twelve months

Respondents whose household had *not* participated in RCC programs in the past 12 months were asked the reason(s) for having not attended.⁴ As can be seen in Figure 2, being too busy was the most widely reported reason, with nearly 50% of respondents providing this answer. The next most common reason for not attending was a lack of awareness about current programs (29%), followed by a lack of interest in current RCC program offerings (22%). Percentages in Figure 2 total to more than 100 percent because respondents could offer more than one reason for not attending.

⁴ Additional categories were added in post-coding of open-ended responses: "Personal health constraint or providing care for family member" and "Tried to attend, but difficulty signing up/class was cancelled."

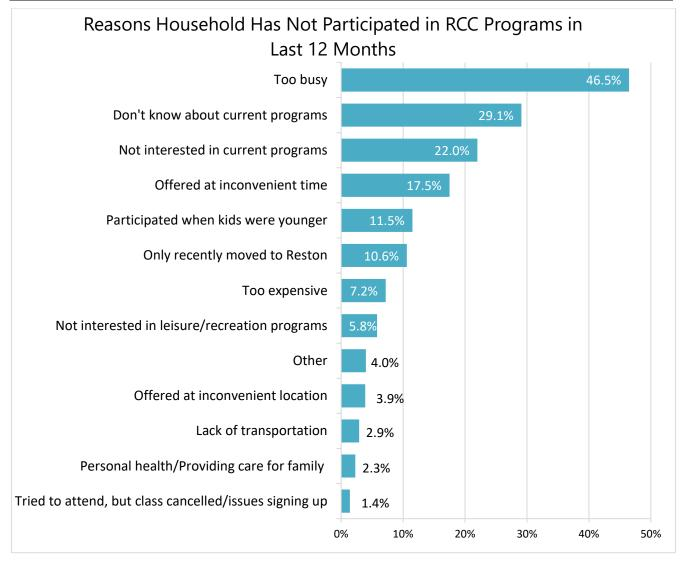


Figure 2. Reasons household has not participated in RCC programs in last 12 months

Lifetime participation

Respondents who indicated they had not attended or participated in an RCC or RCC-sponsored event in the last 12 months were then asked if they or members of their household had *ever* attended an RCC program or event. Of these respondents, slightly over half (51.6%) indicated that they had participated in RCC at some point in the past.

Participation and Interest per Program Type

To assess use of different programs, all respondents were asked to rate their participation or interest across a series of program types. Specifically, for each program, the respondent could indicate if they "Have participated/currently participate," "May be interested in participating," or were "Not ever interested in participating." The list of programs was:

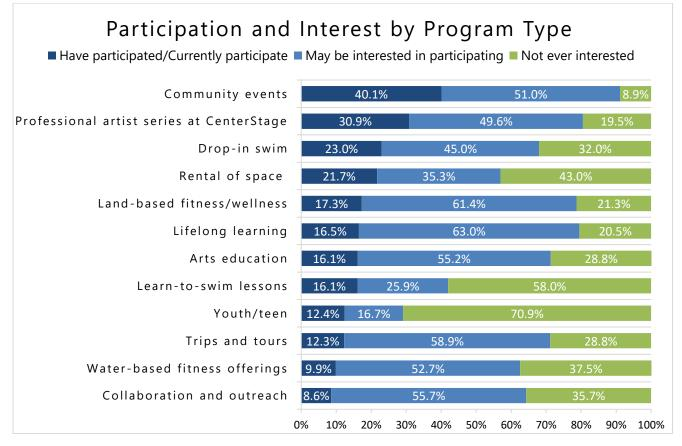
- Rental of space
- Drop-in swim

- Learn-to-swim lessons
- Water-based fitness offerings
- Arts education
- Community event
- Professional Touring Artists Series at the CenterStage
- Youth/teen
- Lifelong learning
- Land-based fitness/wellness
- Collaboration and outreach
- Trips and tours

As seen in Figure 3 below, community events are the most widely used program type with 40% of respondents' households having attended an RCC community event. An additional 51% of respondents are potentially interested in participating in a community event.

The Professional Touring Artist Series was the second most participated-in program type (31%), followed by drop-in swim (23%). It is worth noting that during 2019, swimming at RCC was prevented by the year-long renovation of the aquatics venue.

Figure 3. Participation and interest by program type



In terms of programs with high interest but relatively low participation, both lifelong learning and land-based fitness/wellness each had over 60% of respondents express interest.

Specifically, 63% of respondents reported potential interest in lifelong learning, while just 17% had participated in that program. Sixty-one percent of respondents expressed potential interest in land-based fitness/wellness with only 17% having participated. These two program types are followed closely in terms of potential interest by trips and tours, with 59% of respondents reporting interest compared to just 12% of respondents having participated.

Most relevant existing programs

Based on the previous list of program types, respondents were then asked in an open-ended question which programs they consider the most relevant to their household. Of the 854 respondents who answered this question, at least 25% *each* included community events, lifelong learning, land-based fitness, and/or the professional touring artist series in their response of programs most relevant to their household. Water-based fitness offerings and arts education were also popular choices, with both appearing in one in five respondents' list of programs. If one includes non-probability responses in the analysis of open-ended response, these same six program types are the most frequently cited. The complete lists of open-ended responses can be viewed in Appendices F and G.

Programs residents would like to see offered

Respondents were quite varied in their responses to the open-ended question, "What programs or facilities would you like to see RCC offer that it does not currently?" The most common responses included more age-specific programming, fitness/sports programming, and additional lifelong learning/educational courses.

Approximately one in five probability respondents who answered this question referenced agespecific programming. In terms of which age range(s) respondents wanted to see programming geared towards, answers were again varied. Many respondents mentioned senior programming specifically, while others suggested "adult only" programming aimed towards middle-aged adults. With respect to programming for youth and teens, it seemed that respondents were interested in more highly targeted programming for specific age groups. For example, one respondent cited a lack of programming for children under the age of 7, while others saw a need for infant care specifically. Other respondents mentioned programming specific to "tweens" (10-12 years old). Thus, while RCC has youth/teen cohort-specific programming already, respondents would like to see a greater number of programs, as well as programs that cater to specific, narrower, age ranges.

Fitness/sports programming and additional lifelong learning/educational courses each accounted for approximately 10% of responses. In terms of fitness/sports, some respondents listed specific sports/activities (tennis and yoga were among the more popular suggestions) while others simply suggested more of the existing fitness programs. Yoga came up in these responses as well, with a few respondents indicating that the current yoga offerings are too infrequent and are often full. A subset of respondents also requested fitness classes catered to individuals with limited mobility. Lastly, respondents also suggested offering fitness/sports programs that cater to working adults, mentioning either early mornings, later in the evenings,

or more weekend fitness/sports programming. For lifelong learning/education courses, responses were highly varied with little consistency. The suggestions for lifelong learning ranged from real estate classes, to cooking classes, to STEM training, to gardening, to various craft classes.

Lastly, a substantial number of respondents who answered this question (over 20%) indicated that they had no additional suggestions or were not sure what else RCC could offer. Given the other responses, it may be that some respondents are satisfied with the type and variety of programs already offered, but perhaps would like more varied hours or additional offerings of existing programming. The full list of open-ended responses from probability respondents can be reviewed in Appendix F, and the non-probability responses in Appendix G.

IV. Access and Barriers to Participation

Desired Frequency and Type of Participation

The next series of questions examined respondents' intended use of RCC facilities and programs. First, respondents were asked how often they would like to participate in RCC programs and activities. Approximately one-quarter (27%) of respondents would like to participate regularly, over one-third (37%) would like to participate occasionally, and one-quarter (26%) are interested in a few times a year. Only one in ten respondents (11%) had no current interest in participating.

When asked if they would like to participate in RCC programs/activities more than they currently do, over three-fourths (76%) of respondents said they would. In response to a follow-up question on the kinds of programs/activities that respondents would like to participate in more,⁵ nearly four in five respondents (79%) said they would like to take a class. Over 50% of respondents said either a workshop or performance. Participating in an RCC trip was the fourth most common response with 39% of respondents indicating interest in participating in these more. For the complete frequency, see Appendix A.

Barriers to Participation

Reasons for not attending as frequently as desired

Given that three in four respondents (76%) would like to participate in RCC more than they currently do, it is important to examine the factors preventing desired participation. To that end, respondents were given a list of potential barriers and asked to rate each item on a scale of one to five, with one representing "Not at all a barrier" and five indicating a "Significant barrier." The list of items was:

- Cost/too expensive
- Lack of transportation
- Locations of programming too far/not convenient
- Duration of commitment, not enough time/too busy
- Current programs are scheduled at inconvenient times
- Program schedule is inconsistent
- Classes/programs that respondent wants to take overlap
- Lack of awareness for existing programs
- Difficulty with registration
- Classes/programs always full
- Something else⁶

⁵ Additional categories were added in post-coding of open-ended responses: "Swimming/pool related" and "Fitness/sports activity."

⁶ The category of "Something else" was excluded from the graph because the number of responses was far fewer than for other categories, and the resulting percentages were then misleading. To review the frequency table for "Something else" and the other categories, see Appendix A.

Not having enough time/being too busy had the highest average rating (3.19), meaning it was the most widely reported barrier. Over 50% of respondents rated being too busy as either a four or five on the barrier scale (Figure 4). Respondents who have children, who are employed, and/or are between 30 and 64 years old rated this barrier significantly higher than did other respondents.

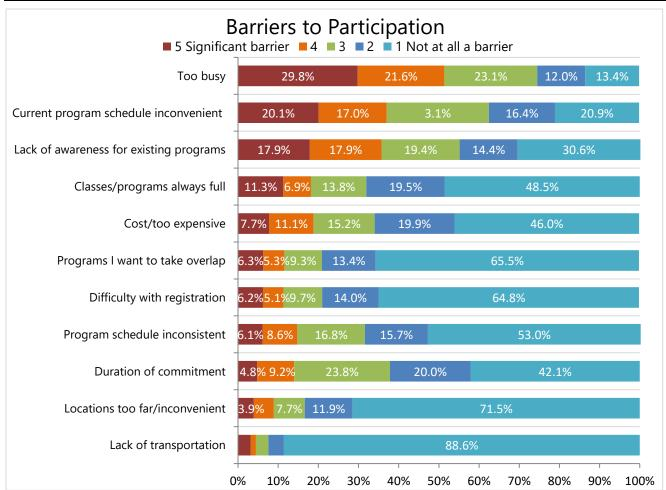


Figure 4. Barriers to more frequent RCC participation

The scheduling of current programs at inconvenient times was the second most widely reported barrier, based on the average of 2.92 on the one to five scale. Over a third (37%) of respondents rated this barrier as either a four or five. This barrier was rated significantly higher by respondents who are between 30 and 64 years old, whose educational level is less than a 4-year college degree, and those whose annual income is less than \$50,000.

A lack of awareness for existing programs was the third most cited barrier (mean of 2.61) with 36% of respondents rating this barrier as a four or five. This barrier was rated significantly higher by respondents who have lived in Reston for less than 10 years, work full-time, and/or are 30-39 or 50-64 years old.

Many other barriers' ratings also significantly differed by demographic characteristics. Of note, lack of transportation was rated significantly higher by respondents who are retired and/or

over 64 years old. Additionally, cost was a highly rated barrier by respondents who have children, are renters, whose educational level is less than a 4-year college degree, and/or whose household primarily speaks a language other than English. Unsurprisingly, the rating of cost as a barrier had an inverse linear relationship with household income. In other words, families with lower income rated cost as a greater barrier than did families with higher income. For the complete analysis of barrier ratings by demographic characteristics, please see Appendix D.

Strategies to Enable Participation

After respondents identified potential barriers to participation, they were then asked in an open-ended question, *"What could RCC do to enable you or your family to use RCC more?"* Approximately one in three respondents indicated that a wider range of classes and scheduling of programs would enable greater participation. The variety of this category of responses closely mirrored the program suggestions from the previous section. Again, respondents mentioned offering programming at additional times to accommodate working adults as well as age-specific programming.

In addition to a wider range of classes and a more accommodating schedule, approximately a quarter of respondents indicated that better communication would also enable greater participation. Multiple respondents indicated that they would like event alerts, either through text or through email. Online communication and advertising also came up regularly, with respondents encouraging RCC to better promote programs and activities around the community (using library billboards, etc.) and perhaps to implement some kind of regular newsletter that would allow potential participants to stay up-to-date on RCC events and programs. Some respondents also suggested using Facebook or other social media platforms. Complete responses can be found in Appendices F and G.

V. Facilities Current Demand

Respondents were asked the extent to which they think the existing recreational and cultural facilities in and around Reston meet the current demand. Most respondents reported that existing facilities either "definitely" (18%) or "probably" (57%) meet current demand.

However, in a separate question, respondents were asked if they had encountered any difficulty signing up for RCC programs specifically, due to classes/facilities already being full. Over 40% either had encountered difficulty trying to sign up or hadn't even bothered to try because they anticipated issues with demand being too high. RCC may consider adding additional classes/programs for high demand offerings in order to fully accommodate that demand.

Desired Facility Updates

Respondents were asked how important they consider it for RCC to continue to update existing facilities and carry out renovations. Over two-thirds of respondents considered RCC updates to be either "important" (35%) or "very important" (32%), and an additional one-fourth (26%) consider it either "somewhat" or "slightly" important for RCC to continue performing updates.

With a few exceptions, this opinion did not differ significantly by most demographic characteristics. However, it is worth noting that respondents who were newer to Reston (had lived in Reston less than five years) and/or worked in Reston did place significantly more importance on RCC updates and renovations.

Respondents who reported RCC updates and renovations being carried out as either "very important," "important," or "somewhat important," were then asked an open-ended follow-up question as to what updates or renovations they would like to see done at either RCC facility.

Regarding the Hunters Woods facility, the most common response (reported by approximately one-quarter of respondents) dealt with expansion and/or renovation of the performing arts space, fitness rooms/locker rooms, and casual lounge areas. Regarding the current performance space, respondents specifically requested improvements to the acoustics and seating. The survey results don't offer enough detail to determine if respondents were referring to the performance attributes of the CenterStage or the Community Room, but based on utilization, those comments likely pertain to the Community Room. The second most common comment referred to the pool, with respondents eager for the reopening following the improvements already underway.

Other recurrent responses were nonspecific routine maintenance/upkeep (20%) as well as updates related to aesthetic improvements (18%), like painting, landscaping, replacing the carpet, and updating the lighting and furniture. Additionally, one in ten respondents requested improved parking/access and increased security of the parking lot and area surrounding the Hunters Woods facility, especially at night.

Similar themes emerged in the requested updates to the Lake Anne facility. The most common response again referred to expansion and/or renovation of existing facilities (26%). Specifically,

respondents would like to see larger fitness spaces that are more private, larger and improved meeting spaces/classrooms, and renovated bathrooms. Approximately 19% of respondents described general upkeep, 11% requested aesthetic improvements, and 10% would like more parking available at Lake Anne.

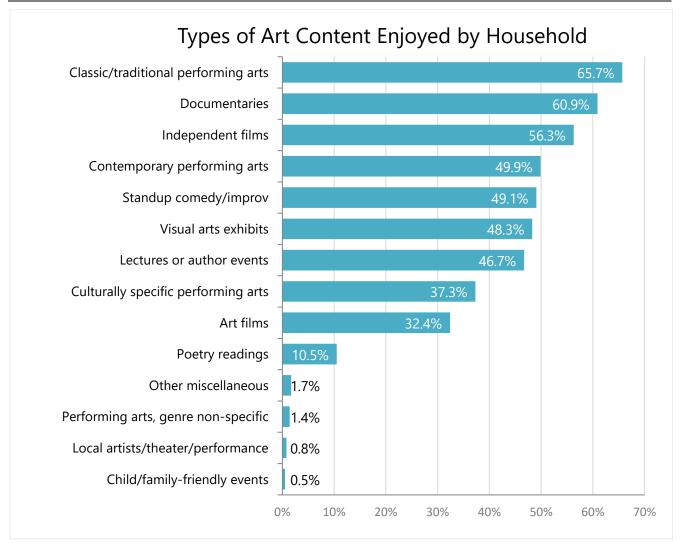
Performing Arts Center

In order to assess the Reston community's perspectives on expanding RCC's cultural and arts venues, respondents were asked a series of questions about their cultural consumption, interest in a larger performing arts venue, and level of support for different funding scenarios of a new performing arts center.

First, respondents were asked about the types of art content that their household likes.⁷ The most reported preferred art content was music, dance, and theater from America and Europe, which was liked by two-thirds of responding households. Documentaries (61%) and independent films (56%) were the second and third most cited types of art content. For the full range of responses, see Table 5 on the following page.

⁷ Additional categories were added in post-coding of open-ended responses: "Children/family-friendly events," "Local artists/theater/performance" and "Music, dance, or theater, genre non-specific."

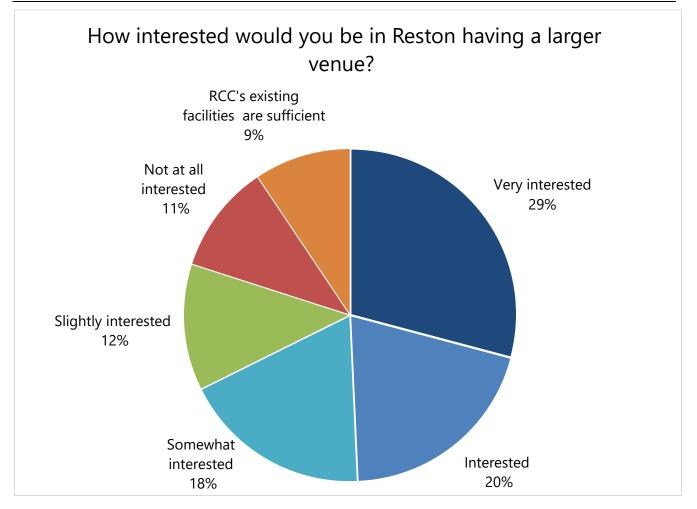
Figure 5. Types of art content enjoyed by household



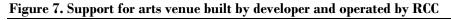
University of Virginia

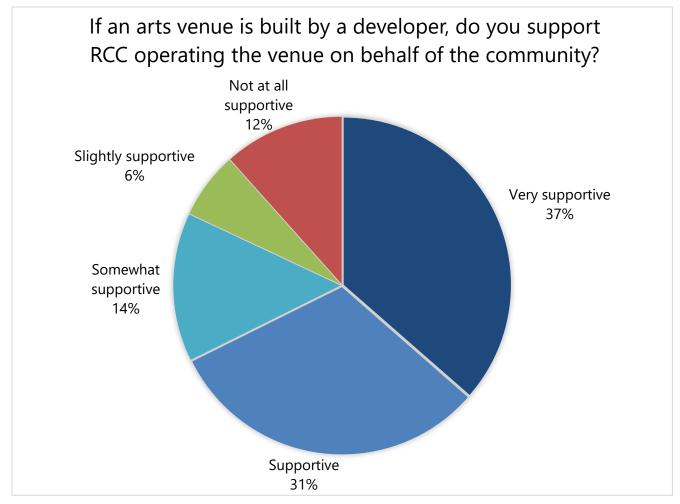
Respondents overall were interested in Reston having a larger venue in which to see music, dance, film screenings, and other types of performances, with two-thirds (67%) being at least somewhat interested (Figure 6). More specifically, half (49%) of respondents were either "very interested" or "interested," and an additional 12% were "slightly interested." Eleven percent of respondents are not at all interested, and another 9% think RCC's existing facilities are sufficient.

Figure 6. Interest in a larger venue in Reston



Regarding the construction of a performing arts center, there was broad support for a scenario in which a developer builds the venue and RCC operates the venue on behalf of the community (Figure 7). Four in five respondents (82%) were at least somewhat supportive of this scenario, with two out of three (68%) being either "very supportive" or "supportive." Twelve percent of respondents are "not at all supportive" of this scenario.





Respondents were asked about their support for an alternative scenario in which there is not a developer and instead RCC undertakes a bond referendum to obtain authority from Reston to borrow funds in order to build the new facility. The majority supported this scenario, though at a lower rate than if the venue were constructed by a developer, and there was a much larger share of respondents who are not at all interested in this route of construction. While over half of respondents (56%) were at least somewhat supportive of RCC financing the building of a new arts venue by means of a bond referendum, almost one-third (32%) of respondents were not at all supportive of this scenario (Figure 8).

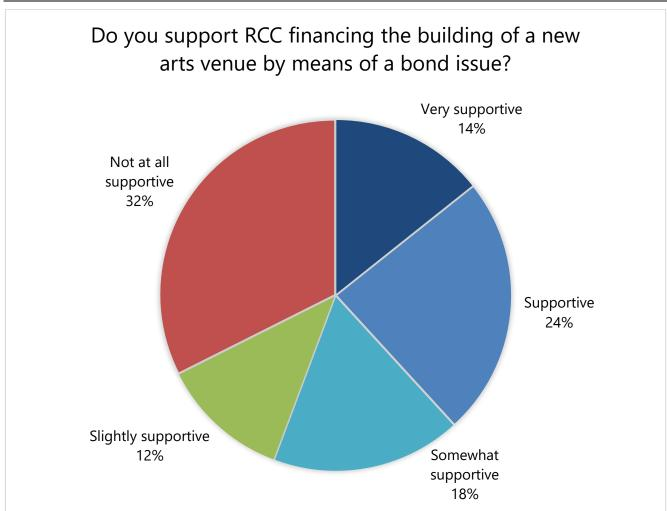


Figure 8. Support for arts venue financed and built by bond issue

RCC Financing

To measure the public's awareness of RCC's funding mechanism, respondents were given a brief description of the property tax and tax rate used to fund RCC and then asked if they were aware of this. Less than half (46%) were aware of RCC's funding structure prior to the survey.

Respondents were then presented with the following scenario and question: "When property tax values rise in our area, revenues raised from property taxes go up, too. If more tax money was

available to RCC due to new revenue, which of the following statements comes closest to your view? RCC should..." Listed answer categories were:

- Increase the number/types of programs
- Increase accessibility to programming by lowering prices/fees
- Add features to programs and facilities
- Something else

Respondents who selected "something else," had the space to write in an answer. CSR reviewed and coded these other responses, and established four additional categories:

- A combination of the first three listed categories
- Lower property taxes/return funds to taxpayers
- Maintenance of current facilities
- Build a new/additional facility

Approximately 34% would like RCC to use the new revenue to increase accessibility to programming by lowering fees. An additional 32% would like to see RCC increase the number and types of programs, and 23% would like RCC to add features to their programs and facilities. Just 4% of respondents would like RCC to lower property taxes or return the funds to taxpayers. For the full frequency, see Appendix A, and for the complete lists of write-in responses, see Appendices F and G.

In the context of funding and fees, respondents were also asked the extent to which they support RCC continuing to offer an income-based fee waiver program to help people with limited means participate in RCC programming. Respondents were overwhelmingly supportive of this program, with nearly 90% being at least somewhat supportive. Only 4% of respondents were not at all supportive of the fee waiver system. For the full frequency, see Appendix A.

Approximately two percent of respondents provided a write-in "Depends" response to this question. Among these respondents, a portion explained they simply needed more information about the current fee waiver program and requirements. Others felt the program needed modification or were accepting of the program so long as the applicants were effectively vetted, and benefits had limits. The complete lists of responses can be viewed in Appendices F and G.

VI. Communications and Outreach

To be sure that RCC is effectively sharing information with the Reston community, RCC was interested in learning about residents' media habits and current sources for information on leisure and recreational activities.

Regularly Used Media

Respondents were asked about the types of media they use on a regular basis, and they could select multiple media types.⁸ As seen in Figure 9 below, online journalism was the most commonly consumed media (61%), followed by broadcast television (54%), radio (53%), Facebook (49%) and print journalism (49%).

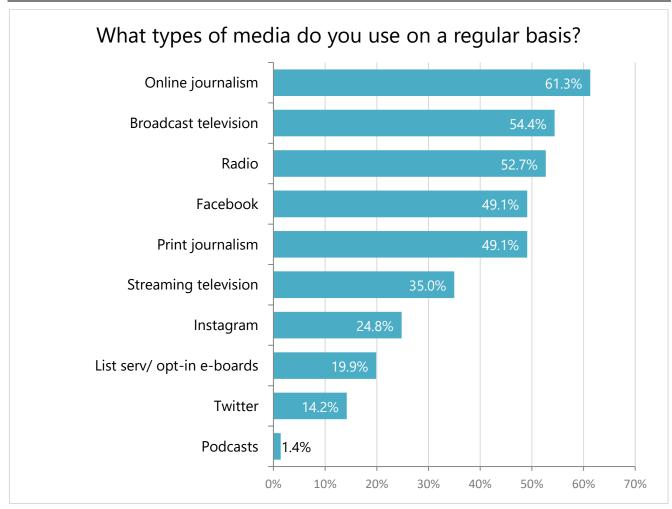


Figure 9. Types of media used on a regular basis

The types of media regularly used by respondents did significantly vary by several demographics.

⁸ Additional categories were added in post-coding of open-ended responses: "Non-media activity/source," "local publications," "email," "Internet searches/other websites," and "podcasts."

Online journalism use varied by age but did not follow a linear pattern. Instead, use of online journalism was highest among middle-aged adults, with three in four respondents (75%) age 40-49 regularly reading it, which is the highest of all age groups. Respondents with children reported higher use compared to respondents without children in the home. Additionally, use of online journalism was highest among residents who were newer to Reston, with use of this type of media decreasing in prevalence among residents who have lived in the area longer.

Broadcast television significantly increased in prevalence with age. Just 13% of respondents aged 18-29 reported regularly watching broadcast television; in contrast, 75% of respondents over 64 reported regularly watching. Regular use of broadcast television was also higher among homeowners, residents who have lived in Reston longer, and those without children in the home.

Listening to the radio was higher among homeowners than renters but did not significantly vary by other demographic traits.

Regular use of print journalism varied by age, with older respondents regularly reading it at a higher rate than younger respondents. Regular consumption of print journalism was also higher among homeowners and residents who have lived in Reston longer.

Facebook use was more common among younger respondents, with over 70% of those 18-29 years old using the platform compared to just 32% of respondents over 64 years old. Perhaps related to age, use of Facebook also varied by length of residence in Reston, with use highest among respondents who have lived in Reston less than five years. Respondents with children were also more likely to regularly use Facebook. For additional demographic comparisons of media use, please see Appendix C.

Broadcast Television/News Outlets

Respondents were also asked about their use of specific stations and news outlets within the broader media categories. Regarding local broadcast television,⁹ NBC 4 was the most widely watched channel (45%), followed by CBS 9 (31%), ABC 7 (20%), and FOX 5 (20%). For local news outlets, the most widely read outlet was the Washington Post/WP Weekender (47%). In addition, the Reston Association-published Reston magazine was regularly read by over a third of respondents (34%), followed by Reston Now (28%), Reston Patch (28%), Reston Connection (27%) and Around Reston (27%).¹⁰

While respondents reported a large variety of radio stations,¹¹ a handful were regularly listened to by sizable portions of the sample. Channel 103.5 WTOP was the most widely listened to station (36%), followed by 88.5 WAMU (34%), and 90.9 WETA (26%). For the complete tables

⁹ Additional categories were added in post-coding of open-ended responses: "PBS/WETA/WAMU," "Cable" "Other broadcast station."

¹⁰ Additional categories were added in post-coding of open-ended responses: "Non-local news outlet" and "non-print/online media outlet."

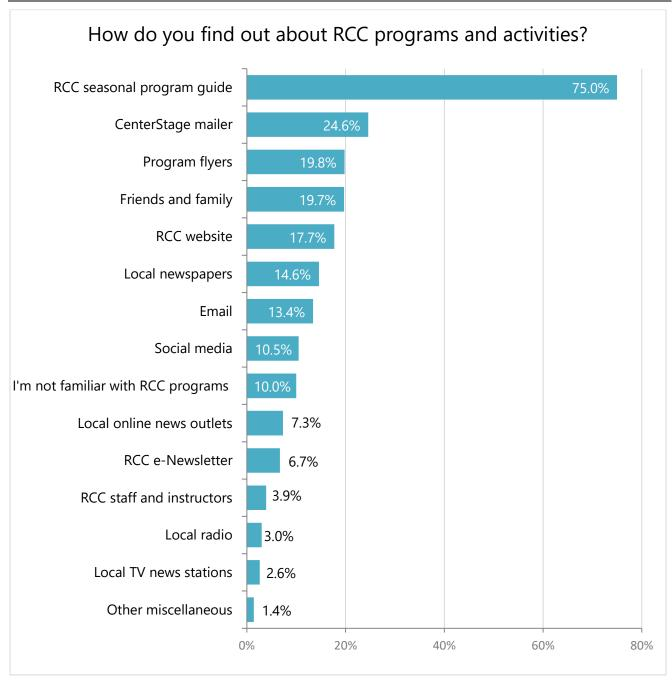
¹¹ Additional categories were added in post-coding of open-ended responses: "101.1(WWDC)," "SiriusXM," "97.1(WASH)," "89.3(WPFW)," and "91.9(WGTS)."

of frequencies for radio stations as well as news outlets and broadcast television, see Appendix A.

Sources for Leisure/Recreation Information

Respondents were asked how they find out about RCC-specific programs and activities. By far the most widely reported source was the RCC seasonal program guide, which three in four respondents (75%) selected as a source for their RCC information (Figure 10). The CenterStage Professional Touring Artist Series mailer was the next most commonly cited source for information (25%), followed by program flyers (20%), friends and family (20%), and the RCC website (18%).

Figure 10. Source of information about RCC programs and activities



The prevalence of these different sources of information did vary by demographic characteristics. Perhaps unsurprisingly, the groups for which these top sources are most widely reported are also the groups already involved at RCC: respondents who are older, have lived in the area longer, have children at home, and are homeowners.

Respondents were also asked how they find out about leisure-time activity options generally,¹² outside of RCC programs. As seen in Figure 11, the top sources of information for leisure

¹² An additional category was added in post-coding of open-ended responses: "Brochures, flyers, printed mailers."

activities were friends and family (51%), internet searches (51%), local newspapers (33%) and social media (33%).

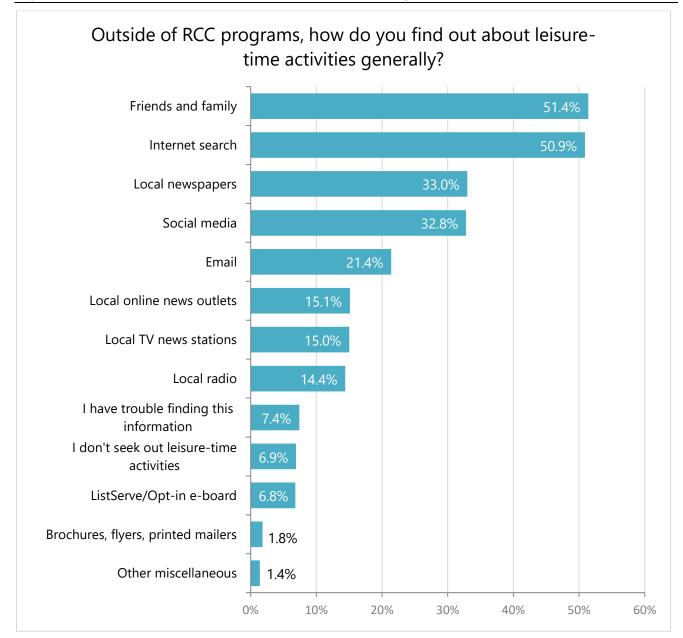


Figure 11. Source of information about leisure-time activities in general

Prevalence in use of these different sources of information did vary significantly by demographic traits. Friends and family as a source of information on leisure-time activities was most common among homeowners and respondents with children. Use of local newspapers as a source for leisure information was highest among older respondents, homeowners, long-time residents and those without children in the home. Both internet searches and social media were more widely used by younger respondents, residents who have not lived in Reston as long and those who have children.

Should RCC wish to direct program information to younger respondents or residents newer to the area, they should ensure their information is readily available online and regularly promoted on social media. This effort could be in addition to their ongoing printed publications (RCC seasonal guide and CenterStage mailer), which appear effective in reaching respondents who are older, long-time residents and homeowners.

VII. Summary

The Reston Community Center Community Survey was designed to assess awareness and support for RCC, current and projected use of programs, barriers to use, level of support for a performing arts center, and accessible sources for information on leisure activities.

Awareness of RCC

In general, there were high levels of awareness and support for RCC. More than four out of five respondents (83%) said they were "very familiar" or "somewhat familiar" with RCC. In addition, strong majorities said that RCC makes Reston a more attractive place to live (90%) or to have a business (76%). Approximately half (47%) of respondents said that RCC is "very important" to the overall quality of life in Reston.

Over half of respondents (54%) said that they or a family member have participated in an RCCsponsored event or class in the past twelve months. Among respondents who have not recently used RCC, the most common reason for not attending was being too busy (47%), followed by a lack of awareness about current RCC programs (29%). Respondents also cited inconvenience of scheduling as an impediment (18%).

Use of Programs

In evaluation of use across different types of RCC programs, community events were the most widely participated in program type, with 40% of respondents reporting having attended an event. An additional 51% reported possible interest in attending a community event in the future. The second most widely attended program type was the Professional Touring Artist Series at the CenterStage (31%), followed by drop-in swim (23%) and rental of RCC space (22%). Lifelong learning was the program type with the highest level of potential interest (63%) but only 17% participation, indicating great potential for growth in participation. Land-based fitness and wellness programs had a comparable ratio of interest (61%) to actual participation (17%). These two program types may be areas RCC should further explore and consider in terms of greater promotion and more flexible scheduling for the Reston community.

Barriers to Participation

Three in four respondents (76%) expressed a desire to participate in RCC programs more than they currently do, with classes being the area in which respondents are most interested in increasing their participation. The barriers cited for not attending RCC as much as one would like mirror many of the same reasons given by respondents who had not attended RCC in the past year. Reston residents express being too busy as the primary reason for not participating more in RCC, followed by finding RCC programs to be scheduled at inconvenient times and being unaware of existing programs.

And while three-quarters (75%) said that existing recreational facilities of all types in and around the Reston area meet the current demand, 43% of respondents either experienced difficulty trying to sign up for RCC programs or had not even bothered to try due to high

demand. RCC could explore ways to adjust their programming schedule to better accommodate potential patrons.

Support for a Performing Arts Center

The topic of a performing arts center has drawn wide public attention with Reston residents holding a variety of passionate views. In general, the survey findings suggest there is widespread support for this type of center in Reston. Specifically, two-thirds of respondents (68%) were at least somewhat interested in Reston having a larger venue for performing arts, with half being either interested or very interested. In terms of how that venue could be funded, four out of five respondents (82%) were at least somewhat supportive of RCC operating the arts venue if a developer built it; two-thirds of respondents were either supportive or very supportive of this. As an alternative funding scenario, support was comparatively lower for RCC financing the building of a new art venue by means of a bond issue, and a sizeable portion of respondents (56%) were still at least somewhat supportive of this financing route, and nearly 40% were either supportive or very supportive of the bond-issue option.

Communications

RCC is committed to serving the entire Reston community, which necessitates sharing RCC information on programming through a variety of channels in order to reach all Reston residents. As already noted, lack of awareness of the existing offerings and schedule was a commonly cited reason for not attending RCC more recently and/or more often. RCC was interested in the types of media respondents already regularly use and respondents' sources for finding information on recreational activities. Online and print journalism, radio, broadcast television, and Facebook were the most widely used media, with roughly half of respondents (ranging from 49% to 61%) regularly using each of these media. Regarding commonly used sources for information on RCC programming, the RCC seasonal program guide was by far the most widely used; three out of four respondents (75%) cited using it. When respondents were asked where they find out about leisure-time activities generally (not RCC-specific), "friends and family" and internet searches were the most widely cited sources for information, followed by social media and local newspapers. These results indicate that RCC would be well served to continue producing their seasonal program guide, to expand their online presence, and to share RCC program information widely via social media (Facebook in particular) and local news outlets.

Conclusion

The Reston Community Center's mission is to provide meaningful leisure-time and cultural experiences as a means to improve the quality of life for the entire Reston community. In their long-range planning, RCC and the Board of Governors are mindful of including community preferences and patron feedback, which was the impetus for the 2019 Reston Community Center Community Survey. The survey results indicate support for expanded program options and continued exploration of the potential for a new performing arts center in Reston. Findings also show the vast majority of residents would like to attend RCC events and programs more

than they currently do. Further, RCC can more effectively reach more community members by expanding the approaches used to communicate with potential patrons. Reston Community Center is a community institution with strong connections to its constituents and capacity for growth, and it will continue to value and incorporate public feedback.

The Weldon Cooper Center for Public Service

In every project we undertake and every community we serve, the Weldon Cooper Center draws on eighty years of experience and expertise from across the organization to support the needs of our clients and partners. Cooper Center professionals embrace mission and impact-driven service to individuals, organizations, governmental bodies, and communities seeking to serve the public good. We conduct advanced and applied research in collaboration with clients so they may make a difference in governance and community life. We offer training programs and expert assistance to public leaders and skill development for political leaders who seek to work cooperatively with others. Our values of access, collaboration, commitment to community, and impact guide our work. We welcome partnerships and invite conversation about your goals and needs.

The Center for Survey Research

The Center for Survey Research opens channels of communication to give voice to the many. By helping governments, organizations, and researchers to measure attitudes, opinions, behaviors and interests, we enable them to serve their communities more effectively. As a full-service facility, we offer customized project design, professional interviewing, data collection and analysis, report preparation and presentation, and ongoing conversation with clients to help put survey findings to work.



Weldon Cooper Center for Public Service Center for Survey Research

Appendix A:

Weighted Probability Frequencies

Frequency tables show response distribution across the full range of response options for each question. In these tables, the "Frequency" column shows the number of respondents who selected the corresponding answer. The "Percent" column reflects the percentage of respondents who selected each answer category among the total number of respondents. This includes missing responses—both non-substantive answer categories that have been designated as missing (e.g., "Don't know", "Not sure," "Prefer not to say") as well as system missing (i.e., blank responses). The "Valid Percent" column reflects the percentage of respondents who selected each answer category among the total number of respondents who provided a substantive answer to the question. In other words, the valid percent calculation excludes missing cases from the denominator. Unless otherwise noted, percentages presented in the narrative report reflect the valid percentages.

The data presented in these tables are based on responses from the probability sample only. The data have been weighted with base weights and post-stratification weights.

A1 Is there more than one person age 18 or older living in this household?						
		Frequency	Percent	Valid Percent	Cumulative Percent	
Valid	1 Yes	704	64.7	72.8	72.8	
	2 No	264	24.2	27.2	100.0	
	Total	968	89.0	100.0		
Missing	System	120	11.0			
Total		1088	100.0			

num_adults Number of adults 18 or older							
		Frequency	Percent	Valid Percent	Cumulative Percent		
Valid	2	572	52.5	84.1	84.1		
	3	75	6.9	11.1	95.2		
	4	25	2.3	3.7	98.9		
	5	6	0.6	0.9	99.8		
	6	2	0.1	0.2	100.0		
	Total	680	62.5	100.0			
Missing	System	408	37.5				
Total	I	1088	100.0				

ZIP Zip Code							
		Frequency	Percent	Valid Percent	Cumulative Percent		
Valid	1.00 20190	385	35.4	36.1	36.1		
	2.00 20191	456	41.9	42.8	78.9		
	3.00 20194	212	19.5	19.9	98.8		
	4.00 Other zip code	13	1.2	1.2	100.0		
	Total	1067	98.0	100.0			
Missing	System	21	2.0				
Total		1088	100.0				

Г

B1 Have you ever heard of Reston Community Center?						
		Frequency	Percent	Valid Percent	Cumulative Percent	
Valid	1 Yes	1010	92.8	94.0	94.0	
	2 No	64	5.9	6.0	100.0	
	Total	1074	98.7	100.0		
Missing	System	14	1.3			
Total		1088	100.0			

B2 Ho	B2 How familiar are you with the programs of Reston Community Center?						
		Frequency	Percent	Valid Percent	Cumulative Percent		
Valid	1 Very familiar	250	22.9	25.3	25.3		
	2 Somewhat familiar with the programs	573	52.7	58.1	83.4		
	3 Not at all familiar with the programs	163	15.0	16.6	100.0		
	Total	986	90.6	100.0			
Missing	4 Not sure	18	1.7				
	System	84	7.7				
	Total	102	9.4				
Total	ł	1088	100.0				

B3 How important would you say that RCC is to the overall quality of life in Reston?							
		Frequency	Percent	Valid Percent	Cumulative Percent		
Valid	1 Very important	431	39.7	46.5	46.5		
	2 Somewhat important	371	34.1	39.9	86.4		
	3 Not very important	89	8.2	9.6	96.0		
	4 Not at all important	37	3.4	4.0	100.0		
	Total	928	85.3	100.0			
Missing	5 Don't know	78	7.2				
	System	82	7.5				
	Total	159	14.7				
Total		1088	100.0				

B4 In your opinion, does RCC make Reston a more attractive place to live?							
		Frequency	Percent	Valid Percent	Cumulative Percent		
Valid	1 Yes	782	71.9	89.8	89.8		
	2 No	89	8.2	10.2	100.0		
	Total	871	80.1	100.0			
Missing	3 Don't know	133	12.2				
	System	84	7.7				
	Total	217	19.9				
Total		1088	100.0				

B5 In your opinion, does RCC make Reston a more attractive place for a business to locate?						
		Frequency	Percent	Valid Percent	Cumulative Percent	
Valid	1 Yes	395	36.3	76.1	76.1	
	2 No	124	11.4	23.9	100.0	
	Total	519	47.7	100.0		
Missing	3 It depends	187	17.2			
	4 Don't know	299	27.5			
	System	82	7.5			
	Total	569	52.3			
Total		1088	100.0			

C1 In the past 12 months, have you and/or a household member attended a performance, class, workshop, or event at RCC or RCC-sponsored event?							
		Frequency	Percent	Valid Percent	Cumulative Percent		
Valid	1 Yes	527	48.5	54.1	54.1		
	2 No	448	41.2	45.9	100.0		
	Total	975	89.6	100.0			
Missing	System	113	10.4				
Total		1088	100.0				

	C1a Frequencies							
		Respo	nses	Percent of				
		Ν	Percent	Cases				
C1a Age of household members that participated	C1a_1 Age: Less than 5	37	4.9%	7.0%				
in RCC program in last 12	C1a_2 Age: 5-11	60	8.1%	11.4%				
months ^a	C1a_3 Age: 12-18	53	7.0%	9.9%				
	C1a_4 Age: 19-29	51	6.7%	9.5%				
	C1a_5 Age: 30-39	84	11.1%	15.7%				
	C1a_6 Age: 40-49	72	9.5%	13.5%				
	C1a_7 Age: 50-65	174	23.2%	32.7%				
	C1a_8 Age: Over 65	220	29.4%	41.4%				
Total	1	751	100.0%	141.1%				

C1b These days, about how often do you or other members of your household participate	•
in RCC programs or services?	

		Frequency	Percent	Valid Percent	Cumulative Percent
Valid	1 Multiple times a week	50	4.6	9.6	9.6
	2 About once a week	48	4.4	9.3	18.9
	3 A few times a month	87	8.0	16.9	35.8
	4 Only occasionally	333	30.6	64.2	100.0
	Total	518	47.6	100.0	
Missing	5 Not sure/Don't know	13	1.1		
	System	557	51.2		
	Total	570	52.4		
Total	L	1088	100.0		

		Re	sponses	Percent
		Ν	Percent	of Cases
C1c Why have you and/or	C1c_1 Too busy	223	28.2%	46.5%
your family not attended in past 12 months ^a	C1c_2 Too expensive	35	4.4%	7.2%
	C1c_3 Offered at inconvenient time	84	10.6%	17.5%
	C1c_4 Offered at inconvenient location	19	2.4%	3.9%
	C1c_5 Lack of transportation	14	1.7%	2.9%
	C1c_6 Participated when kids were younger	55	7.0%	11.5%
	C1c_7 I don't know about current programs/activities	140	17.7%	29.1%
	C1c_8 Only recently moved to Reston	51	6.4%	10.6%
	C1c_9 Not interested in current programs/activities	106	13.4%	22.0%
	C1c_10 Not interested in leisure/recreations programs/activities	28	3.5%	5.8%
	C1c_11 Other miscellaneous	19	2.4%	4.0%
	C1c_12 Personal health constraint or providing care for family member	11	1.4%	2.3%
	C1c_13 Tried to attend, but difficulty signing up/class was cancelled	7	0.8%	1.49
Total		790	100.0%	164.7%

C1d Have you or any member of your family ever attended a class, workshop, or event at RCC or an RCC-sponsored event?

		Frequency	Percent	Valid Percent	Cumulative Percent
Valid	1 Yes	220	20.2	51.6	51.6
	2 No	206	19.0	48.4	100.0
	Total	426	39.2	100.0	
Missing	3 Not sure/Don't know	34	3.1		
	System	628	57.7		
	Total	662	60.8		
Total		1088	100.0		

C2_1 Program type: Rental of space for Reston individuals/organizations							
		Frequency	Percent	Valid Percent	Cumulative Percent		
Valid	1 Have participated/Currently participate	173	15.9	21.7	21.7		
	2 May be interested in participating	281	25.9	35.3	57.0		
	3 Not ever interested	343	31.5	43.0	100.0		
	Total	798	73.3	100.0			
Missing	4 Don't know	118	10.8				
	System	173	15.9				
	Total	290	26.7				
Total	L	1088	100.0				

	C2_2 Program type: Drop-in swim								
		Frequency	Percent	Valid Percent	Cumulative Percent				
Valid	1 Have participated/Currently participate	201	18.5	23.0	23.0				
	2 May be interested in participating	394	36.2	45.0	68.0				
	3 Not ever interested	281	25.8	32.0	100.0				
	Total	876	80.5	100.0					
Missing	4 Don't know	48	4.4						
	System	164	15.1						
	Total	212	19.5						
Total		1088	100.0						

C2_3 Program type: Learn-to-swim lessons							
		Frequency	Percent	Valid Percent	Cumulative Percent		
Valid	1 Have participated/Currently participate	138	12.7	16.1	16.1		
	2 May be interested in participating	222	20.4	25.9	42.0		
	3 Not ever interested	497	45.7	58.0	100.0		
	Total	857	78.8	100.0			
Missing	4 Don't know	49	4.5				
	System	182	16.8				
	Total	231	21.2				
Total		1088	100.0				

C2_4 Program type: Water-based fitness offerings							
		Frequency	Percent	Valid Percent	Cumulative Percent		
Valid	1 Have participated/Currently participate	84	7.7	9.9	9.9		
	2 May be interested in participating	448	41.2	52.7	62.5		
	3 Not ever interested	319	29.3	37.5	100.0		
	Total	851	78.2	100.0			
Missing	4 Don't know	52	4.7				
	System	186	17.1				
	Total	237	21.8				
Total		1088	100.0				

C2_5 Program type: Arts education								
		Frequency	Percent	Valid Percent	Cumulative Percent			
Valid	1 Have participated/Currently participate	138	12.7	16.1	16.1			
	2 May be interested in participating	474	43.6	55.2	71.2			
	3 Not ever interested	247	22.7	28.8	100.0			
	Total	859	78.9	100.0				
Missing	4 Don't know	41	3.7					
	System	189	17.3					
	Total	229	21.1					
Total		1088	100.0					

C2_6 Program type: Community events								
		Frequency	Percent	Valid Percent	Cumulative Percent			
Valid	1 Have participated/Currently participate	362	33.3	40.1	40.1			
	2 May be interested in participating	460	42.3	51.0	91.1			
	3 Not ever interested	81	7.4	8.9	100.0			
	Total	903	83.0	100.0				
Missing	4 Don't know	37	3.4					
	System	148	13.6					
	Total	185	17.0					
Total		1088	100.0					

C2_7 Program type: Professional artist series at CenterStage							
		Frequency	Percent	Valid Percent	Cumulative Percent		
Valid	1 Have participated/Currently participate	269	24.7	30.9	30.9		
	2 May be interested in participating	430	39.6	49.6	80.5		
	3 Not ever interested	169	15.6	19.5	100.0		
	Total	868	79.8	100.0			
Missing	4 Don't know	58	5.3				
	System	161	14.8				
	Total	220	20.2				
Total		1088	100.0				

C2_8 Program type:Youth/teen							
		Frequency	Percent	Valid Percent	Cumulative Percent		
Valid	1 Have participated/Currently participate	98	9.0	12.4	12.4		
	2 May be interested in participating	132	12.2	16.7	29.1		
	3 Not ever interested	563	51.7	70.9	100.0		
	Total	793	72.9	100.0			
Missing	4 Don't know	84	7.7				
	System	211	19.4				
	Total	294	27.1				
Total		1088	100.0				

C2_9 Program type: Lifelong learning							
		Frequency	Percent	Valid Percent	Cumulative Percent		
Valid	1 Have participated/Currently participate	140	12.9	16.5	16.5		
	2 May be interested in participating	534	49.1	63.0	79.5		
	3 Not ever interested	174	16.0	20.5	100.0		
	Total	848	78.0	100.0			
Missing	4 Don't know	68	6.2				
	System	172	15.8				
	Total	240	22.0				
Total	· ·	1088	100.0				

C2_10 Program type: Land-based fitness/wellness							
		Frequency	Percent	Valid Percent	Cumulative Percent		
Valid	1 Have participated/Currently participate	146	13.4	17.3	17.3		
	2 May be interested in participating	520	47.8	61.4	78.7		
	3 Not ever interested	181	16.6	21.3	100.0		
	Total	847	77.8	100.0			
Missing	4 Don't know	59	5.4				
	System	183	16.8				
	Total	241	22.2				
Total		1088	100.0				

C2_11 Program type: Collaboration and outreach							
		Frequency	Percent	Valid Percent	Cumulative Percent		
Valid	1 Have participated/Currently participate	62	5.7	8.6	8.6		
	2 May be interested in participating	402	37.0	55.7	64.3		
	3 Not ever interested	258	23.7	35.7	100.0		
	Total	723	66.4	100.0			
Missing	4 Don't know	167	15.3				
	System	198	18.2				
	Total	365	33.6				
Total		1088	100.0				

C2_12 Program type: Trips and tours						
		Frequency	Percent	Valid Percent	Cumulative Percent	
Valid	1 Have participated/Currently participate	103	9.4	12.3	12.3	
	2 May be interested in participating	494	45.4	58.9	71.2	
	3 Not ever interested	241	22.2	28.8	100.0	
	Total	838	77.0	100.0		
Missing	4 Don't know	85	7.8			
	System	166	15.2			
	Total	250	23.0			
Total		1088	100.0			

D1 How often would you like to participate in RCC programs and activities?						
		Frequency	Percent	Valid Percent	Cumulative Percent	
Valid	1 Regularly	247	22.7	26.7	26.7	
	2 Occasionally	344	31.6	37.2	63.9	
	3 A few times a year	236	21.7	25.5	89.4	
	4 No current interest in participating	98	9.0	10.6	100.0	
	Total	925	85.0	100.0		
Missing	5 Not sure/Don't know	75	6.9			
	System	88	8.1			
	Total	163	15.0			
Total		1088	100.0			

D2 Would you like to participate in RCC programs/activities more than you currently do, either now, or in the future?							
		Frequency	Percent	Valid Percent	Cumulative Percent		
Valid	1 Yes	741	68.1	76.1	76.1		
	2 No	233	21.5	23.9	100.0		
	Total	975	89.6	100.0			
Missing	System	113	10.4				
Total		1088	100.0				

D2a Frequencies							
		Respo	onses	Percent			
		Ν	Percent	of Cases			
D2a Kinds of	D2a_1 Class	570	32.3%	78.8%			
programs/activities you would like to participate in or attend	D2a_2 Workshop	393	22.3%	54.4%			
more ^a	D2a_3 RCC trip	278	15.7%	38.4%			
	D2a_4 Performance	386	21.9%	53.5%			
	D2a_5 Camp	64	3.6%	8.8%			
	D2a_6 Other miscellaneous	35	2.0%	4.9%			
	D2a_7 Swimming/pool related	18	1.0%	2.5%			
	D2a_8 Fitness/sports activity	20	1.1%	2.8%			
Total		1763	100.0%	244.1%			

D2b_1 To what extent is the following item a barrier to participation in RCC programs: Cost/too expensive?							
		Frequency	Percent	Valid Percent	Cumulative Percent		
Valid	1 (1) Not at all a barrier	303	27.9	46.0	46.0		
	2 (2)	131	12.1	19.9	65.9		
	3 (3)	100	9.2	15.2	81.2		
	4 (4)	73	6.7	11.1	92.2		
	5 (5) Significant barrier	51	4.7	7.8	100.0		
	Total	659	60.6	100.0			
Missing	6 Don't know	31	2.8				
	System	398	36.6				
	Total	429	39.4				
Total	I	1088	100.0				

D2b_2 To what extent is the following item a barrier to participation in RCC	programs:
Lack of transportation?	

		Frequency	Percent	Valid Percent	Cumulative Percent
Valid	1 (1) Not at all a barrier	597	54.8	88.5	88.5
	2 (2)	26	2.4	3.9	92.4
	3 (3)	21	1.9	3.1	95.5
	4 (4)	9	0.8	1.3	96.9
	5 (5) Significant barrier	21	1.9	3.1	100.0
	Total	674	61.9	100.0	
Missing	6 Don't know	10	0.9		
	System	404	37.2		
	Total	414	38.1		
Total		1088	100.0		

D2b_3 To what extent is the following item a barrier to participation in RCC programs: Locations of programming too far/not convenient?							
		Frequency	Percent	Valid Percent	Cumulative Percent		
Valid	1 (1) Not at all a barrier	473	43.5	71.5	71.5		
	2 (2)	79	7.3	12.0	83.4		
	3 (3)	51	4.7	7.7	91.2		
	4 (4)	33	3.0	4.9	96.1		
	5 (5) Significant barrier	26	2.4	3.9	100.0		
	Total	662	60.8	100.0			
Missing	6 Don't know	26	2.3				
	System	400	36.8				
	Total	426	39.2				
Total		1088	100.0				

D2b_4 To what extent is the following item a barrier to participation in RCC programs: Duration of commitment?						
		Frequency	Percent	Valid Percent	Cumulative Percent	
Valid	1 (1) Not at all a barrier	265	24.4	42.2	42.2	
	2 (2)	126	11.6	20.1	62.3	
	3 (3)	150	13.7	23.8	86.1	
	4 (4)	58	5.3	9.2	95.3	
	5 (5) Significant barrier	30	2.7	4.7	100.0	
	Total	629	57.8	100.0		
Missing	6 Don't know	43	3.9			
	System	416	38.3			
	Total	459	42.2			
Total	1	1088	100.0			

D2b_5 To what extent is the following item a barrier to participation in RCC programs: Not enough time/too busy?							
		Frequency	Percent	Valid Percent	Cumulative Percent		
Valid	1 (1) Not at all a barrier	92	8.5	13.5	13.5		
	2 (2)	82	7.5	11.9	25.4		
	3 (3)	158	14.5	23.1	48.5		
	4 (4)	148	13.6	21.7	70.2		
	5 (5) Significant barrier	204	18.8	29.8	100.0		
	Total	685	62.9	100.0			
Missing	6 Don't know	7	0.6				
	System	397	36.5				
	Total	403	37.1				
Total		1088	100.0				

D2b_6 To what extent is the following item a barrier to participation in RCC programs: Current programs are scheduled at inconvenient times?

		Frequency	Percent	Valid Percent	Cumulative Percent
Valid	1 (1) Not at all a barrier	121	11.1	21.0	21.0
	2 (2)	95	8.8	16.5	37.5
	3 (3)	147	13.5	25.4	62.9
	4 (4)	98	9.0	17.0	79.9
	5 (5) Significant barrier	116	10.7	20.1	100.0
	Total	578	53.1	100.0	
Missing	6 Don't know	107	9.8		
	System	403	37.0		
	Total	510	46.9		
Total		1088	100.0		

D2b_7 To	what extent is the following i Program sch	item a barrier t edule is incons		ation in RCC p	orograms:
		Frequency	Percent	Valid Percent	Cumulative Percent
Valid	1 (1) Not at all a barrier	233	21.4	52.8	52.8
	2 (2)	69	6.4	15.7	68.5
	3 (3)	74	6.8	16.8	85.3
	4 (4)	38	3.5	8.6	93.9
	5 (5) Significant barrier	27	2.5	6.1	100.0
	Total	440	40.5	100.0	
Missing	6 Don't know	222	20.4		
	System	425	39.1		
	Total	648	59.5		
Total	1	1088	100.0		

D2b_8 To what extent is the following item a barrier to participation in RCC programs: Classes/programs that I want to take overlap?									
		Frequency	Percent	Valid Percent	Cumulative Percent				
Valid	1 (1) Not at all a barrier	323	29.7	65.6	65.6				
	2 (2)	66	6.1	13.5	79.1				
	3 (3)	46	4.3	9.4	88.5				
	4 (4)	26	2.4	5.3	93.8				
	5 (5) Significant barrier	31	2.8	6.2	100.0				
	Total	493	45.3	100.0					
Missing	6 Don't know	167	15.4						
	System	428	39.3						
	Total	595	54.7						
Total	L	1088	100.0						

D2h 7 To what extent is the following its hausias ta s ticination in DCC

D2b_9 To	what extent is the following i Lack of awarene				orograms:
		Frequency	Percent	Valid Percent	Cumulative Percent
Valid	1 (1) Not at all a barrier	195	17.9	30.5	30.5
	2 (2)	92	8.5	14.4	45.0
	3 (3)	124	11.4	19.4	64.3
	4 (4)	114	10.5	17.8	82.1
	5 (5) Significant barrier	114	10.5	17.9	100.0
	Total	638	58.7	100.0	
Missing	6 Don't know	40	3.7		
	System	409	37.6		
	Total	449	41.3		
Total		1088	100.0		

D2b_10 To what extent is the following item a barrier to participation in RCC programs: Difficulty with registration?								
		Frequency	Percent	Valid Percent	Cumulative Percent			
Valid	1 (1) Not at all a barrier	356	32.7	64.9	64.9			
	2 (2)	77	7.1	14.0	78.9			
	3 (3)	53	4.9	9.6	88.5			
	4 (4)	28	2.6	5.2	93.7			
	5 (5) Significant barrier	34	3.2	6.3	100.0			
	Total	549	50.4	100.0				
Missing	6 Don't know	124	11.4					
	System	416	38.2					
	Total	539	49.6					
Total	·	1088	100.0					

...... where the the felle a 14. h -11-

D2b_11 To what extent is the following item a barrier to participation in RCC programs: Classes/programs always full?									
		Frequency	Percent	Valid Percent	Cumulative Percent				
Valid	1 (1) Not at all a barrier	211	19.4	48.5	48.5				
	2 (2)	85	7.8	19.6	68.1				
	3 (3)	60	5.5	13.8	81.9				
	4 (4)	30	2.7	6.8	88.7				
	5 (5) Significant barrier	49	4.5	11.3	100.0				
	Total	435	40.0	100.0					
Missing	6 Don't know	239	22.0						
	System	414	38.1						
	Total	653	60.0						
Total		1088	100.0						

D2b_12 To what extent is the following item a barrier to participation in RCC programs: Something else?								
		Frequency	Percent	Valid Percent	Cumulative Percent			
Valid	1 (1) Not at all a barrier	36	3.3	38.3	38.3			
	2 (2)	3	0.3	3.1	41.4			
	3 (3)	5	0.4	5.0	46.4			
	4 (4)	9	0.8	9.5	56.0			
	5 (5) Significant barrier	41	3.8	44.0	100.0			
	Total	93	8.5	100.0				
Missing	6 Don't know	79	7.3					
	System	916	84.2					
	Total	995	91.5					
Total	·	1088	100.0					

E1 Do existing recreational and cultural facilities in Reston meet current demand?								
		Frequency	Percent	Valid Percent	Cumulative Percent			
Valid	1 Definitely	143	13.2	17.8	17.8			
	2 Probably	461	42.3	57.1	74.9			
	3 Probably not	163	15.0	20.2	95.1			
	4 Definitely not	39	3.6	4.9	100.0			
	Total	807	74.2	100.0				
Missing	5 Don't know	186	17.1					
	System	95	8.7					
	Total	281	25.8					
Total		1088	100.0					

E2 Have y	you experienced any difficulty tr faci	ying to sigi lities?	n up for R	CC programs/	use RCC
		Frequency	Percent	Valid Percent	Cumulative Percent
Valid	1 No, I haven't had difficulty signing up for programs	323	29.7	56.5	56.5
	2 Yes, I have had difficulty when I tried to sign up	225	20.7	39.3	95.9
	3 I didn't even try to sign up because of expected demand	24	2.2	4.1	100.0
	Total	572	52.6	100.0	
Missing	4 Not applicable- I haven't wanted to sign up for programs	284	26.1		
	5 Not sure	129	11.9		
	System	103	9.4		
	Total	516	47.4		
Total	1	1088	100.0		

I

Г

E3 How important is it to you that RCC continues to update existing facilities and carry out renovations?								
		Frequency	Percent	Valid Percent	Cumulative Percent			
Valid	1 Very important	270	24.8	31.6	31.6			
	2 Important	300	27.6	35.1	66.7			
	3 Somewhat Important	145	13.3	17.0	83.6			
	4 Slightly important	76	7.0	8.9	92.5			
	5 Not at all important	64	5.9	7.5	100.0			
	Total	854	78.5	100.0				
Missing	6 Not sure	116	10.7					
	System	117	10.8					
	Total	234	21.5					
Total	I	1088	100.0					

	E4 Frequencie	S		
		Re	esponses	
		Ν	Percent	Percent of Cases
E4 Which types of art content do you or other	E4_1 Independent films	525	12.1%	56.3%
members of your	E4_2 Art films	302	7.0%	32.4%
household like? ^a	E4_3 Documentaries	568	13.1%	60.9%
	E4_4 Traditional forms of music, dance, and theatre from America and Europe	613	14.2%	65.7%
	E4_5 Contemporary music, dance and theatre	465	10.8%	49.9%
	E4_6 Culturally or ethnically- specific music, dance, and theatre	348	8.0%	37.3%
	E4_7 Visual arts exhibits	451	10.4%	48.3%
	E4_8 Lectures or author events	436	10.1%	46.7%
	E4_9 Poetry readings	98	2.3%	10.5%
	E4_10 Standup comedy/improv	458	10.6%	49.1%
	E4_11 Other miscellaneous	16	0.4%	1.7%
	E4_12 Children/family-friendly events	5	0.1%	0.5%
	E4_15 Local artists/theater/performance	7	0.2%	0.8%
	E4_16 Music, dance, or theater, genre non-specific	13	0.3%	1.4%
Total	1	4312	100.0%	462.4%

		Frequency	Percent	Valid Percent	Cumulative Percent
Valid	1 Very interested	282	25.9	29.1	29.1
	2 Interested	195	17.9	20.2	49.2
	3 Somewhat interested	178	16.4	18.4	67.7
	4 Slightly interested	119	11.0	12.3	80.0
	5 Not at all interested	103	9.5	10.7	90.0
	6 I think RCC's existing facilities (CenterStage and RCC Community Room) are sufficient	91	8.3	9.4	100.
	Total	968	89.0	100.0	
Missing	System	120	11.0		
Total		1088	100.0		

E5 How interested would you be in Reston having a larger venue in which to see music, dance, film screenings, or other types of performances that require a big stage to host?

E6 If an arts venue is built by a developer, do you support RCC operating the venue on behalf of the community?								
		Frequency	Percent	Valid Percent	Cumulative Percent			
Valid	1 Very supportive	317	29.1	36.4	36.4			
	2 Supportive	271	24.9	31.2	67.6			
	3 Somewhat supportive	124	11.4	14.3	81.9			
	4 Slightly supportive	56	5.1	6.4	88.4			
	5 Not at all supportive	101	9.3	11.6	100.0			
	Total	869	79.9	100.0				
Missing	6 Not sure	107	9.9					
	System	111	10.2					
	Total	219	20.1					
Total	I	1088	100.0					

Г

E7 Do you	support RCC financing the bu	ilding of a new arts	s venue by	/ means of a bo	ond issue?
		Frequency	Percent	Valid Percent	Cumulative Percent
Valid	1 Very supportive	122	11.2	14.3	14.3
	2 Supportive	204	18.7	23.9	38.2
	3 Somewhat supportive	149	13.7	17.5	55.7
	4 Slightly supportive	101	9.3	11.9	67.6
	5 Not at all supportive	276	25.4	32.4	100.0
	Total	851	78.3	100.0	
Missing	6 Not sure	127	11.7		
	System	110	10.1		
	Total	237	21.7		
Total		1088	100.0		

E8 Is your residence located within Small Tax District 5?								
		Frequency	Percent	Valid Percent	Cumulative Percent			
Valid	1 Yes	417	38.3	42.1	42.1			
	2 No	51	4.7	5.2	47.3			
	3 Not sure	522	48.0	52.7	100.0			
	Total	991	91.0	100.0				
Missing	System	97	9.0					
Total	I	1088	100.0					

E9 Before today, were you aware that RCC is supported through this property tax?								
		Frequency	Percent	Valid Percent	Cumulative Percent			
Valid	1 Yes	456	41.9	46.1	46.1			
	2 No	532	48.9	53.9	100.0			
	Total	987	90.7	100.0				
Missing	System	101	9.3					
Total		1088	100.0					

	statements comes closest to y	our view?	RCC sho	uld	
		Frequency	Percent	Valid Percent	Cumulative Percent
Valid	1 Increase the number/types of programs	246	22.6	31.8	31.8
	2 Increase accessibility to programming by lowering prices/fees	264	24.2	34.1	65.9
	3 Add features to programs and facilities	177	16.3	22.9	88.8
	4 Other miscellaneous	30	2.7	3.9	92.6
	6 Combination of choices 1 through 3	6	0.6	0.8	93.4
	7 Lower property taxes, get rid of special district tax, return funds to taxpayers	33	3.1	4.3	97.7
	8 Maintenance of current facilities	8	0.8	1.1	98.8
	9 Build new/additional facility	9	0.8	1.2	100.0
	Total	773	71.1	100.0	
Missing	-99	1	0.1		
	5 Not sure	210	19.3		
	System	103	9.5		
	Total	314	28.9		
Total		1088	100.0		

E10 If more tax money was available to RCC due to new revenue, which of the following

Г

		u support an income-based fee waiver program to help people with limited means participate in RCC programming?							
		Frequency	Percent	Valid Percent	Cumulative Percent				
Valid	1 Very supportive	504	46.3	54.7	54.7				
	2 Supportive	216	19.8	23.4	78.1				
	3 Somewhat supportive	101	9.3	11.0	89.1				
	4 Slightly supportive	61	5.6	6.6	95.7				
	5 Not at all supportive	40	3.7	4.3	100.0				
	Total	922	84.7	100.0					
Missing	6 Depends (please specify):	17	1.6						
	7 Don't know	50	4.6						
	System	99	9.1						
	Total	166	15.3						
Total		1088	100.0						

٦

	F1 Frequencies	i		
		Responses		
	_	Ν	Percent	Percent of Cases
F1 What types of media do you use on a regular basis?ª	F1_1 Facebook	483	13.4%	49.1%
	F1_2 Twitter	140	3.9%	14.2%
	F1_3 Instagram	244	6.8%	24.8%
	F1_4 List serv or Opt-in e- boards/groups	196	5.4%	19.9%
	F1_5 Broadcast television	535	14.8%	54.4%
	F1_6 Streaming television	344	9.5%	35.0%
	F1_7 Print journalism	483	13.4%	49.1%
	F1_8 Online journalism	603	16.7%	61.3%
	F1_9 Radiolocal or satellite	518	14.3%	52.7%
	F1_10 Other miscellaneous	8	0.2%	0.8%
	F1_11 Non-media activity/source	12	0.3%	1.2%
	F1_12 Local publications	5	0.1%	0.5%
	F1_13 Email	11	0.3%	1.1%
	F1_14 Internet searches/other websites	15	0.4%	1.6%
	F1_15 Podcasts	14	0.4%	1.4%
Total		3611	100.0%	367.0%

	F2 Frequencies						
		Re	esponses	Percent of			
		Ν	Percent	Cases			
F2 Which of the following	F2_1 NBC 4	439	23.8%	45.2%			
local broadcast TV stations do you regularly watch? ^a	F2_2 FOX 5	195	10.5%	20.0%			
	F2_3 ABC 7	290	15.7%	29.8%			
	F2_4 CBS 9	303	16.4%	31.2%			
	F2_5 My 20	22	1.2%	2.3%			
	F2_7 I rarely/never watch broadcast TV	385	20.9%	39.6%			
	F2_8 PBS/WETA/WAMU	95	5.1%	9.8%			
	F2_9 Cable	117	6.3%	12.0%			
	F2_10 Other broadcast station	1	0.0%	0.1%			
Total		1847	100.0%	190.1%			

	F3 Frequencies			
		Resp	Responses	
		N Percent		Cases
F3 Which local news outlets and magazines	F3_1 Around Reston	260	10.4%	26.5%
do you regularly read? ^a	F3_2 Fairfax County Times	207	8.2%	21.1%
	F3_3 Next Door	217	8.6%	22.1%
	F3_4 Reston Connection	261	10.4%	26.5%
	F3_5 Reston Now	275	11.0%	28.0%
	F3_6 Reston Patch	272	10.8%	27.7%
	F3_7 Reston Magazine	334	13.3%	34.0%
	F3_8 Viva Reston	17	0.7%	1.7%
	F3_9 Washington Post/WP Weekender	457	18.2%	46.6%
	f3_10 Other local news outlet	31	1.2%	3.1%
	F3_11 I rarely/never read local news outlets/magazines	176	7.0%	17.9%
	f3_12 Non-local news outlet	3	0.1%	0.3%
	f3_13 Non-print/online media outlet	1	0.0%	0.1%
Total		2511	100.0%	255.5%

	F4 Frequencies			
		Respon	ses	Percent
		N	Percent	of Cases
F4 Which local radio stations do you typically listen to? ^a	F4_1 88.1 (WYPF/WYPR)	22	1.1%	2.3%
	F4_2 88.5 (WAMU)	322	16.7%	33.6%
	F4_3 90.9 (WETA)	251	13.0%	26.2%
	F4_4 94.7 (WIAD)	69	3.6%	7.3%
	F4_5 95.5 (WPGC)	39	2.0%	4.1%
	F4_6 98.7 (WMZQ)	94	4.9%	9.8%
	F4_7 99.5 (iHeartRadio/WIHT)	142	7.4%	14.8%
	F4_8 100.3 (WBIG)	112	5.8%	11.7%
	F4_9 103.5 (WTOP)	341	17.7%	35.6%
	F4_10 105.9 (WMAL)	84	4.3%	8.8%
	F4_11 106.7 (WJFK)	85	4.4%	8.9%
	f4_12 Radio station not listed	77	4.0%	8.1%
	F4_13 I rarely/never listen to local radio	188	9.8%	19.7%
	f4_14 101.1 (WWDC)	32	1.7%	3.3%
	f4_15 SiriuxXM stations	21	1.1%	2.2%
	f4_16 97.1 (WASH)	22	1.1%	2.3%
	f4_17 89.3 (WPFW)	6	0.3%	0.6%
	f4_18 91.9 (WGTS)	22	1.1%	2.3%
Total	1	1928	100.0%	201.6%

	F5 Frequencies			
		Respon	ses	Percent
		Ν	Percent	of Cases
F5 How do you find out	F5_1 Local newspapers	144	6.4%	14.6%
about RCC programs and activities? ^a	F5_2 Local TV news stations	25	1.1%	2.6%
	F5_3 Local radio	30	1.3%	3.0%
	F5_4 Local online news outlets	72	3.2%	7.3%
	F5_5 RCC seasonal program guide	740	32.6%	75.0%
	F5_6 CenterStage Professional Touring Artist Series mailer	243	10.7%	24.6%
	F5_7 Program flyers	195	8.6%	19.8%
	F5_8 RCC website	174	7.7%	17.7%
	F5_9 RCC e-Newsletter (Spotlight, Insights, Play)	66	2.9%	6.7%
	F5_10 Social media	104	4.6%	10.5%
	F5_11 Email	132	5.8%	13.4%
	F5_12 Friends and family	195	8.6%	19.7%
	F5_13 RCC staff and instructors	38	1.7%	3.9%
	f5_14 Other miscellaneous	14	0.6%	1.4%
	F5_15 I'm not very familiar with RCC programs and activities	99	4.4%	10.0%
Total	•	2272	100.0%	230.2%

	F6 Frequencies			
		Respo	onses	Percent
		Ν	Percent	of Cases
F6 Outside of RCC programs,	F6_1 Local newspapers	324	12.8%	33.0%
how do you find out about leisure-time activities generally?ª	F6_2 Local TV news stations	147	5.8%	15.0%
generally	F6_3 Local radio	141	5.6%	14.4%
	F6_4 Local online news outlets	148	5.9%	15.1%
	F6_5 Social media	322	12.7%	32.8%
	F6_6 Internet search	499	19.7%	50.9%
	F6_7 Email	210	8.3%	21.4%
	F6_8 Friends and family	504	19.9%	51.4%
	F6_9 ListServe or Opt-in electronic boards/groups like 'Next Door'	66	2.6%	6.8%
	f6_10 Other miscellaneous	14	0.6%	1.4%
	F6_11 I have trouble finding information about leisure-time activity options	72	2.9%	7.4%
	F6_12 I don't seek out leisure-time activities	67	2.7%	6.9%
	f6_13 "Brochures, flyers, printed mailers"	18	0.7%	1.8%
Total		2533	100.0%	258.2%

F7 RCC distributes monthly electronic newsletter updates about programming offered; three are currently distributed: Spotlight (arts programming), Insight (general leisure-time offerings) and PLAY (family/youth programs). Would you like to receive any of these newsletters or general information about RCC?

		Frequency	Percent	Valid Percent	Cumulative Percent
Valid	1 Yes	537	49.4	57.3	57.3
	2 No	322	29.6	34.3	91.6
	3 I already receive RCC electronic newsletter(s)/program information	79	7.2	8.4	100.0
	Total	938	86.2	100.0	
Missing	System	150	13.8		
Total	1	1088	100.0		

	F7a Frequencies							
	Percent of							
		Ν	Percent	Cases				
F7a Which information would you like to receive ^a	F7a_1 Spotlight (arts programming)	359	27.8%	66.9%				
	F7a_2 Insight (general leisure- time offerings)	410	31.7%	76.3%				
	F7a_3 PLAY (family/youth programs)	170	13.1%	31.6%				
	F7a_4 General RCC information and updates	353	27.3%	65.6%				
Total		1292	100.0%	240.5%				

	F7b How often would you like to receive RCC program information							
		Frequency	Percent	Valid Percent	Cumulative Percent			
Valid	1 Weekly	122	11.3	22.4	22.4			
	2 Monthly	328	30.1	60.1	82.6			
	3 Quarterly	84	7.7	15.4	97.9			
	4 Once a year	1	0.1	0.2	98.1			
	5 Depends (please specify):	10	1.0	1.9	100.0			
	Total	545	50.1	100.0				
Missing	6 Not sure	4	0.4					
	System	538	49.5					
	Total	542	49.9					
Total		1088	100.0					

Age_group Age								
		Frequency	Percent	Valid Percent	Cumulative Percent			
Valid	1 18-29	73	6.7	7.5	7.5			
	2 30-39	163	15.0	16.8	24.2			
	3 40-49	124	11.4	12.7	36.9			
	4 50-64	279	25.7	28.6	65.6			
	5 65 and above	336	30.9	34.4	100.0			
	Total	975	89.6	100.0				
Missing	System	113	10.4					
Total		1088	100.0					

	num_kids_numeric Number of children in the household							
		Frequency	Percent	Valid Percent	Cumulative Percent			
Valid	.00 No kids	740	68.0	78.8	78.8			
	1.00	96	8.9	10.3	89.1			
	2.00	77	7.0	8.2	97.3			
	3.00	23	2.1	2.4	99.7			
	4.00	1	0.1	0.1	99.8			
	6.00 6 or more kids	2	0.2	0.2	100.0			
	Total	939	86.3	100.0				
Missing	-99.00	149	13.7					
Total	1	1088	100.0					

G2a Frequencies							
		Respo	Responses				
		Ν	Percent	Percent of Cases			
G2a Current age ranges for all children	G2a_1 2 years old and younger	56	17.8%	25.3%			
living at home ^a	G2a_2 3-4 years old	45	14.4%	20.5%			
	G2a_3 5-10 years old	82	26.0%	37.1%			
	G2a_4 11-14 years old	72	22.7%	32.3%			
	G2a_5 15-17 years old	60	19.1%	27.2%			
Total		316	100.0%	142.4%			

G3r Length of residence in Reston							
		Frequency	Percent	Valid Percent	Cumulative Percent		
Valid	1 Less than 5 years	358	32.9	33.7	33.7		
	2 5 to 9 years	163	15.0	15.4	49.1		
	3 10 to 24 years	251	23.0	23.6	72.7		
	4 25 years or more	290	26.6	27.3	100.0		
	Total	1061	97.6	100.0			
Missing	System	27	2.4				
Total	1	1088	100.0				

G4 Do you own your home or rent it?							
		Frequency	Percent	Valid Percent	Cumulative Percent		
Valid	1 Own	676	62.1	63.9	63.9		
	2 Rent	376	34.5	35.5	99.4		
	3 Other (please specify):	6	0.6	0.6	100.0		
	Total	1057	97.2	100.0			
Missing	System	30	2.8				
Total	1	1088	100.0				

	G5 What is your marital status?							
		Frequency	Percent	Valid Percent	Cumulative Percent			
Valid	1 Married	598	54.9	57.5	57.5			
	2 Living as married	50	4.6	4.8	62.2			
	3 Divorced	136	12.5	13.1	75.3			
	4 Widowed	83	7.6	7.9	83.3			
	6 Separated	13	1.2	1.3	84.6			
	7 Single, never been married	160	14.7	15.4	100.0			
	Total	1040	95.6	100.0				
Missing	System	48	4.4					
Total		1088	100.0					

	G6 How do you describe yourself?							
		Frequency	Percent	Valid Percent	Cumulative Percent			
Valid	1 Male	397	36.5	38.6	38.6			
	2 Female	630	57.9	61.3	99.0			
	3 Prefer to provide my own description:	1	0.1	0.1	100.0			
	Total	1029	94.5	100.0				
	4 Prefer not to say	18	1.7					
	System	41	3.8					
	Total	60	5.5					
Total	I	1088	100.0					

G7 What is the highest level of education you completed?							
		Frequency	Percent	Valid Percent	Cumulative Percent		
Valid	1 Some school, but did not finish high school	5	0.5	0.5	0.5		
	2 High school graduate or G.E.D.	37	3.4	3.6	4.1		
	3 Some college, but no degree	67	6.2	6.5	10.6		
	4 2-year college degree	43	3.9	4.1	14.7		
	5 4-year college degree	302	27.8	29.0	43.7		
	6 Some graduate work	104	9.6	10.0	53.7		
	7 Masters or professional degree	362	33.3	34.8	88.5		
	8 Advanced graduate work or PhD	120	11.0	11.5	100.0		
	Total	1040	95.6	100.0			
Missing	9 Prefer not to say	16	1.5				
	System	31	2.9				
	Total	48	4.4				
Total	1	1088	100.0				

				Valid	Cumulative
		Frequency	Percent	Percent	Percent
Valid	1 Working full-time	562	51.6	53.8	53.8
	2 Working part-time	59	5.4	5.6	59.5
	3 Working self-employed	39	3.6	3.7	63.2
	4 Unemployed	22	2.0	2.1	65.3
	5 Homemaker or stay-at-home parent	42	3.9	4.1	69.3
	6 Retired	291	26.7	27.9	97.2
	7 Student	12	1.1	1.2	98.4
	8 Disabled	13	1.2	1.3	99.7
	9 Other (please describe):	4	0.3	0.3	100.0
	Total	1043	95.9	100.0	
Missing	System	45	4.1		
Total	I	1088	100.0		

G8a Is your job located in Reston?								
		Frequency	Percent	Valid Percent	Cumulative Percent			
Valid	1 Yes	182	16.7	27.9	27.9			
	2 No, my job is somewhere else	410	37.6	62.8	90.7			
	3 I telecommute/work remotely	38	3.5	5.9	96.6			
	4 Other (please specify):	22	2.0	3.4	100.0			
	Total	652	59.9	100.0				
Missing	System	436	40.1					
Total	I	1088	100.0					

G9 Do you or anyone in your household own commercial or rental property in Reston?							
		Frequency	Percent	Valid Percent	Cumulative Percent		
Valid	1 Yes	41	3.8	3.9	3.9		
	2 No	1013	93.1	96.1	100.0		
	Total	1054	96.9	100.0			
Missing	System	34	3.1				
Total		1088	100.0				

G10 Do you or anyone in your household own or operate a business located in Reston?							
		Frequency	Percent	Valid Percent	Cumulative Percent		
Valid	1 Yes	66	6.1	6.3	6.3		
	2 No	982	90.3	93.7	100.0		
	Total	1048	96.4	100.0			
Missing	System	40	3.6				
Total		1088	100.0				

G10a Are you aware that your employees may use RCC facilities at resident rates even if they are not Reston residents?							
		Frequency	Percent	Valid Percent	Cumulative Percent		
Valid	1 Yes	21	1.9	34.5	34.5		
	2 No	39	3.6	65.5	100.0		
	Total	60	5.5	100.0			
Missing	System	1028	94.5				
Total	ł	1088	100.0				

	G11 Is English the language primarily spoken in your household?							
		Frequency	Percent	Valid Percent	Cumulative Percent			
Valid	1 Yes	965	88.7	91.6	91.6			
	2 No	88	8.1	8.4	100.0			
	Total	1053	96.8	100.0				
Missing	System	35	3.2					
Total		1088	100.0					

	language What language is		en in you	nousenoiu :	
		Frequency	Percent	Valid Percent	Cumulative Percent
Valid		16	18.7	18.7	18.7
	Afrikaans	1	0.8	0.8	19.
	Arabic	2	1.9	1.9	21.
	Chinese	17	19.2	19.2	40.
	Chinese and English	0	0.3	0.3	40.
	Danish	3	3.4	3.4	44.
	Farsi	1	0.9	0.9	45.
	Finnish	1	0.8	0.8	45.
	French	0	0.5	0.5	46.
	French and Armenian	1	1.6	1.6	47.
	German	1	0.8	0.8	48.
	Hebrew	1	0.9	0.9	49.
	Hindi	3	3.5	3.5	53.
	Korean	0	0.3	0.3	53.
	Krio	8	9.5	9.5	62.
	Malayalam	3	3.4	3.4	66
	Marathi	3	3.8	3.8	70.
	Polish	1	0.8	0.8	70.
	Romanian	1	1.6	1.6	72.
	Russian	1	1.6	1.6	73.
	Russian/Spanish	1	1.1	1.1	75.
	Russian/Ukranian	2	2.3	2.3	77.
	Spanish	13	14.6	14.6	91.
	Urdu	6	7.0	7.0	98.
	Vietnamese	1	1.1	1.1	100.
	Total	88	100.0	100.0	

	G12 Do you consider yourself to be of Hispanic or Latinx origin?								
		Frequency	Percent	Valid Percent	Cumulative Percent				
Valid	1 Yes	55	5.0	5.4	5.4				
	2 No	954	87.7	94.6	100.0				
	Total	1009	92.7	100.0					
Missing	3 Don't know	6	0.5						
	4 Prefer not to say	31	2.9						
	System	42	3.9						
	Total	79	7.3						
Total		1088	100.0						

	G13 Frequenci	es		
	-	Respo	nses	Percent of
		Ν	Percent	Cases
G13 With which of	G13_1 White	783	74.6%	75.8%
the following racial or ethnic categories do you identify ^a	G13_2 Black or African American	73	7.0%	7.1%
	G13_3 Southeast Asian or Pacific Islander	42	4.0%	4.1%
	G13_4 South Asian	49	4.6%	4.7%
	G13_5 Middle Eastern/Arabic	10	1.0%	1.0%
	G13_6 American Indian or Alaska Native	4	0.4%	0.4%
	G13_7 Not listed	24	2.2%	2.3%
	G13_8 Prefer not to say	65	6.2%	6.3%
Total		1050	100.0%	101.6%

G14 Wha	at is your annual household i d	ncome? That v eductions.	vould be l	pefore taxes a	nd other
		Frequency	Percent	Valid Percent	Cumulative Percent
Valid	1 Less than \$15,000	33	3.0	4.1	4.1
	2 \$15,000 to \$34,999	36	3.3	4.4	8.5
	3 \$35,000 to \$49,999	26	2.4	3.2	11.7
	4 \$50,000 to \$74,999	104	9.6	12.8	24.5
	5 \$75,000 to \$99,999	118	10.9	14.6	39.1
	6 \$100,000 to \$149,999	177	16.2	21.8	61.0
	7 \$150,000 and higher	316	29.0	39.0	100.0
	Total	809	74.3	100.0	
Missing	8 Don't know	6	0.6		
	9 Prefer not to say	217	20.0		
	System	56	5.1		
	Total	279	25.7		
Total		1088	100.0		

Appendix B:

Weighted Probability and Nonprobability Cross-tabulations

Cross-tabulation tables count survey cases in categories defined by two variables simultaneously. These cross-tabulation tables allow the reader to compare the responses of different groups. This appendix compares all survey questions by the sample type: either probability or non-probability.

In these tables, the percentages reflect percent within each sample type that selected the corresponding answer. For example, 98% of respondents from the non-probability sample have heard of RCC, compared to 94% of respondents from the probability sample.

The probability data presented in these tables have been weighted with base weights and post-stratification weights. The non-probability data are unweighted.

A1 Is there	e more tha	n one person age 18 or	older living in	this househo	old?
			Sample Type		
			Nonprobability	Probability	Total
A1 Is there more	1 Yes	Count	614	704	1318
than one person age 18 or older		% within Sample Type	75.3%	72.7%	73.9%
living in this household?	2 No	Count	201	264	465
		% within Sample Type	24.7%	27.3%	26.1%
Total		Count	815	968	1783
		% within Sample Type	100.0%	100.0%	100.0%

nui	m_adults Number of adu	ults 18 or older		
		Sample Type		
		Nonprobability	Probability	Total
2	Count	505	572	1077
	% within Sample Type	83.1%	84.1%	83.6%
3	Count	73	75	148
%	% within Sample Type	12.0%	11.0%	11.5%
4	Count	24	25	49
	% within Sample Type	3.9%	3.7%	3.8%
5	Count	5	6	11
	% within Sample Type	0.8%	0.9%	0.9%
6	Count	1	2	3
	% within Sample Type	0.2%	0.3%	0.2%
	Count	608	680	1288
	% within Sample Type	100.0%	100.0%	100.0%
	3 4 5	% within Sample Type 3 Count % within Sample Type 4 Count % within Sample Type 5 Count % within Sample Type 6 Count % within Sample Type Count % within Sample Type 6 Count % within Sample Type Count % within Sample Type	2CountNonprobability2Count505% within Sample Type83.1%3Count73% within Sample Type12.0%4Count24% within Sample Type3.9%5Count5% within Sample Type0.8%6Count1% within Sample Type0.2%Count1	Nonprobability Probability 2 Count 505 572 % within Sample Type 83.1% 84.1% 3 Count 73 75 % within Sample Type 12.0% 11.0% 4 Count 24 25 % within Sample Type 3.9% 3.7% 5 Count 5 6 % within Sample Type 0.8% 0.9% 6 Count 1 2 % within Sample Type 0.8% 0.9% 6 Count 1 2 % within Sample Type 0.2% 0.3% 6 Count 1 2 % within Sample Type 0.2% 0.3%

ZIP Zip Code									
			Sample Type						
			Nonprobability	Probability	Total				
ZIP Zip Code	1.00 20190	Count	213	385	598				
		% within Sample Type	26.1%	36.1%	31.8%				
	2.00 20191	Count	417	456	873				
		% within Sample Type	51.1%	42.8%	46.4%				
	3.00 20194	Count	105	212	317				
		% within Sample Type	12.9%	19.9%	16.8%				
	4.00 Other	Count	81	13	94				
	zip code	% within Sample Type	9.9%	1.2%	5.0%				
Total	1	Count	816	1066	1882				
		% within Sample Type	100.0%	100.0%	100.0%				

B1 Have you ever heard of Reston Community Center?									
			Sample Type						
			Nonprobability	Probability	Total				
B1 Have you ever heard of Reston	1 Yes	Count	799	1010	1809				
Community		% within Sample Type	97.8%	94.0%	95.7%				
Center?	2 No	Count	18	64	82				
		% within Sample Type	2.2%	6.0%	4.3%				
Total	Total		817	1074	1891				
		% within Sample Type	100.0%	100.0%	100.0%				

B2 How familiar are you with the programs of Reston Community Center?								
			Sample Type					
			Nonprobability	Probability	Total			
B2 How familiar are you with the	1 Very familiar	Count	385	250	635			
programs of	Tarrillar	% within Sample Type	48.8%	25.4%	35.8%			
Reston Community	2 Somewhat familiar with the programs	Count	373	573	946			
Center?		% within Sample Type	47.3%	58.1%	53.3%			
	3 Not at all familiar with the programs	Count	31	163	194			
		% within Sample Type	3.9%	16.5%	10.9%			
Total		Count	789	986	1775			
		% within Sample Type	100.0%	100.0%	100.0%			

B3 How important would you say that RCC is to the overall quality of life in Reston?								
			Sample Type					
			Nonprobability	Probability	Total			
B3 How important	1 Very	Count	486	431	917			
would you say that RCC is to the	important	% within Sample Type	62.4%	46.4%	53.7%			
overall quality of life in Reston?	2 Somewhat important	Count	243	371	614			
		% within Sample Type	31.2%	40.0%	36.0%			
	3 Not very important	Count	33	89	122			
		% within Sample Type	4.2%	9.6%	7.1%			
	4 Not at all	Count	17	37	54			
	important	% within Sample Type	2.2%	4.0%	3.2%			
Total	1	Count	779	928	1707			
		% within Sample Type	100.0%	100.0%	100.0%			

B4 In your opinion, does RCC make Reston a more attractive place to live?								
			Sample	Туре				
			Nonprobability	Probability	Total			
B4 In your opinion, does	1 Yes	Count	666	782	1448			
RCC make		% within Sample Type	89.3%	89.8%	89.5%			
Reston a more attractive place to	2 No	Count	80	89	169			
live?		% within Sample Type	10.7%	10.2%	10.5%			
Total		Count	746	871	1617			
		% within Sample Type	100.0%	100.0%	100.0%			

B5 In your opinion, does RCC make Reston a more attractive place for a business to locate?								
			Sample	Туре				
			Nonprobability	Probability	Total			
B5 In your opinion, does	1 Yes	Count	337	395	732			
RCC make		% within Sample Type	76.9%	76.1%	76.5%			
Reston a more attractive place	2 No	Count	101	124	225			
for a business to locate?		% within Sample Type	23.1%	23.9%	23.5%			
Total		Count	438	519	957			
		% within Sample Type	100.0%	100.0%	100.0%			

C1 In the past 12 months, have you and/or a household member attended a performance, class, workshop, or event at RCC or RCC-sponsored event?									
			Sample	Туре					
			Nonprobability	Probability	Total				
C1 In the past 12 months, have you	1 Yes	Count	636	527	1162				
and/or a household member attended a		% within Sample Type	81.2%	54.1%	66.1%				
performance, class,	2 No	Count	147	448	595				
workshop, or event at RCC or RCC- sponsored event?		% within Sample Type	18.8%	45.9%	33.9%				
Total		Count	782	975	1757				
		% within Sample Type	100.0%	100.0%	100.0%				

Age of I	Age of household members that have attended RCC in past 12 months							
			Sample	Туре				
			Nonprobability	Probability	Total			
c1a Age of household	C1a_1 Age: Less than 5	Count	54	37	91			
members that	Less than 5	% within sample	8.6%	7.0%				
have attended RCC in past 12	C1a_2 Age:	Count	115	60	175			
months ^a	5-11	% within sample	18.2%	11.4%				
	C1a_3 Age:	Count	61	53	114			
	12-18	% within sample	9.7%	9.9%				
	C1a_4 Age: 19-29	Count	36	51	87			
		% within sample	5.7%	9.5%				
	C1a_5 Age: 30-39	Count	79	84	163			
		% within sample	12.5%	15.7%				
	C1a_6 Age:	Count	108	72	180			
	40-49	% within sample	17.1%	13.5%				
	C1a_7 Age:	Count	196	174	370			
	50-65	% within sample	31.1%	32.7%				
	C1a_8 Age:	Count	282	220	502			
	Over 65	% within sample	44.7%	41.4%				
Total		Count	631	532	1163			

C1b These days, about how often do you or other members of your household participate in RCC programs or services?									
			Sample	Туре					
			Nonprobability	Probability	Total				
C1b These days, about how often	1 Multiple	Count	71	50	121				
do you or other	times a week	% within Sample Type	11.3%	9.7%	10.6%				
members of your	2 About once a week	Count	107	48	155				
household participate in RCC		% within Sample Type	17.0%	9.3%	13.5%				
programs or services?	3 A few times	Count	119	87	206				
	a month	% within Sample Type	18.9%	16.8%	18.0%				
	4 Only occasionally	Count	331	333	664				
	occasionally	% within Sample Type	52.7%	64.3%	57.9%				
Total		Count	628	518	1146				
		% within Sample Type	100.0%	100.0%	100.0%				

	Reason for not	t attending RCC	in past 12 month	S	
			Sample -	Гуре	
			0 Nonprobability	1 Probability	Total
c1c Reason for	C1c_1 Too busy	Count	41	223	264
not attending RCC in past 12		% within sample	27.9%	46.5%	
months ^a	C1c_2 Too expensive	Count	12	35	47
		% within sample	8.2%	7.2%	
	C1c_3 Offered at	Count	34	84	118
	inconvenient time	% within sample	23.1%	17.5%	
	C1c_4 Offered at	Count	8	19	27
	inconvenient location	% within sample	5.4%	3.9%	
	C1c_5 Lack of	Count	3	14	17
	transportation	% within sample	2.0%	2.9%	
	C1c_6 Participated when kids were younger C1c_7 I don't know about current programs/activities C1c_8 Only recently	Count	19	55	74
		% within sample	12.9%	11.5%	
		Count	32	140	172
		% within sample	21.8%	29.1%	
		Count	9	51	60
	moved to Reston	% within sample	6.1%	10.6%	
	C1c_9 Not interested	Count	53	106	159
	in current	% within sample	36.1%	22.0%	
	programs/activities C1c_10 Not interested	Count	4	28	32
	in leisure/recreations	% within sample	2.7%	5.8%	52
	programs/activities C1c_11 Other	Count	5	19	24
	miscellaneous	% within sample	3.4%		24
		•		4.0%	
	C1c_12 Personal health constraint or	Count	0	11	11
	providing care for family member	% within sample	0.0%	2.3%	
	C1c_13 Tried to	Count	3	7	10
	attend, but difficulty signing up/class was cancelled	% within sample	2.0%	1.4%	
Total		Count	147	480	627

C1d Have you or any member of your family ever attended a class, workshop, or event at RCC or an RCC-sponsored event?								
			Sample Type					
			Nonprobability	Probability	Total			
C1d Have you or any member of	1 Yes	Count	101	220	321			
your family ever attended a class,		% within Sample Type	72.7%	51.6%	56.8%			
workshop, or event at RCC or	2 No	Count	38	206	244			
an RCC- sponsored event?		% within Sample Type	27.3%	48.4%	43.2%			
Total		Count	139	426	565			
		% within Sample Type	100.0%	100.0%	100.0%			

C2_1 Program type: Rental of space for Reston individuals/organizations									
			Sample Type						
			Nonprobability	Probability	Total				
C2_1 Program type: Rental of space for	1 Have participated/Currently	Count	246	173	419				
Reston individuals/organizations	participate	% within Sample Type	40.9%	21.7%	30.0%				
_	2 May be interested in participating	Count	178	281	459				
		% within Sample Type	29.6%	35.3%	32.8%				
	3 Not ever interested	Count	177	343	520				
		% within Sample Type	29.5%	43.0%	37.2%				
Total		Count	601	797	1398				
		% within Sample Type	100.0%	100.0%	100.0%				

C2_2 Program type: Drop-in swim						
			Sample Type			
			Nonprobability	Probability	Total	
C2_2 Program type: Drop-in	1 Have participated/Currently	Count	224	201	425	
swim	participate	% within Sample Type	34.7%	22.9%	27.9%	
	2 May be interested	Count	225	394	619	
	in participating	% within Sample Type	34.8%	394 45.0% 281	40.7%	
	3 Not ever interested	Count	197	281	478	
		% within Sample Type	30.5%	% 32.1%	31.4%	
Total		Count	646	876	1522	
		% within Sample Type	100.0%	100.0%	100.0%	

	C2_3 Program type: Learn-to-swim lessons							
			Sample Type					
			Nonprobability	Probability	Total			
C2_3 Program type: Learn-to-	1 Have participated/Currently	Count	159	138	297			
swim lessons	participate	% within Sample Type	25.3%	16.1%	20.0%			
	2 May be interested	Count	117	222	339			
	in participating	% within Sample Type	18.6%		22.8%			
	3 Not ever interested	Count	352	497	849			
		% within Sample Type	56.1%	58.0%	57.2%			
Total		Count	628	857	1485			
		% within Sample Type	100.0%	100.0%	100.0%			

C2_4 Program type: Water-based fitness offerings								
			Sample Type					
		-	Nonprobability	Probability	Total			
C2_4 Program type: Water-	1 Have participated/Currently	Count	111	84	195			
based fitness offerings	participate	% within Sample Type	17.7%	9.9%	13.2%			
	2 May be interested in participating	Count	307	448	755			
		% within Sample Type	49.0%	52.6%	51.1%			
	3 Not ever interested	Count	208	319	527			
		% within Sample Type	33.2%	37.5%	35.7%			
Total		Count	626	851	1477			
		% within Sample Type	100.0%	100.0%	100.0%			

	C2_5 Program type: Arts education							
			Sample Type					
			Nonprobability	Probability	Total			
C2_5 Program type: Arts	1 Have participated/Currently	Count	186	138	324			
education	participate	% within Sample Type	29.2%	16.1%	21.7%			
	2 May be interested	Count	327	474	801			
	in participating	% within Sample Type	51.3%	_	53.5%			
	3 Not ever interested	Count	124	247	371			
		% within Sample Type	19.5%	28.8%	24.8%			
Total		Count	637	859	1496			
		% within Sample Type	100.0%	100.0%	100.0%			

	C2_6 Program type: Community events							
			Sample Type					
			Nonprobability	Probability	Total			
C2_6 Program type:	1 Have participated/Currently	Count	394	362	756			
	participate	% within Sample Type	58.8%	40.1%	48.1%			
	2 May be interested	Count	242	460	702			
	in participating	% within Sample Type	36.1%	50.9%	44.6%			
	3 Not ever interested	Count	34	81	115			
		% within Sample Type	5.1%	9.0%	7.3%			
Total		Count	670	903	1573			
		% within Sample Type	100.0%	100.0%	100.0%			

C2_7 Program type: Professional artist series at CenterStage								
			Sample Type					
			Nonprobability	Probability	Total			
C2_7 Program type:	1 Have participated/Currently	Count	301	269	570			
Professional artist series at CenterStage	participate	% within Sample Type	47.0%	31.0%	37.8%			
e e conse conge	2 May be interested in participating	Count	250	430	680			
		% within Sample Type	39.0%	49.5%	45.1%			
	3 Not ever interested	Count	90	169	259			
		% within Sample Type	14.0%	19.5%	17.2%			
Total		Count	641	868	1509			
		% within Sample Type	100.0%	100.0%	100.0%			

	C2_8 Program type: Youth/teen							
			Sample Type					
			Nonprobability	Probability	Total			
C2_8 Program 1 Have type: Youth/teen participated/Cu	1 Have participated/Currently	Count	89	98	187			
	participate	% within Sample Type	15.8%	12.4%	13.8%			
	2 May be interested	Count	112	132	244			
	in participating	% within Sample Type	19.9%	16.6%	18.0%			
	3 Not ever interested	Count	361	563	924			
		% within Sample Type	64.2%	71.0%	68.2%			
Total	I	Count	562	793	1355			
		% within Sample Type	100.0%	100.0%	100.0%			

	C2_9 Program type: Lifelong learning							
			Sample Type					
			Nonprobability	Probability	Total			
C2_9 Program 1 Have type: Lifelong participated/C	1 Have participated/Currently	Count	171	140	311			
learning	participate	% within Sample Type	27.4%	16.5%	21.1%			
	2 May be interested in participating	Count	363	534	897			
		% within Sample Type	58.2%	63.0%	60.9%			
	3 Not ever interested	Count	90	174	264			
		% within Sample Type	14.4%	20.5%	17.9%			
Total	I	Count	624	848	1472			
		% within Sample Type	100.0%	100.0%	100.0%			

	C2_10 Program type: Land-based fitness/wellness							
			Sample Type					
			Nonprobability	Probability	Total			
C2_10 Program type: Land-	1 Have participated/Currently	Count	147	146	293			
based fitness/wellness	participate	% within Sample Type	23.6%	17.2%	19.9%			
	2 May be interested	Count	349	520	869			
	in participating	% within Sample Type	56.0%	61.4%	59.1%			
	3 Not ever interested	Count	127	181	308			
	% within Sample 20. Type	20.4%	21.4%	21.0%				
Total	1	Count	623	847	1470			
		% within Sample Type	100.0%	100.0%	100.0%			

	C2_11 Program type: Collaboration and outreach							
			Sample Type					
			Nonprobability	Probability	Total			
C2_11 Program type:	1 Have participated/Currently	Count	97	62	159			
Collaboration and outreach	participate	% within Sample Type	18.3%	8.6%	12.7%			
	2 May be interested in participating	Count	296	402	698			
		% within Sample Type	56.0%	55.7%	55.8%			
	3 Not ever interested	Count	136	258	394			
		% within Sample Type	25.7%	35.7%	31.5%			
Total		Count	529	722	1251			
		% within Sample Type	100.0%	100.0%	100.0%			

C2_12 Program type: Trips and tours								
			Sample Type					
			Nonprobability	Probability	Total			
C2_12 Program type: Trips and	1 Have participated/Currently	Count	142	103	245			
tours particip	participate	% within Sample Type	23.5%	12.3%	17.0%			
	2 May be interested	Count	306	494	800			
	in participating	% within Sample Type	50.6%	103 12.3%	55.4%			
	3 Not ever interested	Count	157	241	398			
		% within Sample Type	26.0%	28.8%	27.6%			
Total		Count	605	838	1443			
		% within Sample Type	100.0%	100.0%	100.0%			

			Sample	Туре	
			Nonprobability	Probability	Total
D1 How often	1 Regularly	Count	349	247	596
would you like to participate in RCC programs and		% within Sample Type	48.9%	26.7%	36.4%
activities?	2 Occasionally	Count	225	344	569
		% within Sample Type	31.6%	37.2%	34.7%
	3 A few times	Count	100	236	336
	a year	% within Sample Type	14.0%	25.5%	20.5%
	4 No current	Count	39	98	137
	interest in participating	% within Sample Type	5.5%	10.6%	8.4%
Total		Count	713	925	1638
		% within Sample Type	100.0%	100.0%	100.0%

D2 Would y		participate in RCC pro ently do, either now, or		s more than	you
			Sample	Туре	
			Nonprobability	Probability	Total
D2 Would you like to participate in	1 Yes	Count	584	741	1325
RCC programs/activities		% within Sample Type	80.3%	76.1%	77.9%
currently do, either now, or in the future?	2 No	Count	143	233	376
		% within Sample Type	19.7%	23.9%	22.1%
Total	I	Count	727	974	1701
		% within Sample Type	100.0%	100.0%	100.0%

	d2a*sample Crosstabulation							
			sample Sample Type					
			0 Nonprobability	1 Probability	Total			
d2a Types of	D2a_1 Class	Count	450	570	1020			
programs R would like to		% within sample	80.2%	78.8%				
participate in	D2a_2 Workshop	Count	284	393	677			
more ^a		% within sample	50.6%	54.4%				
	D2a_3 RCC trip	Count	223	278	501			
		% within sample	39.8%	38.4%				
	D2a_4 Performance	Count	361	386	747			
		% within sample	64.3%	53.5%				
	D2a_5 Camp	Count	78	64	142			
		% within sample	13.9%	8.8%				
	D2a_6 Other	Count	16	35	51			
	miscellaneous	% within sample	2.9%	4.9%				
	D2a_7 Swimming/pool	Count	15	18	33			
	related	% within sample	2.7%	2.5%				
	D2a_8 Fitness/sports	Count	9	20	29			
	activity	% within sample	1.6%	2.8%				
Total	1	Count	561	722	1283			

D2b_1 To		is the following item a programs: Cost/too e	-	ticipation in F	RCC
			Sample Type		
			Nonprobability	Probability	Total
D2b_1 To what	1 (1) Not at	Count	286	303	589
extent is the following item a	all a barrier	% within Sample Type	52.8%	46.0%	49.1%
barrier to participation in	2 (2)	Count	99	131	230
RCC programs: Cost/too		% within Sample Type	18.3%	19.9%	19.2%
expensive?	3 (3)	Count	84	100	184
		% within Sample Type	15.5%	15.2%	15.3%
	4 (4)	Count	41	73	114
		% within Sample Type	7.6%	11.1%	9.5%
	5 (5) Significant	Count	32	51	83
	Significant barrier	% within Sample Type	5.9%	7.8%	6.9%
Total		Count	542	658	1200
		% within Sample Type	100.0%	100.0%	100.0%

D2b_2 To wha	at extent is th	ne following item a barri Lack of transporta		n in RCC pr	ograms:
			Sample Type		
			Nonprobability	Probability	Total
D2b_2 To what	1 (1) Not at	Count	479	597	1076
extent is the following item a	all a barrier	% within Sample Type	88.5%	88.6%	88.6%
barrier to participation in	2 (2)	Count	26	26	52
RCC programs: Lack of		% within Sample Type	4.8%	3.9%	4.3%
transportation?	3 (3)	Count	15	21	36
		% within Sample Type	2.8%	3.1%	3.0%
	4 (4)	Count	9	9	18
		% within Sample Type	1.7%	1.3%	1.5%
	5 (5) Significant	Count	12	21	33
	Significant barrier	% within Sample Type	2.2%	3.1%	2.7%
Total	1	Count	541	674	1215
		% within Sample Type	100.0%	100.0%	100.0%

		t is the following item a ations of programming			сс
			Sample ⁻	Туре	
			Nonprobability	Probability	Total
D2b_3 To what	1 (1) Not at	Count	370	473	843
extent is the following item a	all a barrier	% within Sample Type	69.3%	71.5%	70.5%
barrier to participation in	2 (2)	Count	71	79	150
RCC programs: Locations of		% within Sample Type	13.3%	11.9%	12.5%
programming too	3 (3)	Count	60	51	111
far/not convenient?		% within Sample Type	11.2%	7.7%	9.3%
	4 (4)	Count	21	33	54
		% within Sample Type	3.9%	5.0%	4.5%
	5 (5) Significant	Count	12	26	38
	Significant barrier	% within Sample Type	2.2%	3.9%	3.2%
Total		Count	534	662	1196
		% within Sample Type	100.0%	100.0%	100.0%

			Sample	Туре	
			Nonprobability	Probability	Total
D2b_4 To what	1 (1) Not at	Count	290	265	555
extent is the following item a	all a barrier	% within Sample Type	57.7%	42.1%	49.0%
barrier to participation in	2 (2)	Count	103	126	229
RCC programs:		% within Sample Type	20.5%	20.0%	20.2%
Duration of commitment?	3 (3)	Count	73	150	223
		% within Sample Type	14.5%	23.8%	19.7%
	4 (4)	Count	27	58	85
		% within Sample Type	5.4%	9.2%	7.5%
	5 (5)	Count	10	30	4(
	Significant barrier	% within Sample Type	2.0%	4.8%	3.5%
Total	1	Count	503	629	1132
		% within Sample Type	100.0%	100.0%	100.0%

is the following item a homion to you dialmatian in DCC

D2b_5 To		is the following item a grams: Not enough tir		icipation in F	RCC
			Sample Type		
			Nonprobability	Probability	Total
D2b_5 To what	1 (1) Not at	Count	121	92	213
extent is the following item a	all a barrier	% within Sample Type	22.5%	13.5%	17.4%
barrier to participation in	2 (2)	Count	104	82	186
RCC programs: Not enough		% within Sample Type	19.3%	12.0%	15.2%
time/too busy?	3 (3)	Count	127	158	285
		% within Sample Type	23.6%	23.1%	23.3%
	4 (4)	Count	82	148	230
		% within Sample Type	15.2%	21.6%	18.8%
	5 (5) Significant	Count	104	204	308
	barrier	% within Sample Type	19.3%	29.8%	25.2%
Total	•	Count	538	684	1222
		% within Sample Type	100.0%	100.0%	100.0%

D2b 5 To what extent is the following item a parrier to participation in PCC

D2b_6 To what extent is the following item a barrier to participation in RCC programs: Current programs are scheduled at inconvenient times? Sample Type Nonprobability Probability Total 1 (1) Not at D2b 6 To what Count 237 116 121 all a barrier extent is the % within Sample Type 23.2% 21.0% 22.0% following item a barrier to 2 (2) Count 100 95 195 participation in RCC programs: % within Sample Type 20.0% 16.5% 18.1% Current programs are scheduled at 3 (3) 120 147 267 Count inconvenient % within Sample Type 24.0% 25.5% 24.8% times? 72 4 (4) Count 98 170 % within Sample Type 14.4% 17.0% 15.8% 5 (5) Significant 207 Count 91 116 % within Sample Type 18.2% 20.1% 19.2% barrier Total Count 499 577 1076 % within Sample Type 100.0% 100.0% 100.0%

D2b_7 To v		is the following item a is: Program schedule			RCC
			Sample Type		
			Nonprobability	Probability	Total
D2b_7 To what extent is the	1 (1) Not at all a barrier	Count	193	233	426
following item a		% within Sample Type	47.8%	52.8%	50.4%
barrier to participation in	2 (2)	Count	83	69	152
RCC programs: Program schedule		% within Sample Type	20.5%	15.6%	18.0%
is inconsistent?	3 (3)	Count	72	74	146
		% within Sample Type	17.8%	16.8%	17.3%
	4 (4)	Count	26	38	64
		% within Sample Type	6.4%	8.6%	7.6%
	5 (5) Significant	Count	30	27	57
	barrier	% within Sample Type	7.4%	6.1%	6.7%
Total	1	Count	404	441	845
		% within Sample Type	100.0%	100.0%	100.0%

D2b_8 To what extent is the following item a barrier to participation in RCC programs: Classes/programs that I want to take overlap?

			Sample	Sample Type	
			Nonprobability	Probability	Total
D2b_8 To what extent is the	1 (1) Not at all a barrier	Count	228	323	551
following item a barrier to	all a barrier	% within Sample Type	53.4%	65.7%	60.0%
participation in	2 (2)	Count	105	66	171
RCC programs: Classes/programs		% within Sample Type	24.6%	13.4%	18.6%
that I want to take	3 (3)	Count	49	46	95
overlap?		% within Sample Type	11.5%	9.3%	10.3%
	4 (4)	Count	21	26	47
		% within Sample Type	4.9%	5.3%	5.1%
	5 (5) Significant	Count	24	31	55
	barrier	% within Sample Type	5.6%	6.3%	6.0%
Total		Count	427	492	919
		% within Sample Type	100.0%	100.0%	100.0%

D2D_9 TO What		of awareness for exist		on in RCC pro	ograms:
			Sample	Sample Type	
			Nonprobability	Probability	Total
D2b_9 To what extent is the	1 (1) Not at all a barrier	Count	202	195	397
following item a barrier to		% within Sample Type	39.1%	30.5%	34.4%
participation in RCC programs:	2 (2)	Count	97	92	189
Lack of		% within Sample Type	18.8%	14.4%	16.4%
awareness for existing	3 (3)	Count	92	124	216
programs?		% within Sample Type	17.8%	19.4%	18.7%
	4 (4)	Count	64	114	178
		% within Sample Type	12.4%	17.8%	15.4%
	5 (5) Significant	Count	61	114	175
	barrier	% within Sample Type	11.8%	17.8%	15.2%
Total		Count	516	639	1155
		% within Sample Type	100.0%	100.0%	100.0%

D2b 9 To what extent is the following item a barrier to participation in RCC programs:

D2b_10 To what extent is the following item a barrier to participation in RCC programs: Difficulty with registration?								
			Sample Type					
			Nonprobability	Probability	Total			
D2b_10 To what	1 (1) Not at	Count	310	356	666			
extent is the following item a barrier to	all a barrier	% within Sample Type	62.8%	65.0%	63.9%			
participation in	2 (2)	Count	81	77	158			
RCC programs: Difficulty with		% within Sample Type	16.4%	14.1%	15.2%			
registration?	3 (3)	Count	56	53	109			
		% within Sample Type	11.3%	9.7%	10.5%			
	4 (4)	Count	24	28	52			
		% within Sample Type	4.9%	5.1%	5.0%			
	5 (5) Significant	Count	23	34	57			
	Significant barrier	% within Sample Type	4.7%	6.2%	5.5%			
Total	1	Count	494	548	1042			
		% within Sample Type	100.0%	100.0%	100.0%			

D2b_11 To what extent is the following item a barrier to participation in RCC programs: Classes/programs always full?								
			Sample	Туре				
			Nonprobability	Probability	Total			
D2b_11 To what extent is the	1 (1) Not at all a barrier	Count	178	211	389			
following item a barrier to	all a barrier	% within Sample Type	40.8%	48.5%	44.7%			
participation in	2 (2)	Count	105	85	190			
RCC programs: Classes/programs		% within Sample Type	24.1%	19.5%	21.8%			
always full?	3 (3)	Count	71	60	131			
		% within Sample Type	16.3%	13.8%	15.0%			
	4 (4)	Count	44	30	74			
		% within Sample Type	10.1%	6.9%	8.5%			
	5 (5) Significant	Count	38	49	87			
	barrier	% within Sample Type	8.7%	11.3%	10.0%			
Total		Count	436	435	871			
		% within Sample Type	100.0%	100.0%	100.0%			

D2b_12 To wh	hat extent is	the following item a barı Something els		n in RCC pro	grams:
			Sample Type		
			Nonprobability	Probability	Total
D2b_12 To what	1 (1) Not at all a barrier	Count	40	36	76
extent is the following item a		% within Sample Type	52.6%	38.3%	44.7%
barrier to participation in RCC programs: Something else?	2 (2)	Count	2	3	5
		% within Sample Type	2.6%	3.2%	2.9%
	3 (3)	Count	5	5	10
		% within Sample Type	6.6%	5.3%	5.9%
	4 (4)	Count	5	9	14
		% within Sample Type	6.6%	9.6%	8.2%
	5 (5) Significant barrier	Count	24	41	65
		% within Sample Type	31.6%	43.6%	38.2%
Total		Count	76	94	170
		% within Sample Type	100.0%	100.0%	100.0%

Center for Survey Research

E1 Do existi	ng recreationa	I and cultural facilities	in Reston meet	current dem	and?
			Sample Type		
			Nonprobability	Probability	Total
E1 Do existing recreational and	1 Definitely	Count	110	143	253
cultural facilities in		% within Sample Type	17.6%	17.7%	17.7%
Reston meet current demand?	2 Probably	Count	307	461	768
		% within Sample Type	49.2%	57.2%	53.7%
	3 Probably not	Count	133	163	296
		% within Sample Type	21.3%	20.2%	20.7%
	4 Definitely not	Count	74	39	113
		% within Sample Type	11.9%	4.8%	7.9%
Total	1	Count	624	806	1430
		% within Sample Type	100.0%	100.0%	100.0%

E2 Have you experienced any difficulty trying to sign up for RCC programs/use RCC facilities?						
			Sample Type			
			Nonprobability	Probability	Total	
E2 Have you experienced any	1 No, I haven't had difficulty signing up for programs	Count	298	323	621	
difficulty trying to sign up for RCC		% within Sample Type	52.2%	56.5%	54.3%	
programs/use RCC facilities?	2 Yes, I have had difficulty when I tried to sign up 3 I didn't even try to sign up because of expected demand	Count	256	225	481	
Recondenses:		% within Sample Type	44.8%	39.3%	42.1%	
		Count	17	24	41	
		% within Sample Type	3.0%	4.2%	3.6%	
Total		Count	571	572	1143	
		% within Sample Type	100.0%	100.0%	100.0%	

E3 How impor	tant is it to you tha	t RCC continues to u out renovations?	update existing	g facilities an	d carry
			Sample Type		
			Nonprobability	Probability	Total
E3 How important	1 Very important	Count	286	270	556
is it to you that RCC continues to		% within Sample Type	41.9%	31.6%	36.2%
update existing	2 Important	Count	228	300	528
facilities and carry out renovations?		% within Sample Type	33.4%	35.1%	34.4%
	3 Somewhat Important	Count	82	145	227
		% within Sample Type	12.0%	17.0%	14.8%
	4 Slightly important	Count	45	76	121
		% within Sample Type	6.6%	8.9%	7.9%
	5 Not at all important	Count	41	64	105
		% within Sample Type	6.0%	7.5%	6.8%
Total		Count	682	855	1537
		% within Sample Type	100.0%	100.0%	100.0%

Which ty	/pes of art content do y	ou or other me			(e?
			Sample Type		
			0 Nonprobability	1 Probability	Total
E4 Which types of art content	E4_1 Independent films	Count	390	525	915
do you or other		% within sample	59.5%	56.3%	
members of	E4_2 Art films	Count	277	302	579
your household like?ª		% within sample	42.3%	32.4%	
	E4_3 Documentaries	Count	410	568	978
		% within sample	62.6%	60.9%	
	E4_4 Traditional forms of	Count	418	613	1031
	music, dance, and theatre from America and Europe	% within sample	63.8%	65.7%	
	E4_5 Contemporary	Count	389	465	854
	music, dance and theatre	% within sample	59.4%	49.9%	
	E4_6 Culturally or ethnically-specific music, dance, and theatre	Count	270	348	618
		% within sample	41.2%	37.3%	
	E4_7 Visual arts exhibits	Count	347	451	798
		% within sample	53.0%	48.3%	
	E4_8 Lectures or author	Count	377	436	813
	events	% within sample	57.6%	46.7%	
	E4_9 Poetry readings	Count	99	98	197
-		% within sample	15.1%	10.5%	
	E4_10 Standup comedy/improv	Count	326	458	784
		% within sample	49.8%	49.1%	
	E4_11 Other miscellaneous	Count	19	16	35
		% within sample	2.9%	1.7%	
	E4_12 Children/family- friendly events	Count	4	5	9
		% within sample	0.6%	0.5%	
	E4_15 Local	Count	4	7	11
	artists/theater/performance	% within sample	0.6%	0.8%	
	E4_16 Music, dance, or	Count	7	13	20
	theater, genre non-specific	% within sample	1.1%	1.4%	
Total	1	Count	655	933	1588

			Sample	Гуре	
			Nonprobability	Probability	Total
E5 How interested	1 Very interested	Count	260	282	542
would you be in Reston having a larger venue in which to see music,		% within Sample Type	37.7%	29.1%	32.7%
dance, film screenings,	2 Interested	Count	117	195	312
or other types of performances that require a big stage to host?		% within Sample Type	17.0%	20.1%	18.8%
	3 Somewhat interested	Count	110	178	288
		% within Sample Type	16.0%	18.4%	17.4%
	4 Slightly interested	Count	53	119	172
		% within Sample Type	7.7%	12.3%	10.4%
	5 Not at all interested	Count	43	103	146
		% within Sample Type	6.2%	10.6%	8.8%
	6 I think RCC's existing facilities (CenterStage and RCC Community Room) are sufficient	Count	106	91	197
		% within Sample Type	15.4%	9.4%	11.9%
Total		Count	689	968	1657
		% within Sample Type	100.0%	100.0%	100.0%

----11.1.4

E6 If an arts venue	is built by a develo behalf o	per, do you su of the commur		erating the	venue on
			Sample	Туре	
			Nonprobability	Probability	Total
E6 If an arts venue is	1 Very supportive	Count	271	317	588
built by a developer, do you support RCC		% within Sample Type	42.6%	36.5%	39.1%
operating the venue on behalf of the	2 Supportive	Count	159	271	430
community?		% within Sample Type	25.0%	31.2%	28.6%
	3 Somewhat supportive	Count	83	124	207
		% within Sample Type	13.1%	14.3%	13.8%
	4 Slightly supportive	Count	34	56	90
		% within Sample Type	5.3%	6.4%	6.0%
	5 Not at all supportive	Count	89	101	190
		% within Sample Type	14.0%	11.6%	12.6%
Total		Count	636	869	1505
		% within Sample Type	100.0%	100.0%	100.0%

E7 Do you support RCC financing the building of a new arts venue by means of a bond issue?								
			Sample	Туре				
			Nonprobability	Probability	Total			
E7 Do you support RCC	1 Very supportive	Count	143	122	265			
financing the building of a new arts venue by means of a bond issue?		% within Sample Type	22.9%	14.3%	17.9%			
	2 Supportive	Count	119	204	323			
		% within Sample Type	19.0%	23.9%	21.9%			
	3 Somewhat supportive	Count	118	149	267			
		% within Sample Type	18.9%	17.5%	18.1%			
	4 Slightly supportive	Count	64	101	165			
		% within Sample Type	10.2%	11.9%	11.2%			
	5 Not at all supportive	Count	181	276	457			
		% within Sample Type	29.0%	32.4%	30.9%			
Total		Count	625	852	1477			
		% within Sample Type	100.0%	100.0%	100.0%			

E8	E8 Is your residence located within Small Tax District 5?								
			Sample	Туре					
			Nonprobability	Probability	Total				
E8 Is your residence	1 Yes	Count	432	417	849				
located within Small Tax District 5?		% within Sample Type	62.8%	42.1%	50.6%				
	2 No	Count	85	51	136				
		% within Sample Type	12.4%	5.2%	8.1%				
	3 Not sure	Count	171	522	693				
		% within Sample Type	24.9%	52.7%	41.3%				
Total	Total		688	990	1678				
		% within Sample Type	100.0%	100.0%	100.0%				

E9 Before today, were you aware that RCC is supported through this property tax?									
			Sample Type						
			Nonprobability	Probability	Total				
E9 Before today, were	1 Yes	Count	462	456	918				
you aware that RCC is supported through this property tax?		% within Sample Type	67.0%	46.2%	54.7%				
	2 No	Count	228	532	760				
		% within Sample Type	33.0%	53.8%	45.3%				
Total	Total		690	988	1678				
		% within Sample Type	100.0%	100.0%	100.0%				

			Sample Type		
			0 Nonprobability	1 Probability	Total
E10 If more tax	1 Increase the	Count	212	246	458
money was available to RCC due to new	number/types of programs	% within sample Sample Type	34.9%	31.8%	33.2%
revenue, which of the following	2 Increase accessibility to programming by	Count	176	264	440
statements comes closest to your view? RCC	lowering prices/fees	% within sample Sample Type	28.9%	34.2%	31.9%
should	3 Add features to	Count	123	177	300
	programs and facilities	% within sample Sample Type	20.2%	22.9%	21.7%
	4 Other miscellaneous	Count	28	30	58
		% within sample Sample Type	4.6%	3.9%	4.2%
	6 Combination of choices 1 through 3	Count	10	6	16
	choices i through 3	% within sample Sample Type	1.6%	0.8%	1.2%
	7 Lower property taxes, get rid of special district	Count	44	33	77
	tax, return funds to taxpayers	% within sample Sample Type	7.2%	4.3%	5.6%
	8 Maintenance of	Count	7	8	15
	current facilities	% within sample Sample Type	1.2%	1.0%	1.1%
	9 Build new/additional	Count	8	9	17
	facility	% within sample Sample Type	1.3%	1.2%	1.2%
Total	1	Count	608	773	1381
		% within sample Sample Type	100.0%	100.0%	100.0%

E11 Do you supp	ort an income-based means participa		•	people wit	h limited
			Sample	Туре	
			Nonprobability	Probability	Total
E11 Do you support an	1 Very supportive	Count	372	504	876
income-based fee waiver program to help people with limited		% within Sample Type	57.0%	54.7%	55.6%
means participate in	2 Supportive	Count	159	216	375
RCC programming?		% within Sample Type	24.3%	23.4%	23.8%
	3 Somewhat supportive	Count	66	101	167
		% within Sample Type	10.1%	11.0%	10.6%
	4 Slightly supportive	Count	28	61	89
		% within Sample Type	4.3%	6.6%	5.7%
	5 Not at all supportive	Count	28	40	68
		% within Sample Type	4.3%	4.3%	4.3%
Total		Count	653	922	1575
		% within Sample Type	100.0%	100.0%	100.0%

	What types of m	edia do you use	on a regular bas	is?	
			Sample	Туре	
			0 Nonprobability	1 Probability	Total
F1 What types of	F1_1 Facebook	Count	410	483	893
media do you use on a regular		% within sample	60.9%	49.1%	
basis? ^a	F1_2 Twitter	Count	116	140	256
		% within sample	17.2%	14.2%	
	F1_3 Instagram	Count	176	244	420
		% within sample	26.2%	24.8%	
	F1_4 List serv or Opt-	Count	185	196	381
	in e-boards/groups	% within sample	27.5%	19.9%	
	F1_5 Broadcast	Count	333	535	868
	television	% within sample	49.5%	54.4%	
	F1_6 Streaming television	Count	220	344	564
		% within sample	32.7%	35.0%	
	F1_7 Print journalism	Count	353	483	836
		% within sample	52.5%	49.1%	
	F1_8 Online journalism	Count	424	603	1027
		% within sample	63.0%	61.3%	
	F1_9 Radiolocal or	Count	314	518	832
	satellite	% within sample	46.7%	52.7%	
	F1_10 Other	Count	6	8	14
	miscallenous	% within sample	0.9%	0.8%	
	F1_11 Non-media	Count	4	12	16
	activity/source	% within sample	0.6%	1.2%	
	F1_12 Local	Count	7	5	12
	publications	% within sample	1.0%	0.5%	
	F1_13 Email	Count	6	11	17
		% within sample	0.9%	1.1%	
	F1_14 Internet	Count	6	15	21
	searches/other websites	% within sample	0.9%	1.6%	
	F1_15 Podcasts	Count	5	14	19
		% within sample	0.7%	1.4%	
Total	1	Count	673	984	1657

Which o	f the following loca	I broadcast TV st	tations do you re	gularly watcl	n?
			Sample Type		
			0 Nonprobability	1 Probability	Total
F2 Which of the	F2_1 NBC 4	Count	301	439	740
following local broadcast TV		% within sample	45.5%	45.2%	
stations do you	F2_2 FOX 5	Count	100	195	295
regularly watch? ^a		% within sample	15.1%	20.0%	
	F2_3 ABC 7	Count	224	290	514
		% within sample	33.9%	29.8%	
	F2_4 CBS 9	Count	211	303	514
		% within sample	31.9%	31.2%	
	F2_5 My 20	Count	19	22	41
		% within sample	2.9%	2.3%	
	F2_7 I rarely/never	Count	238	385	623
	watch broadcast TV	% within sample	36.0%	39.6%	
	F2_8	Count	105	95	200
	PBS/WETA/WAMU	% within sample	15.9%	9.8%	
	F2_9 Cable	Count	47	117	164
		% within sample	7.1%	12.0%	
	F2_10 Other	Count	9	1	10
	broadcast station	% within sample	1.4%	0.1%	
Total	1	Count	661	972	1633

			Sample 7	уре	
			0 Nonprobability	1 Probability	Total
F3 Which local	F3_1 Around Reston	Count	224	260	484
news outlets and magazines do		% within sample	33.5%	26.5%	
you regularly	F3_2 Fairfax County	Count	169	207	376
read? ^a	Times	% within sample	25.3%	21.1%	
	F3_3 Next Door	Count	230	217	447
		% within sample	34.4%	22.1%	
	F3_4 Reston	Count	221	261	482
	Connection	% within sample	33.1%	26.5%	
	F3_5 Reston Now	Count	312	275	587
		% within sample	46.7%	28.0%	
	F3_6 Reston Patch	Count	238	272	510
		% within sample	35.6%	27.7%	
	F3_7 Reston Magazine	Count	240	334	574
		% within sample	35.9%	34.0%	
	F3_8 Viva Reston	Count	18	17	35
		% within sample	2.7%	1.7%	
	F3_9 Washington	Count	321	457	778
	Post/WP Weekender	% within sample	48.1%	46.6%	
	f3_10 Other local	Count	16	31	47
	news outlet	% within sample	2.4%	3.1%	
	F3_11 I rarely/never	Count	49	176	225
	read local news outlets/magazines	% within sample	7.3%	17.9%	
	f3_12 Non-local news	Count	2	3	5
	outlet	% within sample	0.3%	0.3%	
	f3_13 Non-print/online	Count	4	1	Ę
	media outlet	% within sample	0.6%	0.1%	
Total	1	Count	668	982	1650

	Which local radi	o stations do yo	u typically listen	to?	
			Sample 1	уре	
			0 Nonprobability	1 Probability	Total
F4 Which local	F4_1 88.1	Count	7	22	29
radio stations do you typically	(WYPF/WYPR)	% within sample	1.1%	2.3%	
listen to? ^a	F4_2 88.5 (WAMU)	Count	307	322	629
		% within sample	46.7%	33.6%	
	F4_3 90.9 (WETA)	Count	213	251	464
		% within sample	32.4%	26.2%	
	F4_4 94.7 (WIAD)	Count	41	69	110
		% within sample	6.2%	7.3%	
	F4_5 95.5 (WPGC)	Count	21	39	60
		% within sample	3.2%	4.1%	
	F4_6 98.7 (WMZQ)	Count	38	94	132
		% within sample	5.8%	9.8%	
	F4_7 99.5	Count	73	142	215
	(iHeartRadio/WIHT)	% within sample	11.1%	14.8%	
	F4_8 100.3 (WBIG)	Count	56	112	168
		% within sample	8.5%	11.7%	
	F4_9 103.5 (WTOP)	Count	225	341	566
		% within sample	34.2%	35.6%	
	F4_10 105.9 (WMAL)	Count	54	84	138
		% within sample	8.2%	8.8%	
	F4_11 106.7 (WJFK)	Count	39	85	124
		% within sample	5.9%	8.9%	
	f4_12 Radio station	Count	23	77	100
	not listed	% within sample	3.5%	8.1%	
	F4_13 I rarely/never	Count	123	188	311
	listen to local radio	% within sample	18.7%	19.7%	
	f4_14 101.1 (WWDC)	Count	12	32	44
		% within sample	1.8%	3.3%	
	f4_15 SiriuxXM	Count	8	21	29
	stations	% within sample	1.2%	2.2%	
	f4_16 97.1 (WASH)	Count	9	22	31
		% within sample	1.4%	2.3%	
	f4_17 89.3 (WPFW)	Count	11	6	17
		% within sample	1.7%	0.6%	
	f4_18 91.9 (WGTS)	Count	12	22	34
		% within sample	1.8%	2.3%	
Total		Count	658	956	1614

			Sample -	Туре	
				1 Probability	Total
F5 How do you	F5_1 Local	Count	105	144	249
find out about RCC programs	newspapers	% within sample	15.8%	14.6%	
and activities? ^a	ou It messF5_1 Local newspapersCount105 8^{7a} F5_1 Local 	25	44		
	stations	% within sample	2.9%	2.6%	
	F5_3 Local radio	Count	18	30	48
		% within sample	2.7%	3.0%	
	_	Count	57	72	129
	news outlets	% within sample	8.6%	7.3%	
		Count	533	740	1273
	program guide	% within sample	80.2%	75.0%	
		Count	247	243	490
		% within sample	37.1%	24.6%	
		Count	143	195	338
		% within sample	21.5%	19.8%	
	F5_8 RCC website	Count	228	174	402
		% within sample	34.3%	17.7%	
		Count	99	66	165
		% within sample	14.9%	6.7%	
		Count	100	104	204
		% within sample	15.0%	10.5%	
	F5_11 Email	Count	169	132	301
		% within sample	25.4%	13.4%	
	F5_12 Friends and	Count	161	195	356
	family	% within sample	24.2%	19.7%	
		Count	69	38	107
	instructors	% within sample	10.4%	3.9%	
		Count	4	14	18
	miscellaneous	% within sample	0.6%	1.4%	
		Count	23	99	122
	programs and	% within sample	3.5%	10.0%	
Total		Count	665	987	1652

Outside	of RCC programs, h	ow do you find generally?	out about leisure	-time activiti	es
			Sample	Туре	
			0 Nonprobability	1 Probability	Total
F6 Outside of	F6_1 Local newspapers	Count	234	324	558
RCC programs, how do you find		% within sample	35.5%	33.0%	
out about	F6_2 Local TV news	Count	88	147	235
leisure-time activities	stations	% within sample	13.3%	15.0%	
generally? ^a	F6_3 Local radio	Count	81	141	222
		% within sample	12.3%	14.4%	
	F6_4 Local online	Count	109	148	257
	news outlets	% within sample	16.5%	Ity 1 Probability 234 324 5% 33.0% 88 147 3% 15.0% 81 141 3% 14.4% 109 148 5% 32.2 3% 32.8% 324 499 1% 50.9% 209 210 7% 21.4% 343 504 0% 51.4% 66 66 0% 6.8% 9 14 4% 1.4% 30 72	
	F6_5 Social media	Count	253	322	575
		% within sample	38.3%	32.8%	
	F6_6 Internet search	Count	324	499	823
		% within sample	49.1%	50.9%	
	F6_7 Email	Count	209	210	419
		% within sample	31.7%	21.4%	
	F6_8 Friends and	Count	343	504	847
	family	% within sample	52.0%	51.4%	
	F6_9 ListServe or Opt-	Count	66	66	132
	in electronic boards/groups like 'Next Door'	% within sample	10.0%	6.8%	
	f6_10 Other	Count	9	14	23
	miscellaneous	% within sample	1.4%	1.4%	
	F6_11 I have trouble	Count	30	72	102
find abo acti F6_	finding information about leisure-time activity options	% within sample	4.5%	7.4%	
	F6_12 I don't seek out	Count	27	67	94
	leisure-time activities	% within sample	4.1%	6.9%	
	f6_13 ="Brochures,	Count	10	18	28
	flyers, printed mailers"	% within sample	1.5%	1.8%	
Total		Count	660	981	1641

F7 RCC distributes monthly electronic newsletter updates about programming offered; three are currently distributed: Spotlight (arts programming), Insight (general leisure-time offerings) and PLAY (family/youth programs). Would you like to receive any of these newsletters or general information about RCC?

	general inform				
			Sample Type		
			Nonprobability	Probability	Total
F7 RCC distributes monthly electronic newsletter updates	1 Yes	Count	280	537	817
about programming offered; three are currently distributed:		% within Sample Type	42.4%	57.2%	51.1%
Spotlight (arts programming), Insight (general leisure-time	2 No	Count	152	322	474
offerings) and PLAY (family/youth programs).		% within Sample Type	23.0%	34.3%	29.7%
Would you like to receive any of these newsletters or general information about RCC?	3 I already receive RCC electronic	Count	228	79	307
	newsletter(s)/program information	% within Sample Type	34.5%	8.4%	19.2%
Total		Count	660	938	1598
		% within Sample Type	100.0%	100.0%	100.0%

F7b How	often would you like	e to receive RCC pr	ogram informa	ation	
			Sample Type		
			Nonprobability	Probability	Total
F7b How often would you like	1 Weekly	Count	104	122	226
to receive RCC program information		% within Sample Type	37.8%	22.4%	27.6%
	2 Monthly	Count	153	328	481
		% within Sample Type	55.6%	60.2%	58.7%
	3 Quarterly	Count	15	84	99
		% within Sample Type	5.5%	15.4%	12.1%
	4 Once a year	Count	0	1	1
		% within Sample Type	0.0%	0.2%	0.1%
	5 Depends (please	Count	3	10	13
	specify):	% within Sample Type	1.1%	1.8%	1.6%
Total	•	Count	275	545	820
		% within Sample Type	100.0%	100.0%	100.0%

	Age_group Age									
			Sample	Туре						
			Nonprobability	Probability	Total					
Age_group Age	1 18-29	Count	10	73	83					
		% within Sample Type	1.6%	7.5%	5.2%					
	2 30-39	Count	86	163	249					
		% within Sample Type	14.0%	16.7%	15.7%					
	3 40-49	Count	114	124	238					
		% within Sample Type	18.5%	12.7%	15.0%					
	4 50-64	Count	154	279	433					
		% within Sample Type	25.0%	28.6%	27.2%					
	5 65 and above	Count	251	336	587					
		% within Sample Type	40.8%	34.5%	36.9%					
Total		Count	615	975	1590					
		% within Sample Type	100.0%	100.0%	100.0%					

	num_kids_numeri	c Number of child	dren in the house	ehold	
			Sample Type		
			Nonprobability	Probability	Total
num_kids_numeric	.00 No kids	Count	467	740	1207
Number of children in the household		% within Sample Type	70.4%	78.8%	75.3%
	1.00	Count	68	96	164
		% within Sample Type	10.3%	10.2%	10.2%
	2.00	Count	91	77	168
		% within Sample Type	13.7%	8.2%	10.5%
	3.00	Count	28	23	51
		% within Sample Type	4.2%	2.4%	3.2%
	4.00	Count	8	1	9
		% within Sample Type	1.2%	0.1%	0.6%
	6.00 6 or more kids	Count	1	2	3
		% within Sample Type	0.2%	0.2%	0.2%
Total	•	Count	663	939	1602
		% within Sample Type	100.0%	100.0%	100.0%

	Current age ranges	for all children li	iving at home		
			Sample Type		
			Nonprobability	Probability	Total
G2a Current age ranges for all children living at home ^a	G2a_1 2 years old and	Count	39	56	95
	younger	% within sample	20.2%	25.3%	
	G2a_2 3-4 years old	Count	44	45	89
		% within sample	22.8%	20.5%	
	G2a_3 5-10 years old	Count	106	82	188
		% within sample	54.9%	37.1%	
	G2a_4 11-14 years old	Count	62	72	134
		% within sample	32.1%	32.3%	
	G2a_5 15-17 years old	Count	42	60	102
		% within sample	21.8%	27.2%	
Total	1	Count	193	222	415

	G3 Length of residence in Reston									
			Sample	Туре						
			Nonprobability	Probability	Total					
G3 How long have you	1 Less than one year	Count	10	60	70					
lived in Reston?		% within Sample Type	1.6%	5.6%	4.1%					
	2 1 to less than 5 years	Count	76	298	374					
		% within Sample Type	12.1%	28.1%	22.1%					
	3 5 to less than 10 years	Count	82	163	245					
		% within Sample Type	13.1%	15.3%	14.5%					
	4 10 years to less than 25	Count	199	251	450					
	years	% within Sample Type	31.7%	23.6%	26.6%					
	5 25 years or more	Count	261	290	551					
		% within Sample Type	41.6%	27.3%	32.6%					
Total		Count	628	1062	1690					
		% within Sample Type	100.0%	100.0%	100.0%					

	G4 Do you own your home or rent it?									
			Sample	Туре						
			Nonprobability	Probability	Total					
G4 Do you own your home	1 Own	Count	601	676	1277					
or rent it?		% within Sample Type	88.6%	63.9%	73.6%					
	2 Rent	Count	72	376	448					
		% within Sample Type	10.6%	35.5%	25.8%					
	3 Other (please	Count	5	6	11					
	specify):	% within Sample Type	0.7%	0.6%	0.6%					
Total	Total		678	1058	1736					
		% within Sample Type	100.0%	100.0%	100.0%					

		G5 Marital Statu	S		
			Sample Type		
			Nonprobability	Probability	Total
G5 What is your	1 Married	Count	450	598	1048
marital status?		% within Sample Type	67.1%	57.5%	61.3%
	2 Living as married	Count	19	50	69
		% within Sample Type	2.8%	4.8%	4.0%
	3 Divorced	Count	78	136	214
		% within Sample Type	11.6%	13.1%	12.5%
	4 Widowed	Count	47	83	130
		% within Sample Type	7.0%	8.0%	7.6%
	6 Separated	Count	10	13	23
		% within Sample Type	1.5%	1.3%	1.3%
	7 Single, never been	Count	67	160	227
	married	% within Sample Type	10.0%	15.4%	13.3%
Total	•	Count	671	1040	1711
		% within Sample Type	100.0%	100.0%	100.0%

	G6 (Gender			
			Sample	Sample Type	
			Nonprobability	Probability	Total
G6 How do you describe	1 Male	Count	146	397	543
yourself?		% within Sample Type	21.6%	38.0%	31.5%
	2 Female	Count	508	630	1138
		% within Sample Type	75.0%	60.2%	66.0%
	3 Prefer to provide my own description:	Count	4	1	5
		% within Sample Type	0.6%	0.1%	0.3%
	4 Prefer not to say	Count	19	18	37
		% within Sample Type	2.8%	1.7%	2.1%
Total		Count	677	1046	1723
		% within Sample Type	100.0%	100.0%	100.0%

	G7 Ec	lucation				
			Sample Type			
	Nonprobability Proba					
G7 What is the highest level	1 Some school, but did not	Count	0	5	5	
of education you completed?	finish high school	% within Sample Type	0.0%	0.5%	0.3%	
	2 High school graduate or	Count	6	37	43	
	G.E.D.	% within Sample Type	0.9%	3.6%	2.5%	
	3 Some college, but no degree	Count	43	67	110	
		% within Sample Type	6.4%	6.4%	6.4%	
	4 2-year college degree	Count	16	43	59	
		% within Sample Type	2.4%	4.1%	3.5%	
	5 4-year college degree	Count	179	302	481	
		% within Sample Type	26.7%	29.0%	28.1%	
	6 Some graduate work	Count	72	104	176	
		% within Sample Type	10.7%	10.0%	10.3%	
	7 Masters or professional	Count	276	362	638	
	degree	% within Sample Type	41.2%	34.8%	37.3%	
	8 Advanced graduate work	Count	78	120	198	
	or PhD	% within Sample Type	11.6%	11.5%	11.6%	
Total	•	Count	670	1040	1710	
		% within Sample Type	100.0%	100.0%	100.0%	

		the following bes	Sample		
			Nonprobability	Probability	Total
G8 Which of the	1 Working full-time	Count	297	562	859
following best describes you?		% within Sample Type	44.1%	53.8%	50.0%
	2 Working part-time	Count	44	59	103
		% within Sample Type	6.5%	5.7%	6.0%
	3 Working self- employed	Count	38	39	77
		% within Sample Type	5.6%	3.7%	4.5%
	4 Unemployed	Count	6	22	28
		% within Sample Type	0.9%	2.1%	1.6%
	5 Homemaker or stay-at-home parent	Count	29	42	7
		% within Sample Type	4.3%	4.0%	4.1%
	6 Retired	Count	245	291	53
		% within Sample Type	36.4%	27.9%	31.2%
	7 Student	Count	2	12	1
		% within Sample Type	0.3%	1.1%	0.8%
	8 Disabled	Count	7	13	2
		% within Sample Type	1.0%	1.2%	1.2%
	9 Other (please	Count	6	4	1
	describe):	% within Sample Type	0.9%	0.4%	0.6%
Total		Count	674	1044	171
		% within Sample Type	100.0%	100.0%	100.0%

	G8a ls yo	our job located in	Reston?		
			Sample	Туре	
			Nonprobability	Probability	Total
G8a Is your job located	1 Yes	Count	162	182	344
in Reston?		% within Sample Type	43.1%	27.9%	33.5%
	2 No, my job is somewhere else	Count	174	410	584
		% within Sample Type	46.3%	62.9%	56.8%
	3 I telecommute/work remotely	Count	32	38	70
		% within Sample Type	8.5%	5.8%	6.8%
	4 Other (please	Count	8	22	30
	specify):	% within Sample Type	2.1%	3.4%	2.9%
Total		Count	376	652	1028
		% within Sample Type	100.0%	100.0%	100.0%

G9 Do you or anyon	e in your h	ousehold own comme	ercial or rental pro	operty in Res	ton?
			Sample 1	Гуре	
			Nonprobability	Probability	Total
G9 Do you or anyone in your	1 Yes	Count	50	41	91
household own commercial or rental property in Reston?		% within Sample Type	7.4%	3.9%	5.3%
	2 No	Count	627	1013	1640
		% within Sample Type	92.6%	96.1%	94.7%
Total		Count	677	1054	1731
		% within Sample Type	100.0%	100.0%	100.0%

G10 Do you or anyor	ne in your h	ousehold own or ope	rate a business le	ocated in Res	ston?
			Sample 1	уре	
			Nonprobability	Probability	Total
G10 Do you or anyone in your	1 Yes	Count	64	66	130
0 Do you or anyone in your usehold own or operate a siness located in Reston?		% within Sample Type	9.4%	6.3%	7.5%
	iness located in Reston?	Count	614	982	1596
		% within Sample Type	90.6%	93.7%	92.5%
Total		Count	678	1048	1726
		% within Sample Type	100.0%	100.0%	100.0%

G10a Are you aware tha		yees may use RCC fac e not Reston residents?		nt rates eve	n if they
			Sample	Туре	
			Nonprobability	Probability	Total
G10a Are you aware that your	1 Yes	Count	30	21	51
employees may use RCC facilities at resident rates even if they are not Reston		% within Sample Type	47.6%	35.0%	41.5%
residents?	2 No	Count	33	39	72
		% within Sample Type	52.4%	65.0%	58.5%
Total		Count	63	60	123
		% within Sample Type	100.0%	100.0%	100.0%

G11 Is En	glish the lan	guage primarily spoke	n in your house	hold?	
			Sample	Туре	
			Nonprobability	Probability	Total
G11 Is English the language	1 Yes	Count	660	965	1625
primarily spoken in your household?		% within Sample Type	96.6%	91.6%	93.6%
	2 No	Count	23	88	111
		% within Sample Type	3.4%	8.4%	6.4%
Total		Count	683	1053	1736
		% within Sample Type	100.0%	100.0%	100.0%

G12 Do y	ou consider	yourself to be of Hispa	anic or Latinx or	igin?	
			Sample	Туре	
			Nonprobability	Probability	Total
G12 Do you consider yourself	1 Yes	Count	17	55	72
to be of Hispanic or Latinx origin?		% within Sample Type	2.6%	5.5%	4.4%
2 No		Count	628	954	1582
		% within Sample Type	97.4%	94.5%	95.6%
Total	1	Count	645	1009	1654
		% within Sample Type	100.0%	100.0%	100.0%

	Race/	Ethnicity			
			Sample	Туре	
			Nonprobability	Probability	Total
G13 With which of the	G13_1 White	Count	533	783	1316
following racial or ethnic		% within sample	79.8%	75.6%	
categories do you identify ^a	G13_2 Black or African	Count	32	73	105
	American	% within sample	4.8%	7.1%	
	G13_3 Southeast/East	Count	25	49	74
	Asian or Pacific Islander	% within sample	3.7%	4.8%	
	G13_4 South Asian	Count	14	53	67
		% within sample	2.1%	5.1%	
	G13_5 Middle	Count	10	10	20
	Eastern/Arabic	% within sample	1.5%	1.0%	
	G13_6 American Indian or	Count	5	4	9
	Alaska Native	% within sample	0.7%	0.4%	
	G13_7 Not listed	Count	18	14	32
		% within sample	2.7%	1.3%	
	G13_8 Prefer not to say	Count	62	65	127
		% within sample	9.3%	6.3%	
Total		Count	668	1035	1703

	OT4 Annual	household inco	Sample	Type	
			Nonprobability	Probability	Total
G14 What is your annual	1 Less than \$15,000	Count	6	33	39
household income? That would be before taxes and		% within Sample Type	1.3%	4.1%	3.1%
other deductions.	2 \$15,000 to \$34,999	Count	14	36	50
		% within Sample Type	3.0%	4.4%	3.9%
	3 \$35,000 to \$49,999	Count	20	26	46
		% within Sample Type	4.3%	3.2%	3.6%
	4 \$50,000 to \$74,999	Count	55	104	159
		% within Sample Type	11.8%	12.8%	12.5%
	5 \$75,000 to \$99,999	Count	63	118	18′
		% within Sample Type	13.5%	14.6%	14.2%
	6 \$100,000 to \$149,999	Count	110	177	287
		% within Sample Type	23.7%	21.9%	22.5%
	7 \$150,000 and higher	Count	197	316	513
		% within Sample Type	42.4%	39.0%	40.2%
Total	·	Count	465	810	1275
		% within Sample Type	100.0%	100.0%	100.0%

Appendix C:

Weighted Probability Cross-tabulations by Select Demographics

Cross-tabulation tables count survey cases in categories defined by two variables simultaneously. For example, how many respondents aged 18-29 have heard of RCC? These cross-tabulation tables allow the reader to compare the responses of different demographic groups. This appendix compares the survey questions by age, zip code, homeownership status, length of residence in Reston, and the presence of children in the home.

In these tables, the percentages reflect percent within each demographic affiliation that selected the corresponding answer. For example, 66% of respondents aged 18-29 have heard of RCC. In contrast, 99% of respondents aged 65 and older have heard of RCC. When the difference between groups for a given variable is statistically significant, those rows are formatted in bold.

When reading these tables, it is important to note the distinction between blank cells and cells with "0" counts. The weighted n in some cells in the table can be less than 1. When a "0" count is shown, that indicates the weighted n has been rounded down to zero. When a cell is blank, there are no cases at all in that cell. The "w%" column indicates the weighted percentage of respondents who answered a particular way, within categories displayed across the top of the table.

The data presented in these tables are based on responses from the probability sample only. The data have been weighted with base weights and post-stratification weights.

							Age				
			8-29		30-39		0-49		0-64		d above
		wN	w%	wN	w%	wN	w%	wN	w%	wN	w%
Have you ever heard of	1 Yes	47	66.0%	142	88.6%	116	93.6%	266	96.7%	331	99.1%
Reston Community Center?	2 No	24	34.0%	18	11.4%	8	6.4%	9	3.3%	3	0.9%
Total		71	100.0%	161	100.0%	124	100.0%	275	100.0%	334	100.0%
How familiar are you with	1 Very familiar	7	15.3%	15	10.6%	31	26.8%	55	21.0%	115	34.8%
the programs of Reston	2 Somewhat familiar	19	43.5%	79	57.2%	63	54.2%	172	65.4%	186	56.6%
Community Center?	with the programs										
	3 Not at all familiar	18	41.2%	45	32.2%	22	19.0%	36	13.6%	28	8.6%
	with the programs		100.00/	100	100.00/		100.004	0.50	100.004	220	100.00/
Total		44	100.0%	139	100.0%	115	100.0%	263	100.0%	329	100.0%
How important would you	1 Very important	10	23.2%	42	34.0%	41	39.5%	127	51.0%	170	54.2%
say that RCC is to the overall quality of life in	2 Somewhat important	30	70.4%	56	45.3%	41	39.4%	92	36.8%	114	36.5%
Reston?	3 Not very important	1 2	<u>1.6%</u> 4.8%	14	11.3%	18	17.6% 3.5%	24	9.7%	21 8	6.9%
Total	4 Not at all important	43	4.8% 100.0%	12 124	9.4%	4 104	3.5% 100.0%	6 249	2.5%	8 313	2.4% 100.0%
In your opinion, does RCC	1 Yes	35	94.3%	92	81.7%	81	84.5%	249	91.4%	269	93.2%
make Reston a more						_					
attractive place to live?	2 No	2	5.7%	21	18.3%	15	15.5%	21	8.6%	20	6.8%
Total		37	100.0%	113	100.0%	96	100.0%	244	100.0%	289	100.0%
In your opinion, does RCC	1 Yes	14	76.7%	34	56.4%	29	53.5%	111	78.8%	160	86.0%
make Reston a more											
attractive place for a	2 No	4	23.3%	26	43.6%	25	46.5%	30	21.2%	26	14.0%
business to locate?											
Total		19	100.0%	60	100.0%	55	100.0%	141	100.0%	185	100.0%
In the past 12 months,	1 Yes	18	38.5%	63	44.3%	57	51.6%	145	55.7%	200	62.9%
have you and/or a											
household member											
attended a performance,	2 No	29	61.5%	79	55.7%	53	48.4%	116	44.3%	118	37.1%
class, workshop, or event											
at RCC or RCC-sponsored event ?											
Total		47	100.0%	141	100.0%	110	100.0%	261	100.0%	317	100.0%
Total		4/	100.0%	141	100.0%	110	100.0%	201	100.0%	517	100.0%

							Age				
		1	8-29	3	0-39	4	0-49	5	0-64	65 an	d above
		wN	w%	wN	w%	wN	w%	wN	w%	wN	w%
These days, about how often	1 Multiple times a week			1	1.5%	8	13.6%	11	7.5%	26	13.1%
do you or other members of	2 About once a week	1	4.3%	4	6.6%	2	3.5%	18	13.3%	22	10.9%
your household participate	3 A few times a month			12	19.5%	4	7.8%	24	17.4%	35	17.6%
in RCC programs or	4 Only occasionally	15	95.7%	44	72.3%	43	75.1%	86	61.8%	116	58.4%
services?											
Total		16	100.0%	61	100.0%	57	100.0%	139	100.0%	198	100.0%
Do not use RCC because too	0 Not selected	2	32.8%	12	57.8%	11	61.2%	10	53.0%	21	68.5%
busy	1 Selected	4	67.2%	9	42.2%	7	38.8%	9	47.0%	10	31.5%
Total		6	100.0%	21	100.0%	18	100.0%	19	100.0%	31	100.0%
Do not use RCC because too	0 Not selected	4	67.2%	21	96.8%	16	88.8%	18	93.9%	29	95.2%
expensive	1 Selected	2	32.8%	1	3.2%	2	11.2%	1	6.1%	1	4.8%
Total		6	100.0%	21	100.0%	18	100.0%	19	100.0%	31	100.0%
Do not use RCC because	0 Not selected	6	100.0%	12	57.7%	16	85.6%	17	88.5%	25	83.3%
programs offered at	1 Selected			9	42.3%	3	14.4%	2	11.5%	5	16.7%
inconvenient times											
Total		6	100.0%	21	100.0%	18	100.0%	19	100.0%	31	100.0%
Do not use RCC because	0 Not selected	6	100.0%	17	80.6%	18	100.0%	19	100.0%	30	96.9%
inconvenient location	1 Selected			4	19.4%					1	3.1%
Total		6	100.0%	21	100.0%	18	100.0%	19	100.0%	31	100.0%
Do not use RCC because	0 Not selected	6	100.0%	21	100.0%	16	88.8%	19	100.0%	27	87.6%
lack of transportation	1 Selected					2	11.2%			4	12.4%
Total		6	100.0%	21	100.0%	18	100.0%	19	100.0%	31	100.0%
Do not use RCC because	0 Not selected	6	100.0%	21	100.0%	17	93.6%	15	76.6%	26	84.7%
kids have grown	1 Selected					1	6.4%	5	23.4%	5	15.3%
Total		6	100.0%	21	100.0%	18	100.0%	19	100.0%	31	100.0%
Do not use RCC because I	0 Not selected	5	88.3%	14	65.7%	13	70.0%	16	80.8%	25	81.4%
don't know about current	1 Selected	1	11.7%	7	34.3%	5	30.0%	4	19.2%	6	18.6%
programs											
Total		6	100.0%	21	100.0%	18	100.0%	19	100.0%	31	100.0%
Do not use RCC because	0 Not selected	6	100.0%	16	77.4%	14	76.5%	18	94.1%	31	100.0%
just moved to Reston	1 Selected			5	22.6%	4	23.5%	1	5.9%		

							Age				
		1	8-29	3	30-39	4	0-49	5	0-64	65 an	d above
		wN	w%	wN	w%	wN	w%	wN	w%	wN	w%
Total		6	100.0%	21	100.0%	18	100.0%	19	100.0%	31	100.0%
Do not use RCC because not	0 Not selected	6	100.0%	18	83.9%	15	82.4%	14	74.7%	27	87.9%
interested in current	1 Selected			3	16.1%	3	17.6%	5	25.3%	4	12.1%
programs											
Total		6	100.0%	21	100.0%	18	100.0%	19	100.0%	31	100.0%
Do not use RCC because not	0 Not selected	6	100.0%	21	100.0%	17	92.3%	18	92.8%	30	97.7%
interested in	1 Selected					1	7.7%	1	7.2%	1	2.3%
leisure/recreation activities											
Total	•	6	100.0%	21	100.0%	18	100.0%	19	100.0%	31	100.0%
Do not use RCC because	0 Not selected	73	100.0%	162	99.4%	121	97.6%	274	98.2%	327	97.3%
other miscellaneous	1 Selected			1	0.6%	3	2.4%	5	1.8%	9	2.7%
Total		73	100.0%	163	100.0%	124	100.0%	279	100.0%	336	100.0%
Do not use RCC because	0 Not selected	73	100.0%	163	100.0%	123	99.5%	279	100.0	325	96.9%
personal health constraint									%		
or providing care for	1 Selected					1	0.5%			10	3.1%
family member											
Total		73	100.0%	163	100.0%	124	100.0%	279	100.0 %	336	100.0%
Do not use RCC because	0 Not selected	73	100.0%	163	100.0%	123	100.0%	278	100.0%	333	100.0%
tried to attend, but difficulty	1 Selected					1	0.6%	1	0.5%	3	0.7%
signing up/class was											
cancelled											
Total		73	100.0%	163	100.0%	124	100.0%	279	100.0%	336	100.0%
Have you or any member	1 Yes	23	81.2%	50	69.8%	27	49.5%	44	41.7%	53	45.5%
of your family ever	2 No	5	18.8%	21	30.2%	27	50.5%	61	58.3%	63	54.5%
attended a class,											
workshop, or event at											
RCC or an RCC-											
sponsored event?											
Total		29	100.0%	71	100.0%	54	100.0%	105	100.0%	116	100.0%

							Age				
]	8-29	3	30-39	4	0-49	5	0-64	65 an	nd above
		wN	w%	wN	w%	wN	w%	wN	w%	wN	w%
Program type: Rental of space for Reston individuals/organizations	1 Have participated/Currently participate	2	4.2%	16	13.7%	27	26.0%	59	27.1%	54	21.8%
	2 May be interested in participating	35	75.3%	61	50.5%	35	34.2%	67	30.9%	64	25.9%
	3 Not ever interested	9	20.5%	43	35.9%	41	39.9%	91	42.0%	128	52.2%
Total		46	100.0%	120	100.0%	103	100.0%	217	100.0 %	245	100.0%
Program type: Drop-in swim	1 Have participated/Currently participate	2	5.4%	18	13.8%	34	31.2%	71	29.5%	50	18.6%
	2 May be interested in participating	35	79.1%	90	68.9%	54	50.2%	99	41.5%	86	31.8%
	3 Not ever interested	7	15.5%	22	17.3%	20	18.6%	70	29.1%	133	49.5%
Total		45	100.0%	130	100.0%	107	100.0%	239	100.0%	269	100.0%
Program type: Learn-to- swim lessons	1 Have participated/Currently participate	1	2.7%	17	12.5%	30	27.9%	58	24.8%	14	5.6%
	2 May be interested in participating	21	55.6%	63	46.4%	29	27.0%	46	20.0%	38	14.6%
	3 Not ever interested	16	41.7%	56	41.1%	49	45.2%	128	55.2%	206	79.7%
Total		38	100.0%	136	100.0%	108	100.0%	232	100.0%	258	100.0%
Program type: Water- based fitness offerings	1 Have participated/Currently participate			2	1.5%	9	8.2%	30	13.4%	34	12.9%
	2 May be interested in participating	31	67.4%	74	57.5%	58	54.5%	135	59.5%	115	43.2%
	3 Not ever interested	15	32.6%	53	41.0%	40	37.3%	62	27.2%	117	43.9%
Total		46	100.0%	129	100.0%	107	100.0%	226	100.0%	266	100.0%

							Age				
		1	8-29	3	30-39	4	-0-49	5	0-64	65 an	d above
		wN	w%	wN	w%	wN	w%	wN	w%	wN	w%
Program type: Arts	1 Have	1	3.2%	7	5.4%	27	23.7%	50	21.2%	42	16.3%
education	participated/Currently										
	participate										
	2 May be interested in	24	54.5%	88	64.8%	69	61.6%	137	58.5%	111	43.2%
	participating										
	3 Not ever interested	18	42.4%	40	29.7%	17	14.7%	47	20.3%	104	40.5%
Total		44	100.0%	136	100.0%	113	100.0%	234	100.0%	257	100.0%
Program type: Community	1 Have	10	21.6%	44	32.8%	42	37.6%	106	44.2%	127	45.4%
events	participated/Currently										
	participate										
	2 May be interested in	35	75.4%	75	56.7%	59	53.0%	115	47.9%	134	47.7%
	participating										
	3 Not ever interested	1	2.9%	14	10.5%	11	9.5%	19	8.0%	19	6.9%
Total		47	100.0%	133	100.0%	112	100.0%	241	100.0%	280	100.0%
Program type:	1 Have	1	3.9%	15	11.4%	26	23.8%	79	33.6%	123	44.2%
Professional artist series at	participated/Currently										
CenterStage	participate										
	2 May be interested in	26	67.5%	71	54.8%	64	57.6%	117	49.3%	114	41.1%
	participating										
	3 Not ever interested	11	28.5%	44	33.8%	21	18.6%	41	17.2%	41	14.7%
Total		38	100.0%	130	100.0%	111	100.0%	237	100.0%	278	100.0%
Program type: Youth/teen	1 Have	2	5.0%	9	7.5%	24	21.6%	43	19.2%	15	6.3%
	participated/Currently										
	participate										
	2 May be interested in	12	32.2%	34	28.5%	39	35.4%	22	9.9%	13	5.4%
	participating										
	3 Not ever interested	24	62.8%	77	64.0%	48	43.1%	160	70.9%	208	88.3%
Total		38	100.0%	120	100.0%	110	100.0%	225	100.0%	235	100.0%
Program type: Lifelong	1 Have	1	3.1%	4	3.4%	7	6.1%	36	16.3%	82	30.2%
learning	participated/Currently										
	participate										

							Age				
		1	8-29	3	30-39	4	0-49	5	0-64	65 an	d above
		wN	w%	wN	w%	wN	w%	wN	w%	wN	w%
	2 May be interested in	33	74.2%	96	75.3%	79	72.0%	140	63.4%	140	51.7%
	participating										
	3 Not ever interested	10	22.7%	27	21.3%	24	21.9%	45	20.3%	49	18.1%
Total		45	100.0%	127	100.0%	110	100.0%	220	100.0%	272	100.0%
Program type: Land-based	1 Have	2	4.5%	16	12.4%	14	13.0%	36	16.0%	65	24.9%
fitness/wellness	participated/Currently										
	participate										
	2 May be interested in	31	72.0%	90	69.0%	73	70.2%	143	63.0%	129	49.3%
	participating										
	3 Not ever interested	10	23.6%	24	18.6%	17	16.8%	47	20.9%	68	25.8%
Total	1	43	100.0%	131	100.0%	104	100.0%	227	100.0%	262	100.0%
Program type:	1 Have			3	2.9%	6	6.3%	21	10.8%	26	12.4%
Collaboration and	participated/Currently										
outreach	participate										
	2 May be interested in	33	79.0%	74	62.4%	56	60.1%	119	60.5%	94	44.9%
	participating										
	3 Not ever interested	9	21.0%	41	34.8%	31	33.5%	57	28.8%	89	42.7%
Total	1	42	100.0%	119	100.0%	93	100.0%	196	100.0%	208	100.0%
Program type: Trips and	1 Have			2	1.7%	5	4.5%	15	7.1%	67	25.0%
tours	participated/Currently										
	participate										
	2 May be interested in	24	58.1%	64	51.4%	57	55.0%	148	68.0%	155	57.5%
	participating		44.00/		1- 0.0 <i>i</i>		40.407				1
	3 Not ever interested	17	41.9%	59	47.0%	42	40.4%	54	24.9%	47	17.5%
Total		41	100.0%	125	100.0%	104	100.0%	218	100.0%	269	100.0%
How often would you like to	1 Regularly	3	7.7%	28	21.0%	28	25.7%	63	25.2%	106	34.8%
participate in RCC programs	2 Occasionally	22	51.6%	60	44.7%	43	40.0%	99	39.6%	93	30.5%
and activities?	3 A few times a year	9	20.4%	34	25.1%	31	28.8%	66	26.3%	70	22.9%
	4 No current interest in participating	9	20.3%	12	9.1%	6	5.5%	22	8.9%	36	11.9%
Total		43	100.0%	133	100.0%	107	100.0%	249	100.0%	306	100.0%

							Age				
		1	8-29	3	30-39	4	0-49	50-64		65 an	d above
		wN	w%	wN	w%	wN	w%	wN	w%	wN	w%
Would you like to	1 Yes	38	85.4%	110	78.7%	89	79.4%	210	78.5%	222	70.2%
participate in RCC											
programs/activities more	2 No	7	14.6%	30	21.3%	23	20.6%	57	21.5%	94	29.8%
than you currently do, either	2110	/	14.070	50	21.370	25	20.070	57	21.370	74	27.070
now, or in the future?											
Total		45	100.0%	140	100.0%	113	100.0%	268	100.0%	316	100.0%
To what extent is the	1 (1) Not at all a barrier	11	26.7%	32	35.1%	37	43.0%	99	53.6%	103	52.8%
following item a barrier to	2 (2)	15	37.7%	23	25.4%	16	18.3%	32	17.2%	35	17.9%
participation in RCC	3 (3)	2	4.8%	15	16.4%	12	14.2%	22	11.9%	34	17.5%
programs: Cost/too	4 (4)	7	18.0%	14	15.2%	14	16.5%	13	7.1%	17	8.7%
expensive?	5 (5) Significant barrier	5	12.8%	7	8.0%	7	8.0%	19	10.2%	6	3.1%
Total		39	100.0%	92	100.0%	86	100.0%	185	100.0%	195	100.0%
To what extent is the	1 (1) Not at all a barrier	36	90.1%	92	93.0%	80	91.2%	175	94.6%	163	82.8%
following item a barrier to	2 (2)	1	1.7%	6	5.8%	1	0.7%	3	1.9%	12	6.3%
participation in RCC	3 (3)	1	1.7%			2	2.8%	2	0.8%	14	6.9%
programs: Lack of	4 (4)	2	4.8%	1	1.3%	2	2.3%	1	0.5%	1	0.7%
transportation?	5 (5) Significant barrier	1	1.7%			3	3.1%	4	2.2%	6	3.3%
Total		40	100.0%	99	100.0%	88	100.0%	186	100.0%	197	100.0%
To what extent is the	1 (1) Not at all a barrier	27	75.2%	65	65.3%	60	70.1%	138	74.7%	152	76.9%
following item a barrier to	2 (2)	5	14.9%	14	13.9%	11	12.6%	21	11.6%	17	8.6%
participation in RCC	3 (3)	3	7.3%	8	8.5%	11	13.3%	13	7.1%	11	5.8%
programs: Locations of	4 (4)	0	0.6%	7	7.5%	3	3.2%	3	1.5%	11	5.5%
programming too far/not	5 (5) Significant barrier	1	1.9%	5	4.9%	1	0.8%	10	5.1%	6	3.2%
convenient?	-										
Total		36	100.0%	99	100.0%	85	100.0%	185	100.0%	197	100.0%
To what extent is the	1 (1) Not at all a barrier	17	43.8%	41	44.2%	32	38.3%	65	37.5%	88	48.5%
following item a barrier to	2 (2)	5	13.5%	21	22.7%	15	17.8%	41	23.5%	35	19.0%
participation in RCC	3 (3)	10	26.0%	21	22.5%	25	30.7%	41	23.6%	42	23.2%
programs: Duration of	4 (4)	3	6.9%	7	8.1%	7	8.3%	22	12.4%	8	4.5%
commitment?	5 (5) Significant barrier	4	9.9%	2	2.4%	4	4.9%	5	3.1%	9	4.8%
Total		39	100.0%	92	100.0%	82	100.0%	174	100.0%	182	100.0%
	1 (1) Not at all a barrier	2	5.1%	11	9.9%	8	9.2%	13	6.4%	50	26.0%

							Age				
		1	8-29	3	0-39	4	0-49	5	0-64	65 an	d above
		wN	w%	wN	w%	wN	w%	wN	w%	wN	w%
To what extent is the	2 (2)	6	14.4%	5	4.8%	9	10.8%	27	13.5%	30	15.7%
following item a barrier to	3 (3)	14	35.9%	31	28.9%	21	25.2%	40	20.4%	45	23.3%
participation in RCC	4 (4)	7	17.6%	27	25.4%	19	22.3%	44	22.2%	32	16.5%
programs: Not enough	5 (5) Significant barrier	11	27.0%	33	31.0%	27	32.4%	75	37.6%	36	18.6%
time/too busy?											
Total		40	100.0%	107	100.0%	84	100.0%	198	100.0%	192	100.0%
To what extent is the	1 (1) Not at all a barrier	8	25.1%	7	9.0%	12	15.8%	24	15.1%	63	36.0%
following item a barrier to	2 (2)	11	33.0%	7	9.3%	12	15.3%	24	15.2%	37	21.1%
participation in RCC	3 (3)	10	30.0%	18	22.6%	21	27.9%	49	30.2%	37	21.0%
programs: Current	4 (4)	2	6.2%	22	27.1%	15	20.1%	26	16.2%	22	12.4%
programs are scheduled at	5 (5) Significant barrier	2	5.7%	26	32.0%	16	20.8%	38	23.3%	16	9.4%
inconvenient times?											
Total	1	33	100.0%	80	100.0%	77	100.0%	161	100.0%	174	100.0%
To what extent is the	1 (1) Not at all a barrier	18	56.9%	37	51.7%	33	57.4%	47	43.8%	83	61.1%
following item a barrier to	2 (2)	8	26.6%	10	14.1%	8	13.6%	19	17.9%	21	15.7%
participation in RCC	3 (3)	4	12.7%	16	22.4%	9	16.2%	20	18.6%	15	11.1%
programs: Program schedule	4 (4)			3	4.7%	4	7.1%	11	10.3%	11	8.0%
is inconsistent?	5 (5) Significant barrier	1	3.8%	5	7.0%	3	5.6%	10	9.3%	6	4.1%
Total		31	100.0%	72	100.0%	57	100.0%	107	100.0%	136	100.0%
To what extent is the	1 (1) Not at all a barrier	20	57.0%	47	63.1%	48	75.3%	91	68.3%	91	62.9%
following item a barrier to	2 (2)	10	29.4%	11	15.1%	9	14.4%	17	12.8%	15	10.4%
participation in RCC	3 (3)	2	4.7%	5	7.2%	2	3.2%	10	7.3%	19	13.5%
programs:	4 (4)	3	8.3%	11	14.5%	2	2.8%	3	2.1%	5	3.4%
Classes/programs that I	5 (5) Significant barrier	0	0.6%			3	4.2%	13	9.6%	14	9.7%
want to take overlap?											
Total	I	35	100.0%	74	100.0%	64	100.0%	133	100.0%	144	100.0%
To what extent is the	1 (1) Not at all a barrier	9	23.3%	20	19.1%	27	32.6%	49	28.0%	70	39.8%
following item a barrier to	2 (2)	8	20.5%	12	11.7%	10	11.9%	27	15.7%	30	16.9%
participation in RCC	3 (3)	1	1.7%	16	15.2%	17	20.2%	35	20.2%	35	20.2%
programs: Lack of	4 (4)	8	18.8%	40	37.7%	9	10.9%	24	13.9%	21	11.7%
awareness for existing	5 (5) Significant barrier	14	35.7%	17	16.4%	20	24.4%	39	22.3%	20	11.3%
programs?											

							Age				
		1	8-29		30-39	4	0-49	5	0-64	65 an	d above
		wN	w%	wN	w%	wN	w%	wN	w%	wN	w%
Total		40	100.0%	105	100.0%	84	100.0%	174	100.0%	175	100.0%
To what extent is the	1 (1) Not at all a barrier	16	55.2%	50	68.1%	49	67.0%	89	59.4%	116	69.1%
following item a barrier to	2 (2)	8	27.4%	14	19.6%	11	15.3%	18	12.4%	22	13.1%
participation in RCC	3 (3)	4	14.1%	5	6.2%	7	9.6%	14	9.6%	14	8.4%
programs: Difficulty with	4 (4)	1	3.3%	1	1.9%	2	2.8%	14	9.3%	6	3.7%
registration?	5 (5) Significant barrier			3	4.3%	4	5.3%	14	9.3%	10	5.8%
Total		29	100.0%	74	100.0%	73	100.0%	149	100.0%	168	100.0%
To what extent is the	1 (1) Not at all a barrier	10	35.1%	33	55.8%	30	51.6%	54	50.1%	70	50.2%
following item a barrier to	2 (2)	8	28.7%	13	21.4%	12	19.6%	26	23.7%	22	15.7%
participation in RCC	3 (3)	8	29.4%	3	4.3%	10	17.1%	14	12.7%	19	13.4%
programs: Classes/programs	4 (4)	2	6.1%	3	4.3%	6	9.5%	5	4.4%	10	7.2%
always full?	5 (5) Significant barrier	0	0.8%	8	14.2%	1	2.2%	10	9.1%	19	13.5%
Total		27	100.0%	59	100.0%	59	100.0%	108	100.0%	139	100.0%
To what extent is the	1 (1) Not at all a barrier	1	7.7%	4	31.2%	9	62.6%	3	21.9%	15	48.0%
following item a barrier to	2 (2)					1	7.8%	1	7.3%	1	1.9%
participation in RCC	3 (3)	1	12.5%	1	5.7%			0	1.2%	1	4.4%
programs: Something else?	4 (4)			1	7.5%	1	4.0%	3	19.2%	2	7.4%
	5 (5) Significant barrier	6	79.8%	7	55.6%	4	25.7%	8	50.4%	12	38.2%
Total		8	100.0%	12	100.0%	15	100.0%	16	100.0%	31	100.0%
Do existing recreational and	1 Definitely	11	26.1%	14	12.7%	10	9.5%	41	18.6%	50	18.8%
cultural facilities in Reston	2 Probably	17	41.6%	61	54.2%	58	58.4%	128	57.9%	162	61.0%
meet current demand?	3 Probably not	12	28.5%	27	23.8%	26	26.0%	43	19.3%	47	17.8%
	4 Definitely not	2	3.9%	10	9.3%	6	6.0%	9	4.2%	6	2.3%
Total		42	100.0%	112	100.0%	100	100.0%	222	100.0%	265	100.0%
Have you experienced any	1 No, I haven't had	13	72.6%	37	54.1%	34	48.6%	90	60.0%	127	61.3%
difficulty trying to sign up	difficulty signing up for										
for RCC programs/use RCC	programs										
facilities?	2 Yes, I have had	3	16.6%	28	41.9%	33	47.6%	55	36.3%	74	35.4%
	difficulty when I tried to										
	sign up										

							Age				
		1	8-29	3	30-39	4	0-49	5	0-64	65 an	d above
		wN	w%	wN	w%	wN	w%	wN	w%	wN	w%
	3 I didn't even try to sign	2	10.8%	3	4.0%	3	3.7%	6	3.7%	7	3.2%
	up because of expected										
	demand										
Total		18	100.0%	68	100.0%	70	100.0%	150	100.0%	208	100.0%
How important is it to you	1 Very important	10	24.5%	35	30.7%	36	38.9%	82	34.3%	92	30.9%
that RCC continues to	2 Important	10	24.5%	39	34.0%	27	29.2%	87	36.8%	111	37.4%
update existing facilities and	3 Somewhat Important	10	23.4%	27	23.3%	17	19.1%	34	14.4%	44	14.9%
carry out renovations?	4 Slightly important	10	23.6%	4	3.3%	11	11.9%	16	6.8%	27	9.2%
	5 Not at all important	2	4.0%	10	8.6%	1	0.9%	18	7.7%	22	7.6%
Total		41	100.0%	115	100.0%	91	100.0%	238	100.0%	296	100.0%
How interested would you	1 Very interested	14	29.3%	50	36.6%	29	25.0%	92	35.3%	73	23.2%
be in Reston having a larger	2 Interested	14	31.0%	23	16.5%	23	19.6%	36	13.6%	79	25.1%
venue in which to see music,	3 Somewhat interested	8	17.2%	20	14.2%	23	19.8%	59	22.5%	59	18.9%
dance, film screenings, or	4 Slightly interested	4	7.5%	19	13.9%	19	16.1%	26	9.9%	41	13.0%
other types of performances	5 Not at all interested	6	13.3%	9	6.6%	10	8.3%	29	11.0%	32	10.3%
that require a big stage to	6 I think RCC's existing	1	1.7%	17	12.2%	13	11.2%	20	7.7%	30	9.5%
host?	facilities are sufficient										
Total		47	100.0%	138	100.0%	115	100.0%	261	100.0%	314	100.0%
If an arts venue is built by a	1 Very supportive	16	41.2%	55	47.1%	33	30.2%	100	42.3%	90	31.7%
developer, do you support	2 Supportive	13	32.1%	30	25.7%	35	32.4%	74	31.1%	105	36.7%
RCC operating the venue on	3 Somewhat supportive	8	19.5%	17	14.5%	22	19.9%	30	12.6%	30	10.5%
behalf of the community?	4 Slightly supportive	1	1.7%	7	6.0%	6	5.5%	14	6.0%	22	7.8%
	5 Not at all supportive	2	5.5%	8	6.8%	13	12.0%	19	8.0%	38	13.3%
Total		40	100.0%	117	100.0%	109	100.0%	237	100.0%	285	100.0%
Do you support RCC	1 Very supportive	2	5.4%	16	13.1%	11	10.0%	40	17.4%	46	16.2%
financing the building of a	2 Supportive	13	36.0%	33	27.9%	23	21.8%	58	25.5%	62	22.1%
new arts venue by means of	3 Somewhat supportive	4	10.4%	24	19.9%	17	15.5%	33	14.6%	62	21.8%
a bond issue?	4 Slightly supportive	4	10.3%	17	14.3%	17	15.6%	26	11.3%	28	10.0%
	5 Not at all supportive	13	38.0%	30	24.8%	40	37.1%	71	31.2%	85	29.9%
Total		35	100.0%	120	100.0%	107	100.0%	229	100.0%	282	100.0%
	1 Yes	7	16.0%	36	25.6%	54	46.7%	132	49.2%	179	55.8%

							Age				
		1	8-29	3	30-39	4	0-49	5	0-64	65 an	d above
		wN	w%	wN	w%	wN	w%	wN	w%	wN	w%
Before today, were you	2 No	39	84.0%	105	74.4%	61	53.3%	136	50.8%	141	44.2%
aware that RCC is											
supported through this											
property tax?											
Total		47	100.0%	141	100.0%	115	100.0%	268	100.0%	320	100.0%
If more tax money was	1 Increase the	10	22.3%	53	42.2%	36	35.4%	65	31.0%	66	28.1%
available to RCC due to new	number/types of										
revenue, which of the	programs										
following statements comes	2 Increase accessibility	20	45.9%	44	34.7%	20	22.7%	56	27.1%	96	39.8%
closest to your view? RCC	to programming by										
should	lowering prices/fees										
	3 Add features to	13	30.5%	20	16.1%	22	21.2%	62	29.8%	49	20.7%
	programs and facilities										
	4 Other miscellaneous			2	1.8%	6	6.1%	6	2.9%	9	3.7%
	6 Combination of			1	0.9%	1	0.6%	3	1.7%	1	0.4%
	choices 1 through 3										
	7 Lower property taxes,			5	3.6%	5	5.3%	7	3.6%	8	3.3%
	get rid of special district										
	tax, return funds to										
	taxpayers										
	8 Maintenance of current					3	2.7%	4	2.0%	2	0.8%
	facilities										
	9 Build new/additional	1	1.3%	1	1.1%	1	1.0%	1	0.3%	5	2.0%
	facility										
Total		44	100.0%	126	100.0%	92	100.0%	204	100.0%	235	100.0%
Do you support an income-	1 Very supportive	24	53.7%	93	70.1%	59	53.0%	139	56.0%	154	50.5%
based fee waiver program to	2 Supportive	6	14.3%	21	15.5%	27	24.0%	61	24.4%	83	27.3%
help people with limited	3 Somewhat supportive	7	16.0%	8	5.7%	9	8.1%	31	12.3%	39	12.7%
means participate in RCC	4 Slightly supportive	6	14.6%	8	5.8%	11	9.7%	13	5.1%	15	5.0%
programming?	5 Not at all supportive	1	1.5%	4	2.8%	6	5.2%	5	2.2%	14	4.5%
Total		45	100.0%	132	100.0%	111	100.0%	249	100.0%	304	100.0%
Regularly use Facebook	0 Not selected	13	28.6%	52	36.9%	48	41.0%	114	42.7%	220	67.8%

							Age				
		1	8-29	3	0-39	4	0-49	5	0-64	65 an	d above
		wN	w%	wN	w%	wN	w%	wN	w%	wN	w%
	1 Selected	34	71.4%	88	63.1%	69	59.0%	153	57.3%	105	32.2%
Total		47	100.0%	140	100.0%	116	100.0%	267	100.0%	325	100.0%
Regularly use Twitter	0 Not selected	34	72.6%	112	79.9%	91	78.5%	221	82.7%	304	93.4%
	1 Selected	13	27.4%	28	20.1%	25	21.5%	46	17.3%	21	6.6%
Total		47	100.0%	140	100.0%	116	100.0%	267	100.0%	325	100.0%
Regularly use Instagram	0 Not selected	21	45.5%	69	49.2%	76	65.6%	201	75.4%	298	91.7%
	1 Selected	26	54.5%	71	50.8%	40	34.4%	66	24.6%	27	8.3%
Total		47	100.0%	140	100.0%	116	100.0%	267	100.0%	325	100.0%
Regularly use ListServ or	0 Not selected	41	86.3%	109	77.8%	82	70.5%	207	77.4%	275	84.8%
Opt-in electronic groups	1 Selected	6	13.7%	31	22.2%	34	29.5%	60	22.6%	49	15.2%
Total		47	100.0%	140	100.0%	116	100.0%	267	100.0%	325	100.0%
Regularly use broadcast	0 Not selected	41	87.5%	104	74.0%	68	58.2%	110	41.3%	81	25.0%
television	1 Selected	6	12.5%	36	26.0%	49	41.8%	157	58.7%	244	75.0%
Total		47	100.0%	140	100.0%	116	100.0%	267	100.0%	325	100.0%
Regularly use streaming	0 Not selected	21	44.0%	71	50.6%	63	54.2%	161	60.2%	251	77.2%
television	1 Selected	26	56.0%	69	49.4%	53	45.8%	106	39.8%	74	22.8%
Total		47	100.0%	140	100.0%	116	100.0%	267	100.0%	325	100.0%
Regularly use print	0 Not selected	37	78.1%	118	84.1%	69	59.9%	139	52.1%	92	28.2%
journalism	1 Selected	10	21.9%	22	15.9%	47	40.1%	128	47.9%	233	71.8%
Total		47	100.0%	140	100.0%	116	100.0%	267	100.0%	325	100.0%
Regularly use online	0 Not selected	19	41.4%	49	34.6%	29	25.2%	83	30.9%	149	46.0%
journalism	1 Selected	28	58.6%	92	65.4%	87	74.8%	184	69.1%	175	54.0%
Total		47	100.0%	140	100.0%	116	100.0%	267	100.0%	325	100.0%
Regularly use radio	0 Not selected	28	59.0%	82	58.4%	56	48.4%	107	40.1%	155	47.7%
	1 Selected	19	41.0%	58	41.6%	60	51.6%	160	59.9%	170	52.3%
Total		47	100.0%	140	100.0%	116	100.0%	267	100.0%	325	100.0%
Regularly use other	0 Not selected	73	100.0%	163	100.0%	123	99.4%	278	100.0%	332	99.0%
miscellaneous	1 Selected			1	0.4%	1	0.6%	1	.03%	4	1.1%
Total		73	100.0%	163	100.0%	124	100.0%	279	100.0%	336	100.0%
Regularly use non-media	0 Not selected	73	100.0%	159	97.4%	124	100.0%	278	99.7%	332	98.9%
activity/source	1 Selected			4	2.6%			1	0.3%	4	1.1%

							Age				
		1	8-29	3	80-39	4	0-49	5	0-64	65 an	d above
		wN	w%	wN	w%	wN	w%	wN	w%	wN	w%
Total		73	100.0%	163	100.0%	124	100.0%	279	100.0%	336	100.0%
Regularly use local	0 Not selected	73	100.0%	163	100.0%	123	99.4%	279	100.0%	332	99.0%
publications	1 Selected					1	0.6%			3	1.0%
Total		73	100.0%	163	100.0%	124	100.0%	279	100.0%	336	100.0%
Regularly use email	0 Not selected	73	100.0%	163	99.6%	123	99.2%	278	99.5%	329	98.0%
	1 Selected			1	0.4%	1	0.8%	1	0.5%	7	2.0%
Total		73	100.0%	163	100.0%	124	100.0%	279	100.0%	336	100.0%
Regularly use Internet	0 Not selected	72	99.2%	162	99.2%	121	97.7%	273	97.7%	331	98.7%
searches/other websites	1 Selected	1	0.8%	1	0.8%	3	2.3%	6	2.3%	4	1.3%
Total		73	100.0%	163	100.0%	124	100.0%	279	100.0%	336	100.0%
Regularly use podcasts	0 Not selected	71	97.4%	159	97.3%	122	98.3%	276	98.9%	335	99.8%
	1 Selected	2	2.6%	4	2.7%	2	1.7%	3	1.1%	1	0.2%
Total		73	100.0%	163	100.0%	124	100.0%	279	100.0%	336	100.0%
Find out about RCC	0 Not selected	44	94.2%	138	97.7%	106	91.4%	231	86.7%	250	77.8%
programs thru local	1 Selected	3	5.8%	3	2.3%	10	8.6%	35	13.3%	72	22.2%
newspapers											
Total		47	100.0%	141	100.0%	116	100.0%	267	100.0%	321	100.0%
Find out about RCC	0 Not selected	47	100.0%	141	100.0%	114	98.3%	258	96.9%	310	96.5%
programs thru local TV	1 Selected					2	1.7%	8	3.1%	11	3.5%
Total		47	100.0%	141	100.0%	116	100.0%	267	100.0%	321	100.0%
Find out about RCC	0 Not selected	47	100.0%	136	96.6%	113	97.2%	257	96.2%	313	97.4%
programs thru local radio	1 Selected			5	3.4%	3	2.8%	10	3.8%	8	2.6%
Total		47	100.0%	141	100.0%	116	100.0%	267	100.0%	321	100.0%
Find out about RCC	0 Not selected	47	100.0%	130	92.0%	107	91.8%	244	91.5%	300	93.4%
programs thru local online	1 Selected			11	8.0%	10	8.2%	23	8.5%	21	6.6%
news outlets											
Total		47	100.0%	141	100.0%	116	100.0%	267	100.0%	321	100.0%
Find out about RCC	0 Not selected	22	47.5%	45	31.6%	27	23.3%	66	24.8%	68	21.2%
programs thru RCC	1 Selected	25	52.5%	97	68.4%	89	76.7%	201	75.2%	253	78.8%
seasonal program guide											
Total		47	100.0%	141	100.0%	116	100.0%	267	100.0%	321	100.0%
	0 Not selected	46	98.5%	119	84.6%	89	76.6%	204	76.7%	212	65.9%

							Age				
		1	8-29	3	30-39	4	-0-49	5	0-64	65 an	d above
		wN	w%	wN	w%	wN	w%	wN	w%	wN	w%
Find out about RCC	1 Selected	1	1.5%	22	15.4%	27	23.4%	62	23.3%	109	34.1%
programs thru											
CenterStage Professional											
Touring Artist Series											
mailer											
Total		47	100.0%	141	100.0%	116	100.0%	267	100.0%	321	100.0%
Find out about RCC	0 Not selected	41	88.3%	118	83.3%	91	78.1%	209	78.2%	255	79.3%
programs thru program	1 Selected	6	11.7%	24	16.7%	25	21.9%	58	21.8%	67	20.7%
flyers											
Total		47	100.0%	141	100.0%	116	100.0%	267	100.0%	321	100.0%
Find out about RCC	0 Not selected	41	87.5%	110	77.6%	88	75.6%	224	84.0%	269	83.7%
programs thru RCC website	1 Selected	6	12.5%	32	22.4%	28	24.4%	43	16.0%	52	16.3%
Total		47	100.0%	141	100.0%	116	100.0%	267	100.0%	321	100.0%
Find out about RCC	0 Not selected	46	98.5%	132	93.3%	106	91.3%	243	91.2%	301	93.6%
programs thru RCC e-	1 Selected	1	1.5%	9	6.7%	10	8.7%	24	8.8%	21	6.4%
Newsletter											
Total		47	100.0%	141	100.0%	116	100.0%	267	100.0%	321	100.0%
Find out about RCC	0 Not selected	40	84.4%	125	88.3%	96	83.0%	230	86.2%	308	95.9%
programs thru social	1 Selected	7	15.6%	16	11.7%	20	17.0%	37	13.8%	13	4.1%
media											
Total		47	100.0%	141	100.0%	116	100.0%	267	100.0%	321	100.0%
Find out about RCC	0 Not selected	46	98.5%	130	92.3%	107	92.0%	243	90.9%	247	76.8%
programs thru email	1 Selected	1	1.5%	11	7.7%	9	8.0%	24	9.1%	75	23.2%
Total		47	100.0%	141	100.0%	116	100.0%	267	100.0%	321	100.0%
Find out about RCC	0 Not selected	40	85.0%	119	84.5%	94	80.9%	216	80.9%	242	75.3%
programs thru friends and	1 Selected	7	15.0%	22	15.5%	22	19.1%	51	19.1%	79	24.7%
family											
Total		47	100.0%	141	100.0%	116	100.0%	267	100.0%	321	100.0%
Find out about RCC	0 Not selected	47	100.0%	141	100.0%	113	97.6%	258	96.8%	301	93.5%
programs thru RCC staff	1 Selected					3	2.4%	8	3.2%	21	6.5%
and instructors											

							Age				
		1	8-29	3	30-39	4	0-49	5	0-64	65 an	d above
		wN	w%	wN	w%	wN	w%	wN	w%	wN	w%
Total		47	100.0%	141	100.0%	116	100.0%	267	100.0%	321	100.0%
Find out about RCC	0 Not selected	73	100.0%	160	97.9%	123	99.1%	278	99.8%	331	98.7%
programs thru other miscellaneous	1 Selected			3	2.1%	1	0.9%	1	0.2%	4	1.3%
Total		73	100.0%	163	100.0%	124	100.0%	279	100.0%	336	100.0%
Find out about leisure	0 Not selected	46	96.8%	119	85.9%	87	75.3%	191	71.3%	160	49.9%
options thru local	1 Selected	1	3.2%	19	14.1%	29	24.7%	77	28.7%	161	50.1%
newspapers											
Total		47	100.0%	138	100.0%	115	100.0%	268	100.0%	322	100.0%
Find out about leisure	0 Not selected	46	98.5%	131	94.7%	103	89.6%	223	83.2%	253	78.7%
options thru local TV	1 Selected	1	1.5%	7	5.3%	12	10.4%	45	16.8%	69	21.3%
Total		47	100.0%	138	100.0%	115	100.0%	268	100.0%	322	100.0%
Find out about leisure	0 Not selected	45	95.8%	127	92.0%	103	89.5%	211	78.7%	278	86.5%
options thru local radio	1 Selected	2	4.2%	11	8.0%	12	10.5%	57	21.3%	43	13.5%
Total		47	100.0%	138	100.0%	115	100.0%	268	100.0%	322	100.0%
Find out about leisure	0 Not selected	38	81.2%	116	84.3%	93	80.6%	226	84.5%	281	87.4%
options thru local online	1 Selected	9	18.8%	22	15.7%	22	19.4%	41	15.5%	40	12.6%
news outlets											
Total		47	100.0%	138	100.0%	115	100.0%	268	100.0%	322	100.0%
Find out about leisure	0 Not selected	18	37.5%	62	44.9%	63	55.0%	175	65.2%	273	84.9%
options thru social media	1 Selected	29	62.5%	76	55.1%	52	45.0%	93	34.8%	49	15.1%
Total		47	100.0%	138	100.0%	115	100.0%	268	100.0%	322	100.0%
Find out about leisure	0 Not selected	11	22.7%	49	35.7%	43	37.0%	116	43.2%	214	66.4%
options thru Internet	1 Selected	36	77.3%	89	64.3%	73	63.0%	152	56.8%	108	33.6%
search											
Total		47	100.0%	138	100.0%	115	100.0%	268	100.0%	322	100.0%
Find out about leisure	0 Not selected	37	79.3%	115	82.9%	93	80.7%	219	81.6%	232	72.1%
options thru email	1 Selected	10	20.7%	24	17.1%	22	19.3%	49	18.4%	90	27.9%
Total	T	47	100.0%	138	100.0%	115	100.0%	268	100.0%	322	100.0%
Find out about leisure	0 Not selected	19	41.2%	65	46.8%	44	38.1%	134	50.0%	166	51.6%
options thru friends and family	1 Selected	28	58.8%	73	53.2%	71	61.9%	134	50.0%	156	48.4%

							Age				
		18-29		30-39		40-49		50-64		65 an	d above
		wN	w%								
Total		47	100.0%	138	100.0%	115	100.0%	268	100.0%	322	100.0%
Find out about leisure	0 Not selected	44	94.1%	129	93.3%	100	86.8%	249	93.1%	308	95.7%
options thru Listserv or Opt-	1 Selected	3	5.9%	9	6.7%	15	13.2%	18	6.9%	14	4.3%
in e-boards/groups											
Total		47	100.0%	138	100.0%	115	100.0%	268	100.0%	322	100.0%
Find out about leisure	0 Not selected	71	97.4%	163	99.9%	122	98.4%	276	98.9%	330	98.4%
options thru other	1 Selected	2	2.6%	0	0.1%	2	1.6%	3	1.1%	5	1.6%
miscellaneous											
Total		73	100.0%	163	100.0%	124	100.0%	279	100.0%	336	100.0%
Find out about leisure	0 Not selected	73	100.0%	159	97.2%	124	100.0%	275	98.5%	330	98.2%
options thru brochures,	1 Selected			5	2.8%			4	1.5%	6	1.8%
flyers, printed mailers"											
Total	73	100.0%	163	100.0%	124	100.0%	279	100.0%	336	100.0%	

* Bold figures indicate significant differences within a demographic group (p<=0.05).

					Zip	Code			
		2	20190	2	20191	2	20194	Othe	er zip code
		wN	W%	wN	w%	wN	w%	wN	w%
Have you ever heard of	1 Yes	358	93.4%	430	94.7%	195	93.0%	13	100.0%
Reston Community Center?	2 No	25	6.6%	24	5.3%	15	7.0%		
Total		383	100.0%	454	100.0%	210	100.0%	13	100.0%
How familiar are you with	1 Very familiar	80	23.2%	110	26.1%	54	27.9%		
the programs of Reston Community Center?	2 Somewhat familiar with the programs	195	56.1%	241	57.5%	120	61.6%	11	92.1%
	3 Not at all familiar with the programs	72	20.7%	69	16.4%	20	10.5%	1	7.9%
Total		347	100.0%	420	100.0%	195	100.0%	12	100.0%
How important would you	1 Very important	155	48.3%	187	46.5%	80	43.9%	5	41.3%
say that RCC is to the	2 Somewhat important	123	38.4%	158	39.3%	79	43.3%	6	50.5%
overall quality of life in	3 Not very important	26	8.2%	44	10.8%	18	9.8%	1	8.3%
Reston?	4 Not at all important	16	5.1%	14	3.4%	6	3.1%		
Total	· ?	320	100.0%	403	100.0%	182	100.0%	11	100.0%
In your opinion, does	1 Yes	274	91.4%	335	89.5%	153	87.0%	10	100.0%
RCC make Reston a more attractive place to live?	2 No	26	8.6%	39	10.5%	23	13.0%		
Total		300	100.0%	375	100.0%	176	100.0%	10	100.0%
In your opinion, does RCC make Reston a more	1 Yes	147	81.7%	167	72.8%	70	71.8%	5	100.0%
attractive place for a business to locate?	2 No	33	18.3%	63	27.2%	27	28.2%		
Total	•	180	100.0%	230	100.0%	97	100.0%	5	100.0%
In the past 12 months, have you and/or a household member	1 Yes	184	53.3%	233	56.5%	95	50.3%	5	60.0%
attended a performance, class, workshop, or event at RCC or RCC-sponsored event ?	2 No	161	46.7%	179	43.5%	94	49.7%	3	40.0%
Total		346	100.0%	412	100.0%	189	100.0%	8	100.0%

					Zip	Code			
		2	20190	4	20191	2	20194	Othe	er zip code
		wN	w%	wN	w%	wN	w%	wN	w%
These days, about how	1 Multiple times a week	17	9.1%	25	10.9%	8	8.3%		
often do you or other	2 About once a week	12	6.6%	23	10.3%	10	10.6%		
members of your	3 A few times a month	34	18.6%	38	17.0%	14	15.1%		
household participate in	4 Only occasionally	120	65.7%	140	61.9%	62	65.9%	5	100.0%
RCC programs or services?									
Total		183	100.0%	226	100.0%	94	100.0%	5	100.0%
Do not use RCC because	0 Not selected	29	60.8%	26	59.0%	11	75.7%	1	100.0%
too busy	1 Selected	19	39.2%	18	41.0%	4	24.3%		
Total	•	48	100.0%	43	100.0%	15	100.0%	1	100.0%
Do not use RCC because	0 Not selected	48	100.0%	35	79.9%	15	100.0%	1	100.0%
too expensive	1 Selected			9	20.1%				
Total		48	100.0%	43	100.0%	15	100.0%	1	100.0%
Do not use RCC because	0 Not selected	37	76.2%	36	82.8%	11	75.0%	1	100.0%
programs offered at	1 Selected	12	23.8%	7	17.2%	4	25.0%		
inconvenient times									
Total		48	100.0%	43	100.0%	15	100.0%	1	100.0%
Do not use RCC because	0 Not selected	44	91.5%	43	100.0%	14	93.5%	1	100.0%
inconvenient location	1 Selected	4	8.5%			1	6.5%		
Total		48	100.0%	43	100.0%	15	100.0%	1	100.0%
Do not use RCC because	0 Not selected	46	95.8%	40	93.4%	15	100.0%		
lack of transportation	1 Selected	2	4.2%	3	6.6%			1	100.0%
Total	1	48	100.0%	43	100.0%	15	100.0%	1	100.0%
Do not use RCC because	0 Not selected	46	94.5%	38	86.8%	11	76.3%	1	100.0%
kids have grown	1 Selected	3	5.5%	6	13.2%	3	23.7%		
Total	r	48	100.0%	43	100.0%	15	100.0%	1	100.0%
Do not use RCC because I	0 Not selected	39	81.4%	32	73.0%	12	81.2%	1	100.0%
don't know about current	1 Selected	9	18.6%	12	27.0%	3	18.8%		
programs									
Total		48	100.0%	43	100.0%	15	100.0%	1	100.0%
	0 Not selected	41	84.7%	39	89.1%	15	100.0%	1	100.0%

					Zip	Code			
		2	0190	2	20191	2	20194	Othe	er zip code
		wN	w%	wN	w%	wN	w%	wN	w%
Do not use RCC because	1 Selected	7	15.3%	5	10.9%				
just moved to Reston									
Total		48	100.0%	43	100.0%	15	100.0%	1	100.0%
Do not use RCC because	0 Not selected	43	87.9%	34	78.5%	11	75.5%	1	100.0%
not interested in current	1 Selected	6	12.1%	9	21.5%	4	24.5%		
programs									
Total		48	100.0%	43	100.0%	15	100.0%	1	100.0%
Do not use RCC because	0 Not selected	47	97.2%	42	96.8%	14	95.3%	1	100.0%
not interested in	1 Selected	1	2.8%	1	3.2%	1	4.7%		
leisure/recreation									
activities									
Total		48	100.0%	43	100.0%	15	100.0%	1	100.0%
Do not use RCC because	0 Not selected	377	97.9%	449	98.4%	209	98.4%	13	95.6%
other miscellaneous	1 Selected	8	2.1%	7	1.6%	3	1.6%	1	4.4%
Total		385	100.0%	456	100.0%	212	100.0%	13	100.0%
Do not use RCC because	0 Not selected	379	98.4%	452	99.1%	212	100.0%	12	92.8
of personal health	1 Selected	6	1.6%	4	0.9%			1	7.2
constraints or providing									
care for family members									
Total		385	100.0%	456	100.0%	212	100.0%	13	100%
Do not use RCC because	0 Not selected	383	99.3%	453	99.3%	211	99.7%	13	100%
tried to attend, but	1 Selected	3	0.7	3	0.7%	1	0.3%		
difficulty signing									
up/class was cancelled									
Total		385	100.0%	456	100%	212	100%	13	100%
Have you or any member	1 Yes	81	53.9%	99	56.0%	34	39.3%	2	62.4%
of your family ever									
attended a class,									
workshop, or event at	2 No	69	46.1%	78	44.0%	52	60.7%	1	37.6%
RCC or an RCC-									
sponsored event?									
Total		150	100.0%	177	100.0%	86	100.0%	3	100.0%

					Zip	Code			
		2	0190	2	0191	20	0194	Othe	r zip code
		wN	w%	wN	w%	wN	w%	wN	w%
Program type: Rental of	1 Have	43	16.4%	93	26.8%	33	20.9%		
space for Reston	participated/Currently								
individuals/organizations	participate								
	2 May be interested in	93	35.2%	126	36.3%	55	34.5%		
	participating								
	3 Not ever interested	128	48.4%	129	36.9%	71	44.6%	7	100.0%
Total		264	100.0%	349	100.0%	159	100.0%	7	100.0%
Program type: Drop-in	1 Have	49	16.4%	99	26.4%	47	26.7%	2	23.6%
swim	participated/Currently								
	participate								
	2 May be interested in	131	44.4%	172	45.7%	76	43.0%	5	68.0%
	participating								
	3 Not ever interested	116	39.1%	105	27.9%	54	30.3%	1	8.4%
Total		295	100.0%	377	100.0%	177	100.0%	7	100.0%
Program type: Learn-to-	1 Have	38	13.1%	64	17.5%	33	19.1%	1	12.2%
swim lessons	participated/Currently								
	participate								
	2 May be interested in	69	23.8%	101	27.6%	49	27.8%		
	participating								
	3 Not ever interested	183	63.1%	201	54.9%	93	53.2%	7	87.8%
Total		290	100.0%	366	100.0%	175	100.0%	8	100.0%
Program type: Water-	1 Have	25	8.6%	40	10.9%	16	9.7%	2	24.4%
based fitness offerings	participated/Currently								
	participate								
	2 May be interested in	151	52.0%	205	55.9%	78	46.7%	5	68.1%
	participating								
	3 Not ever interested	114	39.3%	122	33.2%	73	43.5%	1	7.5%
Total		290	100.0%	367	100.0%	167	100.0%	8	100.0%
Program type: Arts	1 Have	39	12.9%	68	18.4%	28	17.2%		
education	participated/Currently								
	participate								

					Zip	Code			
		2	0190	2	0191	2	0194	Othe	r zip code
		wN	w%	wN	w%	wN	w%	wN	w%
	2 May be interested in participating	183	61.1%	187	51.2%	89	53.5%	1	8.6%
	3 Not ever interested	78	25.9%	111	30.4%	49	29.4%	6	91.4%
Total		300	100.0%	366	100.0%	166	100.0%	7	100.0%
Program type: Community	1 Have	122	39.1%	164	43.0%	67	37.0%	5	70.6%
events	participated/Currently participate								
	2 May be interested in	163	52.2%	179	46.8%	102	56.6%	2	21.3%
	participating								
	3 Not ever interested	28	8.8%	39	10.2%	12	6.4%	1	8.1%
Total	•	313	100.0%	383	100.0%	180	100.0%	7	100.0%
Program type:	1 Have	88	29.9%	133	35.4%	44	25.4%	1	9.9%
Professional artist series at	participated/Currently								
CenterStage	participate								
-	2 May be interested in	145	49.5%	167	44.3%	101	57.8%	5	68.0%
	participating								
	3 Not ever interested	61	20.7%	76	20.3%	29	16.8%	2	22.1%
Total	•	294	100.0%	376	100.0%	175	100.0%	7	100.0%
Program type:	1 Have	23	8.3%	53	15.6%	22	14.0%		
Youth/teen	participated/Currently								
	participate								
	2 May be interested in	25	9.2%	74	21.7%	28	18.0%		
	participating								
	3 Not ever interested	222	82.4%	214	62.7%	106	68.0%	7	100.0%
Total		270	100.0%	342	100.0%	156	100.0%	7	100.0%
Program type: Lifelong	1 Have	52	17.5%	68	19.2%	16	9.4%	1	8.1%
learning	participated/Currently participate								
	2 May be interested in	179	59.7%	213	59.7%	132	79.1%	1	13.2%
	participating								
	3 Not ever interested	68	22.8%	75	21.1%	19	11.6%	6	78.7%
Total		299	100.0%	356	100.0%	167	100.0%	7	100.0%

					Zip	Code			
		2	0190	2	20191	2	0194	Othe	r zip code
		wN	w%	wN	w%	wN	w%	wN	w%
Program type: Land-	1 Have	62	21.1%	56	15.5%	26	15.4%		
based fitness/wellness	participated/Currently participate								
	2 May be interested in participating	184	62.3%	211	58.8%	113	67.0%	1	17.1%
	3 Not ever interested	49	16.6%	92	25.6%	30	17.6%	6	82.9%
Total		295	100.0%	359	100.0%	168	100.0%	7	100.0%
Program type: Collaboration and outreach	1 Have participated/Currently participate	20	7.7%	27	9.0%	14	9.8%	1	9.4%
	2 May be interested in participating	143	56.6%	167	54.7%	81	57.4%	4	66.1%
	3 Not ever interested	90	35.6%	111	36.3%	46	32.8%	2	24.5%
Total		253	100.0%	305	100.0%	141	100.0%	6	100.0%
Program type: Trips and tours	1 Have participated/Currently participate	33	11.2%	51	14.1%	17	10.6%		
	2 May be interested in participating	176	60.0%	204	56.8%	104	63.4%	1	7.5%
	3 Not ever interested	84	28.7%	105	29.1%	43	26.0%	7	92.5%
Total		292	100.0%	359	100.0%	164	100.0%	8	100.0%
How often would you like	1 Regularly	99	30.1%	100	26.1%	38	21.2%	4	35.4%
to participate in RCC	2 Occasionally	111	33.8%	152	39.7%	71	38.9%	2	13.2%
programs and activities?	3 A few times a year	86	26.0%	91	23.8%	51	28.3%	5	40.5%
	4 No current interest in participating	33	10.0%	40	10.3%	21	11.6%	1	10.9%
Total		329	100.0%	383	100.0%	182	100.0%	12	100.0%
Would you like to	1 Yes	265	77.3%	308	74.9%	147	77.8%	7	59.5%
participate in RCC programs/activities more than you currently do,	2 No	78	22.7%	103	25.1%	42	22.2%	5	40.5%

					Zip	Code			
		2	20190	-	20191	-	20194	Othe	er zip code
		wN	w%	wN	w%	wN	w%	wN	w%
either now, or in the									
future?									
Total		342	100.0%	411	100.0%	189	100.0%	12	100.0%
To what extent is the	1 (1) Not at all a barrier	112	48.6%	123	44.4%	60	45.5%	1	10.8%
following item a barrier to	2 (2)	47	20.2%	46	16.5%	35	26.9%	1	9.2%
participation in RCC	3 (3)	30	12.9%	48	17.4%	20	15.0%	1	14.9%
programs: Cost/too	4 (4)	27	11.7%	31	11.1%	11	8.3%	4	65.0%
expensive?	5 (5) Significant barrier	15	6.6%	29	10.6%	6	4.3%		
Total		231	100.0%	277	100.0%	132	100.0%	6	100.0%
To what extent is the	1 (1) Not at all a barrier	203	84.0%	259	91.9%	117	90.8%	6	86.3%
following item a barrier to	2 (2)	12	5.2%	6	2.3%	7	5.2%		
participation in RCC	3 (3)	10	4.1%	8	2.8%	3	2.3%		
programs: Lack of	4 (4)	3	1.1%	3	1.2%	2	1.7%		
transportation?	5 (5) Significant barrier	14	5.7%	5	1.8%			1	13.7%
Total		242	100.0%	282	100.0%	129	100.0%	7	100.0%
To what extent is the	1 (1) Not at all a barrier	160	67.5%	219	78.5%	81	63.6%	5	85.1%
following item a barrier to	2 (2)	33	13.8%	25	9.1%	19	15.0%		
participation in RCC	3 (3)	18	7.7%	19	6.9%	13	10.6%		
programs: Locations of	4 (4)	13	5.4%	8	3.0%	11	8.9%		
programming too far/not	5 (5) Significant barrier	13	5.6%	7	2.4%	2	1.8%	1	14.9%
convenient?									
Total		236	100.0%	278	100.0%	128	100.0%	6	100.0%
To what extent is the	1 (1) Not at all a	96	42.2%	118	45.1%	42	34.8%	2	25.8%
following item a barrier	barrier								
to participation in RCC	2 (2)	40	17.4%	61	23.3%	24	20.1%	1	9.2%
programs: Duration of	3 (3)	51	22.2%	58	22.2%	38	32.1%		
commitment?	4 (4)	24	10.6%	15	5.7%	13	11.1%	4	65.0%
	5 (5) Significant	17	7.7%	10	3.7%	2	1.8%	[
	barrier								
Total		228	100.0%	262	100.0%	120	100.0%	6	100.0%
To what extent is the	1 (1) Not at all a barrier	31	12.4%	41	14.7%	12	9.2%	2	23.6%
following item a barrier to	2 (2)	30	12.1%	29	10.3%	21	15.3%	1	8.4%

					Zip	Code			
		-	20190	-	20191	2	20194	Othe	er zip code
		wN	w%	wN	w%	wN	w%	wN	w%
participation in RCC	3 (3)	58	22.9%	68	24.4%	31	22.9%	1	8.4%
programs: Not enough	4 (4)	57	22.8%	60	21.3%	29	21.9%		
time/too busy?	5 (5) Significant barrier	75	29.7%	82	29.4%	41	30.6%	4	59.5%
Total		251	100.0%	279	100.0%	134	100.0%	7	100.0%
To what extent is the	1 (1) Not at all a	44	21.7%	53	21.8%	21	17.9%		
following item a barrier	barrier								
to participation in RCC	2 (2)	32	15.8%	47	19.3%	16	13.7%	1	10.3%
programs: Current	3 (3)	40	19.6%	56	23.1%	48	42.0%		
programs are scheduled	4 (4)	32	15.9%	44	18.1%	18	15.9%	1	16.7%
at inconvenient times?	5 (5) Significant	55	27.0%	43	17.6%	12	10.5%	4	72.9%
	barrier								
Total		202	100.0%	243	100.0%	115	100.0%	6	100.0%
To what extent is the	1 (1) Not at all a	80	54.3%	102	54.3%	47	50.7%		
following item a barrier	barrier								
to participation in RCC	2 (2)	19	12.6%	29	15.3%	19	20.5%	1	12.4%
programs: Program	3 (3)	20	13.6%	36	19.2%	16	17.2%		
schedule is inconsistent?	4 (4)	14	9.5%	13	7.2%	6	6.7%	4	87.6%
	5 (5) Significant	15	10.0%	7	4.0%	5	4.8%		
	barrier								
Total		147	100.0%	188	100.0%	93	100.0%	5	100.0%
To what extent is the	1 (1) Not at all a barrier	114	64.9%	140	66.9%	58	62.4%	5	100.0%
following item a barrier to	2 (2)	22	12.3%	32	15.2%	11	12.0%		
participation in RCC	3 (3)	16	9.1%	18	8.4%	11	11.9%		
programs:	4 (4)	17	9.5%	4	2.1%	5	5.4%		
Classes/programs that I	5 (5) Significant barrier	7	4.2%	15	7.3%	8	8.4%		
want to take overlap?									
Total	1	176	100.0%	209	100.0%	94	100.0%	5	100.0%
To what extent is the	1 (1) Not at all a barrier	70	30.3%	83	31.9%	38	29.4%		
following item a barrier to	2 (2)	37	16.1%	38	14.7%	15	12.0%		
participation in RCC	3 (3)	41	17.7%	51	19.4%	28	22.3%	1	9.4%
programs: Lack of	4 (4)	47	20.2%	37	14.1%	24	18.6%	4	66.1%

					Zip	Code			
		2	20190	2	20191	2	20194	Othe	r zip code
		wN	w%	wN	w%	wN	w%	wN	w%
awareness for existing	5 (5) Significant barrier	36	15.7%	52	19.8%	23	17.6%	2	24.5%
programs?									
Total		230	100.0%	260	100.0%	128	100.0%	6	100.0%
To what extent is the	1 (1) Not at all a	131	68.8%	152	64.8%	67	62.0%		
following item a barrier	barrier								
to participation in RCC	2 (2)	24	12.6%	36	15.2%	15	14.0%	1	12.4%
programs: Difficulty	3 (3)	17	9.1%	18	7.5%	17	16.1%		
with registration?	4 (4)	6	3.4%	12	5.2%	4	4.0%	4	87.6%
	5 (5) Significant barrier	11	6.0%	17	7.3%	4	3.9%		
Total		190	100.0%	235	100.0%	107	100.0%	5	100.0%
To what extent is the	1 (1) Not at all a barrier	75	52.2%	92	47.9%	38	43.2%	1	100.0%
following item a barrier to	2(2)	21	14.8%	42	21.9%	21	23.3%		
participation in RCC	3 (3)	17	11.7%	27	13.9%	15	17.4%		
programs:	4 (4)	8	5.5%	15	7.7%	7	7.8%		
Classes/programs always full?	5 (5) Significant barrier	23	15.8%	17	8.7%	7	8.2%		
Total	•	143	100.0%	193	100.0%	88	100.0%	1	100.0%
To what extent is the	1 (1) Not at all a barrier	13	43.2%	13	28.5%	9	55.9%		
following item a barrier to	2 (2)	2	5.5%	1	2.7%				
participation in RCC	3 (3)	2	8.1%	2	4.8%				
programs: Something	4 (4)	0	0.8%	6	12.3%	3	17.6%		
else?	5 (5) Significant barrier	12	42.4%	24	51.6%	4	26.5%		
Total		29	100.0%	47	100.0%	16	100.0%		
Do existing recreational	1 Definitely	39	14.3%	71	20.3%	31	19.6%	1	6.6%
and cultural facilities in	2 Probably	156	57.5%	198	56.5%	97	62.1%	1	5.6%
Reston meet current	3 Probably not	65	24.1%	64	18.2%	24	15.3%	4	39.4%
demand?	4 Definitely not	11	4.0%	18	5.1%	5	3.0%	5	48.4%
Total	1	271	100.0%	350	100.0%	157	100.0%	10	100.0%
Have you experienced any difficulty trying to sign up	1 No, I haven't had difficulty signing up for programs	116	57.8%	140	59.2%	57	47.7%	1	100.0%

					Zip	Code			
		2	20190	2	20191	2	20194	Oth	er zip code
		wN	w%	wN	w%	wN	w%	wN	w%
for RCC programs/use	2 Yes, I have had	78	39.0%	90	38.0%	54	45.2%		
RCC facilities?	difficulty when I tried								
	to sign up								
	3 I didn't even try to	6	3.2%	7	2.8%	8	7.1%		
	sign up because of								
	expected demand								
Total		201	100.0%	237	100.0%	119	100.0%	1	100.0%
How important is it to you	1 Very important	87	30.1%	124	33.7%	47	29.0%	6	44.9%
that RCC continues to	2 Important	113	38.9%	123	33.2%	53	32.4%	4	32.8%
update existing facilities	3 Somewhat Important	48	16.5%	62	16.9%	31	18.8%	1	10.1%
and carry out renovations?	4 Slightly important	20	6.8%	33	8.9%	19	11.6%	1	7.5%
	5 Not at all important	22	7.7%	27	7.3%	13	8.3%	1	4.6%
Total		290	100.0%	369	100.0%	163	100.0%	13	100.0%
How interested would you	1 Very interested	114	32.9%	108	26.7%	45	24.6%	9	70.2%
be in Reston having a	2 Interested	70	20.2%	82	20.2%	40	22.0%		
larger venue in which to	3 Somewhat interested	62	17.9%	65	15.9%	46	25.1%	1	4.6%
see music, dance, film	4 Slightly interested	37	10.8%	56	13.8%	20	11.0%	1	7.5%
screenings, or other types	5 Not at all interested	30	8.7%	56	13.7%	15	8.5%	1	4.6%
of performances that	6 I think RCC's existing	33	9.5%	39	9.7%	16	8.8%	2	13.0%
require a big stage to host?	facilities (CenterStage								
	and RCC Community								
	Room) are sufficient								
Total		346	100.0%	406	100.0%	181	100.0%	13	100.0%
If an arts venue is built by	1 Very supportive	130	41.5%	125	34.6%	53	32.9%	4	37.3%
a developer, do you	2 Supportive	95	30.2%	114	31.4%	52	32.1%	5	42.6%
support RCC operating the	3 Somewhat supportive	43	13.9%	52	14.4%	24	14.7%		
venue on behalf of the	4 Slightly supportive	18	5.7%	28	7.8%	8	5.1%		
community?	5 Not at all supportive	27	8.7%	43	11.8%	25	15.2%	2	20.1%
Total		313	100.0%	362	100.0%	162	100.0%	11	100.0%
Do you support RCC	1 Very supportive	49	16.5%	48	13.2%	19	11.8%	5	39.2%
financing the building of a	2 Supportive	83	27.9%	80	22.1%	32	19.8%	4	34.4%

					Zip	Code			
		2	20190	2	0191	2	20194	Othe	r zip code
		wN	w%	wN	w%	wN	w%	wN	w%
new arts venue by means	3 Somewhat supportive	52	17.6%	63	17.5%	30	18.7%		
of a bond issue?	4 Slightly supportive	29	9.8%	48	13.3%	19	11.7%	1	7.9%
	5 Not at all supportive	84	28.3%	122	33.9%	61	38.0%	2	18.5%
Total		297	100.0%	361	100.0%	161	100.0%	12	100.0%
Before today, were you	1 Yes	144	41.8%	202	48.2%	91	48.0%	7	53.3%
aware that RCC is supported through this property tax?	2 No	201	58.2%	216	51.8%	99	52.0%	6	46.7%
Total	•	345	100.0%	418	100.0%	190	100.0%	13	100.0%
If more tax money was available to RCC due to new revenue, which of the	1 Increase the number/types of programs	87	33.7%	107	32.8%	43	27.0%	4	34.4%
following statements comes closest to your view? RCC should	2 Increase accessibility to programming by lowering prices/fees	89	34.5%	113	34.9%	51	32.1%	1	5.7%
	3 Add features to programs and facilities	45	17.4%	75	23.2%	47	29.8%	7	55.0%
	4 Other miscellaneous	13	4.9%	8	2.5%	8	4.9%		
	6 Combination of choices 1 through 3	1	0.5%	1	0.4%	4	2.3%		
	7 Lower property taxes, get rid of special district tax, return funds to taxpayers	13	4.9%	16	4.9%	4	2.4%		
	8 Maintenance of current facilities	5	2.1%	2	0.5%	1	0.4%	1	4.9%
	9 Build new/additional facility	5	1.9%	2	0.7%	2	1.2%		_
Total		258	100.0%	325	100.0%	159	100.0%	12	100.0%
Do you support an	1 Very supportive	171	53.8%	217	55.4%	98	54.0%	6	52.9%
income-based fee waiver	2 Supportive	66	20.8%	93	23.6%	48	26.2%	6	47.1%
program to help people	3 Somewhat supportive	42	13.2%	39	10.0%	18	10.1%		

					Zip	Code			
		2	20190	2	20191	2	20194	Othe	er zip code
		wN	w%	wN	w%	wN	w%	wN	w%
with limited means	4 Slightly supportive	22	6.8%	26	6.8%	13	7.0%		
participate in RCC	5 Not at all supportive	17	5.3%	17	4.2%	5	2.6%		
programming?									
Total		317	100.0%	392	100.0%	181	100.0%	12	100.0%
Regularly use Facebook	0 Not selected	183	52.9%	218	51.8%	89	47.9%	4	32.9%
	1 Selected	162	47.1%	203	48.2%	96	52.1%	9	67.1%
Total		345	100.0%	421	100.0%	185	100.0%	13	100.0%
Regularly use Twitter	0 Not selected	286	82.8%	364	86.5%	163	88.2%	13	100.0%
	1 Selected	59	17.2%	57	13.5%	22	11.8%		
Total	·	345	100.0%	421	100.0%	185	100.0%	13	100.0%
Regularly use Instagram	0 Not selected	254	73.7%	316	75.0%	141	76.3%	13	100.0%
	1 Selected	91	26.3%	105	25.0%	44	23.7%		
Total	•	345	100.0%	421	100.0%	185	100.0%	13	100.0%
Regularly use ListServ or	0 Not selected	295	85.4%	324	77.1%	142	76.5%	9	68.7%
Opt-in electronic groups	1 Selected	50	14.6%	97	22.9%	43	23.5%	4	31.3%
Total	·	345	100.0%	421	100.0%	185	100.0%	13	100.0%
Regularly use broadcast	0 Not selected	158	45.7%	193	45.7%	86	46.2%	4	31.3%
television	1 Selected	187	54.3%	228	54.3%	100	53.8%	9	68.7%
Total	·	345	100.0%	421	100.0%	185	100.0%	13	100.0%
Regularly use streaming	0 Not selected	219	63.6%	283	67.2%	122	66.1%	3	20.5%
television	1 Selected	126	36.4%	138	32.8%	63	33.9%	10	79.5%
Total		345	100.0%	421	100.0%	185	100.0%	13	100.0%
Regularly use print	0 Not selected	195	56.6%	203	48.3%	86	46.2%	5	35.8%
journalism	1 Selected	150	43.4%	217	51.7%	100	53.8%	8	64.2%
Total	·	345	100.0%	421	100.0%	185	100.0%	13	100.0%
Regularly use online	0 Not selected	132	38.3%	169	40.1%	69	37.5%	5	41.0%
journalism	1 Selected	213	61.7%	252	59.9%	116	62.5%	8	59.0%
Total		345	100.0%	421	100.0%	185	100.0%	13	100.0%
Regularly use radio	0 Not selected	166	48.2%	202	47.9%	82	44.1%	8	59.8%
- •	1 Selected	179	51.8%	219	52.1%	104	55.9%	5	40.2%
Total		345	100.0%	421	100.0%	185	100.0%	13	100.0%

					Zip	Code			
		2	20190		20191	2	20194	Othe	er zip code
		wN	w%	wN	w%	wN	w%	wN	w%
Regularly use other	0 Not selected	381	99.0%	453	99.3%	211	99.6%	13	100.0%
miscellaneous	1 Selected	4	1.0%	3	0.7%	1	0.4%		
Total		385	100.0%	456	100.0%	212	100.0%	13	100.0%
Regularly use non-media	0 Not selected	381	99.0%	454	99.6%	207	97.7%	13	100.0%
activity source	1 Selected	4	1.0%	2	0.4%	5	2.3%		
Total		385	100.0%	456	100.0%	212	100.0%	13	100.0%
Regularly use local	0 Not selected	383	99.5%	454	99.5%	211	99.6%	13	100.0%
publications	1 Selected	2	0.5%	2	0.5%	1	0.4%		
Total		385	100.0%	456	100.0%	212	100.0%	13	100.0%
Regularly use email	0 Not selected	382	99.3%	452	99.1%	209	98.7%	13	100.0%
0	1 Selected	3	0.7%	4	0.9%	3	1.3%		
Total		385	100.0%	456	100.0%	212	100.0%	13	100.0%
Regularly use internet	0 Not selected	379	98.3%	450	98.7%	210	98.9%	13	100.0%
searches/other websites	1 Selected	6	1.7%	6	1.3%	2	1.1%		
Total		385	100.0%	456	100.0%	212	100.0%	13	100.0%
Regularly use podcasts	0 Not selected	375	97.4%	453	99.4%	212	100.0%	13	100.0%
	1 Selected	10	2.6%	3	0.6%				
Total		385	100.0%	456	100.0%	212	100.0%	13	100.0%
Find out about RCC	0 Not selected	301	86.5%	355	85.5%	163	85.6%	12	92.5%
programs thru local	1 Selected	47	13.5%	60	14.5%	27	14.4%	1	7.5%
newspapers									
Total	•	348	100.0%	415	100.0%	191	100.0%	13	100.0%
Find out about RCC	0 Not selected	339	97.4%	401	96.7%	188	98.7%	13	100.0%
programs thru local TV	1 Selected	9	2.6%	14	3.3%	2	1.3%		
Total		348	100.0%	415	100.0%	191	100.0%	13	100.0%
Find out about RCC	0 Not selected	333	95.7%	405	97.6%	186	97.7%	13	100.0%
programs thru local radio	1 Selected	15	4.3%	10	2.4%	4	2.3%		
Total	•	348	100.0%	415	100.0%	191	100.0%	13	100.0%
Find out about RCC	0 Not selected	315	90.6%	389	93.9%	180	94.5%	12	92.5%
programs thru local online	1 Selected	33	9.4%	25	6.1%	10	5.5%	1	7.5%
news outlets									
Total	•	348	100.0%	415	100.0%	191	100.0%	13	100.0%

					Zip	Code			
		2	0190	2	20191	2	20194	Othe	er zip code
		wN	w%	wN	w%	wN	w%	wN	w%
Find out about RCC	0 Not selected	98	28.1%	105	25.2%	39	20.5%	3	22.3%
programs thru RCC	1 Selected	250	71.9%	310	74.8%	151	79.5%	10	77.7%
seasonal program guide									
Total		348	100.0%	415	100.0%	191	100.0%	13	100.0%
Find out about RCC	0 Not selected	262	75.4%	304	73.2%	150	78.5%	12	94.5%
programs thru CenterStage	1 Selected	86	24.6%	111	26.8%	41	21.5%	1	5.5%
Professional Touring									
Artist Series mailer									
Total		348	100.0%	415	100.0%	191	100.0%	13	100.0%
Find out about RCC	0 Not selected	263	75.5%	346	83.5%	157	82.5%	7	55.1%
programs thru program	1 Selected	85	24.5%	68	16.5%	33	17.5%	6	44.9%
flyers									
Total		348	100.0%	415	100.0%	191	100.0%	13	100.0%
Find out about RCC	0 Not selected	286	82.2%	334	80.5%	163	85.5%	13	100.0%
programs thru RCC	1 Selected	62	17.8%	81	19.5%	28	14.5%		
website									
Total	1	348	100.0%	415	100.0%	191	100.0%	13	100.0%
Find out about RCC	0 Not selected	329	94.4%	384	92.6%	175	91.8%	13	100.0%
programs thru RCC e-	1 Selected	19	5.6%	31	7.4%	16	8.2%		
Newsletter									
Total		348	100.0%	415	100.0%	191	100.0%	13	100.0%
Find out about RCC	0 Not selected	312	89.6%	366	88.2%	175	91.8%	13	100.0%
programs thru social	1 Selected	36	10.4%	49	11.8%	16	8.2%		
media									
Total	1	348	100.0%	415	100.0%	191	100.0%	13	100.0%
Find out about RCC	0 Not selected	292	83.9%	364	87.6%	169	88.5%	11	87.8%
programs thru email	1 Selected	56	16.1%	51	12.4%	22	11.5%	2	12.2%
Total		348	100.0%	415	100.0%	191	100.0%	13	100.0%
Find out about RCC	0 Not selected	285	81.9%	335	80.7%	150	78.8%	12	94.5%
programs thru friends and family	1 Selected	63	18.1%	80	19.3%	40	21.2%	1	5.5%

					Zip	Code			
		2	0190	2	20191	2	20194	Othe	r zip code
		wN	w%	wN	w%	wN	w%	wN	w%
Total		348	100.0%	415	100.0%	191	100.0%	13	100.0%
Find out about RCC	0 Not selected	331	95.2%	401	96.6%	185	97.1%	13	100.0%
programs thru RCC staff and instructors	1 Selected	17	4.8%	14	3.4%	5	2.9%		
Total		348	100.0%	415	100.0%	191	100.0%	13	100.0%
Find out about RCC	0 Not selected	379	98.5%	450	98.6%	211	99.7%	13	100.0%
programs thru Other miscellaneous	1 Selected	6	1.5%	6	0.4%	1	0.3%		
Total		385	100.0%	456	100.0%	212	100.0%	13	100.0%
Find out about leisure	0 Not selected	233	68.1%	279	67.2%	129	67.7%	9	68.7%
options thru local newspapers	1 Selected	109	31.9%	136	32.8%	61	32.3%	4	31.3%
Total		342	100.0%	415	100.0%	190	100.0%	13	100.0%
Find out about leisure	0 Not selected	290	84.9%	347	83.6%	165	86.9%	13	100.0%
options thru local TV	1 Selected	52	15.1%	68	16.4%	25	13.1%		
Total		342	100.0%	415	100.0%	190	100.0%	13	100.0%
Find out about leisure	0 Not selected	299	87.6%	349	84.0%	160	84.3%	13	100.0%
options thru local radio	1 Selected	42	12.4%	66	16.0%	30	15.7%		
Total	•	342	100.0%	415	100.0%	190	100.0%	13	100.0%
Find out about leisure	0 Not selected	283	82.9%	365	87.9%	156	82.0%	13	100.0%
options thru local online news outlets	1 Selected	58	17.1%	50	12.1%	34	18.0%		
Total	·	342	100.0%	415	100.0%	190	100.0%	13	100.0%
Find out about leisure	0 Not selected	232	67.8%	280	67.5%	120	63.3%	13	100.0%
options thru social media	1 Selected	110	32.2%	135	32.5%	70	36.7%		
Total	•	342	100.0%	415	100.0%	190	100.0%	13	100.0%
Find out about leisure	0 Not selected	163	47.7%	211	50.9%	87	45.7%	8	64.2%
options thru Internet search	1 Selected	179	52.3%	204	49.1%	103	54.3%	5	35.8%
Total		342	100.0%	415	100.0%	190	100.0%	13	100.0%
Find out about leisure	0 Not selected	255	74.6%	341	82.0%	145	76.3%	12	91.1%
options thru email	1 Selected	87	25.4%	75	18.0%	45	23.7%	1	8.9%

					Zip	Code			
		2	20190		20191	,	20194	Oth	er zip code
		wN	w%	wN	w%	wN	w%	wN	w%
Total		342	100.0%	415	100.0%	190	100.0%	13	100.0%
Find out about leisure	0 Not selected	182	53.2%	204	49.0%	78	41.1%	8	59.0%
options thru friends and family	1 Selected	160	46.8%	212	51.0%	112	58.9%	5	41.0%
Total		342	100.0%	415	100.0%	190	100.0%	13	100.0%
Find out about leisure	0 Not selected	182	53.2%%	204	49.0%	78	41.1%	8	59.0%
options thru friends and family	1 Selected	160	46.8%	212	51.0%	112	58.9%	5	41.0%
Total		342	100.0%	415	100.0%	190	100.0%	13	100.0%
Find out about leisure	0 Not selected	324	95%	389	93.8%	173	91.2%	9	68.7%
options thru listserv or opt-in-e-boards/groups	1 Selected	17	46.8%	26	6.2%	17	8.8%	4	31.3%
Total	-	342	100.0%	415	100.0%	190	100.0%	13	100.0%
Find out about leisure option	ons thru other	381	98.9%	449	98.5%	210	99.0%	13	100.0%
miscellaneous		4	1.1%	7	1.5%	2	1.0%		
Total		385	100.0%	456	100.0%	212	100.0%	13	100.0%
Find out about leisure options thru brochures, flyers,		378	98.0%	449	98.5%	210	98.8%	13	95.6%
printed mailers		8	2.0%	7	1.5%	3	1.2%	1	4.4%
Total		385	100.0%	456	100.0%	212	100.0%	13	100.0%

* Bold figures indicate significant differences within a demographic group (p<=0.05).

			Own or re	ent home	
		(Own	R	lent
		wN	w%	wN	w%
Have you ever heard of	1 Yes	644	96.8%	330	88.7%
Reston Community Center?	2 No	21	3.2%	42	11.3%
Total		665	100.0%	372	100.0%
How familiar are you	1 Very familiar	182	28.6%	62	19.6%
with the programs of	2 Somewhat familiar	371	58.3%	182	57.6%
Reston Community	with the programs				
Center?	3 Not at all familiar	83	13.1%	72	22.9%
	with the programs				
Total	· · · · ·	637	100.0%	317	100.0%
How important would you	1 Very important	275	45.5%	142	48.2%
say that RCC is to the	2 Somewhat important	241	39.8%	119	40.2%
overall quality of life in	3 Not very important	67	11.1%	20	6.9%
Reston?	4 Not at all important	22	3.6%	14	4.7%
Total	- <u>-</u>	605	100.0%	296	100.0%
In your opinion, does	1 Yes	497	88.6%	258	92.1%
RCC make Reston a more	2 No	64	11.4%	22	7.9%
attractive place to live?					
Total		562	100.0%	281	100.0%
In your opinion, does	1 Yes	245	73.1%	139	82.7%
RCC make Reston a more attractive place for a	2 No	90	26.9%	29	17.3%
business to locate?					
Total		336	100.0%	168	100.0%
In the past 12 months, have you and/or a household member	1 Yes	350	55.5%	162	51.7%
attended a performance, class, workshop, or event at RCC or RCC-sponsored event ?	2 No	280	44.5%	151	48.3%
Total		630	100.0%	313	100.0%
These days, about how	1 Multiple times a week	37	10.7%	11	7.1%
often do you or other	2 About once a week	32	9.3%	14	9.0%
members of your	3 A few times a month	51	14.9%	34	21.7%
household participate in RCC programs or	4 Only occasionally	225	65.2%	97	62.1%
services?		246	100.00/	157	100.00/
Total	0 Not colored	346	100.0%	157	100.0%
Do not use RCC because	0 Not selected	35	52.1%	30	78.2%
too busy Total	1 Selected	32	47.9%	8	21.8%
Total	ONet releat	66	100.0%	38	100.0%
Do not use RCC because	0 Not selected	62	92.9%	34	89.5%
too expensive	1 Selected	5	7.1%	4	10.5%
Total	0 Not and 1	66	100.0%	38	100.0%
	0 Not selected	55	83.4%	26	67.5%

			Own or re	ent home	
		(Own		lent
		wN	W%	wN	w%
Do not use RCC because	1 Selected	11	16.6%	12	32.5%
programs offered at	1.000000		101070		021070
inconvenient times					
Total		66	100.0%	38	100.0%
Do not use RCC because	0 Not selected	66	100.0%	33	86.6%
inconvenient location	1 Selected			5	13.4%
Total		66	100.0%	38	100.0%
Do not use RCC because	0 Not selected	65	97.4%	34	89.3%
lack of transportation	1 Selected	2	2.6%	4	10.7%
Total	TBereeteu	66	100.0%	38	100.0%
Do not use RCC because	0 Not selected	54	82.2%	38	100.0%
kids have grown	1 Selected	12	17.8%	50	100.0 /0
Total	I Belecteu	66	100.0%	38	100.0%
Do not use RCC because I	0 Not selected	50	75.4%	30	79.3%
don't know about current	1 Selected	16	24.6%	8	20.7%
programs	1 Selected	10	24.070	0	20.770
Total		66	100.0%	38	100.0%
Do not use RCC because	0 Not selected	62	93.9%	30	83.7%
just moved to Reston	1 Selected	4	6.1%	6	16.3%
Total	1 Selected	66	100.0%	38	10.0%
Do not use RCC because	0 Not selected	52	77.7%	36	94.6%
not interested in current	1 Selected	15	22.3%	2	5.4%
programs	1 Scielled	15	22.370	2	5.470
Total		66	100.0%	38	100.0%
Do not use RCC because	0 Not selected	63	94.8%	38	100.0%
not interested in	1 Selected	3	5.2%	50	100.070
leisure/recreation	1 Beleeted	5	5.270		
activities					
Total		66	100.0%	38	100.0%
Do not use RCC because	0 Not selected	660	97.6%	372	99.1%
other miscellaneous	1 Selected	16	2.4%	3	0.9%
Total		676	100.0%	376	100.0%
Do not use RCC because	0 Not selected	670	99.1	370	98.7%
of personal health	1 Selected	6	0.9%	5	1.3%
constraint or providing	1.000000	Ũ	0.7770	C	110 / 0
care for family member					
Total		676	100.0%	376	100.0%
Do not use RCC because	0 Not selected	671	99.3%	374	99.5%
tried to attend, but	1 Selected	5	0.7%	2	0.5%
difficulty signing up/class		-		-	
was cancelled					
Total		676	100.0%	376	100.0%
Have you or any	1 Yes	116	43.6%	99	69.0%
member of your family	2 No	150	56.4%	44	31.0%
ever attended a class,					

			Own or re	ent home	
		(Own	R	lent
		wN	w%	wN	w%
workshop, or event at					
RCC or an RCC-					
sponsored event?					
Total		267	100.0%	143	100.0%
Program type: Rental of	1 Have	134	25.7%	34	13.5%
space for Reston	participated/Currently				
individuals/organizations	participate			100	
	2 May be interested in	167	32.0%	108	42.7%
	participating		12 10 (111	42.00/
TT / 1	3 Not ever interested	221	42.4%	111	43.8%
Total	1.11	522	100.0%	253	100.0%
Program type: Drop-in	1 Have	145	25.3%	47	17.1%
swim	participated/Currently				
	participate	220	41.00/	140	52 40/
	2 May be interested in	239	41.8%	148	53.4%
	participating 3 Not ever interested	189	32.9%	82	29.6%
Total	5 not ever interested	573	32.9% 100.0%	277	29.0%
Program type: Learn-to-	1 Have	100	100.0%	33	100.0%
swim lessons		100	17.8%	33	12.1%
Swiili lessons	participated/Currently participate				
	2 May be interested in	123	21.8%	95	35.1%
	participating	123	21.070)5	55.170
	3 Not ever interested	339	60.4%	143	52.8%
Total	o not ever interested	562	100.0%	271	100.0%
Program type: Water-	1 Have	55	9.8%	28	10.5%
based fitness offerings	participated/Currently		2.070		1010 /0
6	participate				
	2 May be interested in	286	51.1%	152	56.5%
	participating				
	3 Not ever interested	219	39.1%	89	33.0%
Total	•	561	100.0%	270	100.0%
Program type: Arts	1 Have	106	18.6%	25	9.3%
education	participated/Currently				
	participate				
	2 May be interested in	302	52.9%	165	62.1%
	participating				
	3 Not ever interested	163	28.5%	76	28.7%
Total		570	100.0%	265	100.0%
Program type: Community	1 Have	250	43.2%	99	33.4%
events	participated/Currently				
	participate				
	2 May be interested in	274	47.3%	176	59.5%
	participating				
	3 Not ever interested	55	9.5%	21	7.1%
Total		579	100.0%	296	100.0%

			Own or re	ent home	
		(Own	R	ent
		wN	w%	wN	w%
Program type: Professional artist series at CenterStage	1 Have participated/Currently participate	201	35.0%	59	21.8%
	2 May be interested in participating	264	46.1%	154	57.0%
	3 Not ever interested	108	18.9%	57	21.2%
Total		573	100.0%	271	100.0%
Program type: Youth/teen	1 Have participated/Currently participate	73	13.7%	22	9.1%
	2 May be interested in participating	91	17.2%	38	15.6%
	3 Not ever interested	367	69.1%	184	75.3%
Total		531	100.0%	244	100.0%
Program type: Lifelong learning	1 Have participated/Currently participate	104	18.2%	33	12.8%
	2 May be interested in participating	356	62.8%	165	64.1%
	3 Not ever interested	108	19.0%	60	23.1%
Total		567	100.0%	258	100.0%
Program type: Land-based fitness/wellness	1 Have participated/Currently participate	101	18.1%	39	14.6%
	2 May be interested in participating	330	59.3%	176	65.9%
	3 Not ever interested	126	22.6%	52	19.5%
Total	•	556	100.0%	267	100.0%
Program type: Collaboration and outreach	1 Have participated/Currently participate	41	8.8%	18	7.7%
	2 May be interested in participating	235	50.2%	164	68.2%
	3 Not ever interested	192	41.0%	58	24.1%
Total		467	100.0%	240	100.0%
Program type: Trips and tours	1 Have participated/Currently participate	67	12.2%	32	11.6%
	2 May be interested in participating	316	57.9%	165	61.0%
	3 Not ever interested	163	29.9%	74	27.3%
Total		545	100.0%	271	100.0%
How often would you like	1 Regularly	150	25.2%	88	29.2%
to participate in RCC	2 Occasionally	218	36.5%	117	38.7%
programs and activities?	3 A few times a year	154	25.8%	78	25.7%

			Own or re	ent home	
		(Own	R	lent
		wN	w%	wN	w%
	4 No current interest in participating	75	12.5%	19	6.4%
Total		598	100.0%	303	100.0%
Would you like to participate in RCC programs/activities more	1 Yes	466	73.6%	257	81.7%
than you currently do, either now, or in the future?	2 No	167	26.4%	58	18.3%
Total		633	100.0%	314	100.0%
To what extent is the following item a barrier	1 (1) Not at all a barrier	222	52.3%	77	35.2%
to participation in RCC	2 (2)	73	17.3%	55	25.2%
programs: Cost/too	3 (3)	73	17.3%	23	10.4%
expensive?	4 (4)	36	8.5%	34	15.6%
	5 (5) Significant barrier	20	4.6%	30	13.6%
Total		424	100.0%	218	100.0%
To what extent is the	1 (1) Not at all a barrier	389	91.5%	191	82.6%
following item a barrier to	2 (2)	13	3.0%	12	5.4%
participation in RCC	3 (3)	12	2.9%	9	3.8%
programs: Lack of	4 (4)	5	1.2%	4	1.7%
transportation?	5 (5) Significant barrier	6	1.5%	15	6.4%
Total		425	100.0%	231	100.0%
To what extent is the	1 (1) Not at all a barrier	301	72.4%	157	68.5%
following item a barrier to	2 (2)	54	12.9%	25	10.9%
participation in RCC	3 (3)	33	8.0%	17	7.4%
programs: Locations of	4 (4)	16	3.8%	17	7.3%
programming too far/not convenient?	5 (5) Significant barrier	12	2.9%	14	6.0%
Total		416	100.0%	229	100.0%
To what extent is the	1 (1) Not at all a barrier	175	44.5%	83	38.1%
following item a barrier to	2 (2)	79	20.1%	47	21.4%
participation in RCC	3 (3)	95	24.2%	49	22.3%
programs: Duration of	4 (4)	28	7.2%	28	12.8%
commitment?	5 (5) Significant barrier	16	4.0%	12	5.4%
Total	1	393	100.0%	218	100.0%
To what extent is the	1 (1) Not at all a barrier	71	16.4%	18	7.8%
following item a barrier to	2 (2)	42	9.6%	38	16.3%
participation in RCC	3 (3)	92	21.3%	65	27.6%
programs: Not enough	4 (4)	104	24.0%	41	17.4%
time/too busy?	5 (5) Significant barrier	124	28.6%	73	31.0%
Total	Т	433	100.0%	235	100.0%
To what extent is the	1 (1) Not at all a barrier	83	23.0%	38	19.0%
following item a barrier to	2 (2)	63	17.3%	32	15.9%
participation in RCC	3 (3)	91	25.2%	49	24.6%

		Own or rent home					
			Own		Rent		
		wN	w%	wN	w%		
programs: Current	4 (4)	66	18.2%	28	13.8%		
programs are scheduled at	5 (5) Significant barrier	59	16.3%	53	26.7%		
inconvenient times?	5 (5) Significant Suffer	57	10.570	55	20.770		
Total		362	100.0%	200	100.0%		
To what extent is the	1 (1) Not at all a barrier	146	52.6%	82	54.0%		
following item a barrier to	2 (2)	37	13.3%	33	21.3%		
participation in RCC	3 (3)	53	19.2%	15	9.9%		
programs: Program	4 (4)	26	9.3%	11	7.4%		
schedule is inconsistent?	5 (5) Significant barrier	15	5.6%	11	7.4%		
Total	5 (5) Significant Suffer	277	100.0%	152	100.0%		
To what extent is the	1 (1) Not at all a	203	67.0%	112	63.7%		
following item a barrier	barrier	200	07.070	112	03.770		
to participation in RCC	2 (2)	43	14.1%	22	12.5%		
programs:		35	11.6%	8	4.6%		
Classes/programs that I	4 (4)	11	3.7%	14	8.0%		
want to take overlap?	5 (5) Significant	11	3.6%	20	11.2%		
	barrier	11	5.070	20	11.4 /0		
Total	builler	303	100.0%	176	100.0%		
To what extent is the	1 (1) Not at all a barrier	140	34.3%	51	24.0%		
following item a barrier to	2 (2)	56	13.8%	34	16.0%		
participation in RCC	3 (3)	77	18.9%	41	19.2%		
programs: Lack of	4 (4)	71	17.3%	42	19.8%		
awareness for existing	5 (5) Significant barrier	64	15.8%	45	21.0%		
programs?							
Total		408	100.0%	214	100.0%		
To what extent is the	1 (1) Not at all a barrier	246	68.4%	103	58.8%		
following item a barrier to	2 (2)	51	14.1%	24	13.8%		
participation in RCC	3 (3)	28	7.9%	24	13.9%		
programs: Difficulty with	4 (4)	19	5.4%	4	2.3%		
registration?	5 (5) Significant barrier	15	4.1%	20	11.2%		
Total		359	100.0%	176	100.0%		
To what extent is the	1 (1) Not at all a barrier	145	50.6%	63	45.6%		
following item a barrier to	2 (2)	56	19.7%	26	18.5%		
participation in RCC	3 (3)	39	13.5%	19	14.0%		
programs:	4 (4)	24	8.4%	6	4.0%		
Classes/programs always	5 (5) Significant barrier	22	7.8%	25	17.9%		
full?							
Total		286	100.0%	139	100.0%		
To what extent is the	1 (1) Not at all a barrier	26	37.5%	8	38.5%		
following item a barrier to	2 (2)	3	4.1%				
participation in RCC	3 (3)	5	6.6%				
programs: Something	4 (4)	9	12.5%				
else?	5 (5) Significant barrier	28	39.4%	13	61.5%		
Total		70	100.0%	21	100.0%		
	1 Definitely	84	16.2%	56	21.2%		

			Own or re	ent home	
		(Own	R	lent
		wN	w%	wN	w%
Do existing recreational	2 Probably	304	58.3%	147	55.0%
and cultural facilities in	3 Probably not	106	20.4%	51	19.3%
Reston meet current	4 Definitely not	27	5.1%	12	4.5%
demand?					
Total		521	100.0%	267	100.0%
Have you experienced any	1 No, I haven't had	222	57.6%	96	54.5%
difficulty trying to sign up	difficulty signing up for				
for RCC programs/use	programs				
RCC facilities?	2 Yes, I have had	147	38.2%	74	42.1%
	difficulty when I tried				
	to sign up				
	3 I didn't even try to	16	4.2%	6	3.4%
	sign up because of				
	expected demand				
Total		385	100.0%	175	100.0%
How important is it to you	1 Very important	177	30.9%	89	34.5%
that RCC continues to	2 Important	189	33.1%	102	39.6%
update existing facilities	3 Somewhat Important	104	18.3%	34	13.3%
and carry out renovations?	4 Slightly important	60	10.5%	13	5.1%
	5 Not at all important	41	7.2%	19	7.4%
Total	1	572	100.0%	258	100.0%
How interested would	1 Very interested	158	24.9%	116	37.7%
you be in Reston having	2 Interested	120	19.0%	74	24.0%
a larger venue in which	3 Somewhat interested	128	20.2%	48	15.7%
to see music, dance, film	4 Slightly interested	77	12.2%	31	10.1%
screenings, or other	5 Not at all interested	84	13.3%	17	5.4%
types of performances	6 I think RCC's	66	10.4%	22	7.2%
that require a big stage	existing facilities are				
to host?	sufficient		100.000		
Total		633	100.0%	308	100.0%
If an arts venue is built	1 Very supportive	192	33.4%	116	42.9%
by a developer, do you	2 Supportive	181	31.5%	87	32.4%
support RCC operating	3 Somewhat	76	13.1%	45	16.7%
the venue on behalf of	supportive				0.10/
the community?	4 Slightly supportive	42	7.3%	8	3.1%
	5 Not at all supportive	84	14.7%	13	4.9%
Total	4 \$7	576	100.0%	270	100.0%
Do you support RCC	1 Very supportive	79	13.6%	41	16.6%
financing the building of	2 Supportive	113	19.5%	85	34.0%
a new arts venue by	3 Somewhat	106	18.2%	39	15.9%
means of a bond issue?	supportive	=-			40.00/
	4 Slightly supportive	73	12.5%	25	10.0%
	5 Not at all supportive	211	36.2%	58	23.5%
Total	4 -	582	100.0%	248	100.0%
Before today, were you	1 Yes	333	52.2%	115	35.5%
aware that RCC is	2 No	304	47.8%	209	64.5%

			Own or re	ent home	
		(Own	R	Rent
		wN	w%	wN	w%
supported through this					
property tax?					
Total		637	100.0%	324	100.0%
If more tax money was	1 Increase the	164	32.0%	77	31.7%
available to RCC due to	number/types of				
new revenue, which of the	programs				
following statements	2 Increase accessibility	163	31.7%	93	38.3%
comes closest to your	to programming by				
view? RCC should	lowering prices/fees	100	22 0.04		01 - 50/
	3 Add features to	123	23.9%	53	21.6%
	programs and facilities		1.00/	0	2 50/
	4 Other miscellaneous	21	4.0%	9	3.7%
	6 Combination of	4	0.8%	2	0.8%
	choices 1 through 3	27	5.20/	~	2 10/
	7 Lower property taxes,	27	5.3%	5	2.1%
	get rid of special district				
	tax, return funds to				
	taxpayers 8 Maintenance of	6	1.3%		
	current facilities	0	1.5%		
	Build new/additional	5	1.0%	4	1.7%
	facility	5	1.070	4	1.770
Total	raemty	513	100.0%	244	100.0%
Do you support an	1 Very supportive	308	50.8%	186	63.4%
income-based fee waiver	2 Supportive	159	26.3%	51	17.5%
program to help people	3 Somewhat supportive	69	11.4%	28	9.7%
with limited means	4 Slightly supportive	40	6.7%	17	5.9%
participate in RCC	5 Not at all supportive	29	4.8%	10	3.5%
programming?		-		-	
Total		606	100.0%	293	100.0%
Regularly use Facebook	0 Not selected	326	51.0%	159	50.1%
	1 Selected	313	49.0%	158	49.9%
Total		639	100.0%	317	100.0%
Regularly use Twitter	0 Not selected	560	87.7%	257	81.2%
	1 Selected	78	12.3%	60	18.8%
Total		639	100.0%	317	100.0%
Regularly use Instagram	0 Not selected	485	76.0%	231	72.7%
	1 Selected	153	24.0%	87	27.3%
Total	-	639	100.0%	317	100.0%
Regularly use ListServ	0 Not selected	487	76.2%	278	87.6%
or Opt-in electronic	1 Selected	152	23.8%	39	12.4%
groups			400.5		400 -
Total		639	100.0%	317	100.0%
Regularly use broadcast	0 Not selected	266	41.6%	169	53.2%
television	1 Selected	373	58.4%	148	46.8%

			Own or re	ent home	
		(Own	R	Rent
		wN	w%	wN	w%
Total		639	100.0%	317	100.0%
Regularly use streaming	0 Not selected	436	68.2%	180	56.7%
television	1 Selected	203	31.8%	137	43.3%
Total		639	100.0%	317	100.0%
Regularly use print	0 Not selected	294	46.0%	196	61.7%
journalism	1 Selected	345	54.0%	121	38.3%
Total		639	100.0%	317	100.0%
Regularly use online	0 Not selected	238	37.2%	122	38.6%
journalism	1 Selected	401	62.8%	195	61.4%
Total		639	100.0%	317	100.0%
Regularly use radio	0 Not selected	278	43.6%	174	55.0%
o v	1 Selected	361	56.4%	143	45.0%
Total		639	100.0%	317	100.0%
Regularly use other	0 Not selected	671	99.3%	376	100.0%
miscellaneous	1 Selected	5	0.7%		
Total		676	100.0%	376	100.0%
Regularly use non-media	0 Not selected	667	98.7%	373	99.2%
activity/source	1 Selected	9	1.3%	3	0.8%
Total		676	100.0%	376	100.0%
Regularly use local	0 Not selected	671	99.3%	376	100.0%
publications	1 Selected	5	0.7%		
Total		676	100.0%	376	100.0%
Regularly use email	0 Not selected	666	98.6%	374	99.6%
	1 Selected	9	1.4%	1	0.4%
Total		676	100.0%	376	100.0%
Regularly use internet	0 Not selected	660	97.7%	376	100.0%
searches/other websites	1 Selected	15	2.3%		
Total		676	100.0%	376	100.0%
Regularly use podcasts	0 Not selected	666	98.6%	372	98.9%
	1 Selected	10	1.4%	4	1.1%
Total		676	100.0%	376	100.0%
Find out about RCC	0 Not selected	539	84.3%	286	89.3%
programs thru local	1 Selected	100	15.7%	34	10.7%
newspapers					
Total		639	100.0%	320	100.0%
Find out about RCC	0 Not selected	623	97.5%	312	97.4%
programs thru local TV	1 Selected	16	2.5%	8	2.6%
Total		639	100.0%	320	100.0%
Find out about RCC	0 Not selected	622	97.3%	308	96.1%
programs thru local radio	1 Selected	17	2.7%	12	3.9%
Total		639	100.0%	320	100.0%
Find out about RCC	0 Not selected	598	93.6%	289	90.4%
programs thru local online	1 Selected	41	6.4%	31	9.6%
news outlets					
Total		639	100.0%	320	100.0%

			Own or re	ent home	
		(Own	R	lent
		wN	w%	wN	w%
Find out about RCC	0 Not selected	140	21.9%	100	31.2%
programs thru RCC	1 Selected	500	78.1%	220	68.8%
seasonal program guide					
Total		639	100.0%	320	100.0%
Find out about RCC	0 Not selected	442	69.1%	277	86.6%
programs thru					
CenterStage Professional	1 Selected	197	30.9%	43	13.4%
Touring Artist Series	1 Selected	177	50.770	ч.	13.470
mailer					
Total		639	100.0%	320	100.0%
Find out about RCC	0 Not selected	527	82.4%	244	76.1%
programs thru program	1 Selected	112	17.6%	77	23.9%
flyers			100.000		
Total		639	100.0%	320	100.0%
Find out about RCC	0 Not selected	526	82.3%	261	81.7%
programs thru RCC	1 Selected	113	17.7%	59	18.3%
website		(20)	100.00/	220	100.00/
Total		639	100.0%	320	100.0%
Find out about RCC	0 Not selected	599	93.7%	296	92.4%
programs thru RCC e-	1 Selected	41	6.3%	24	7.6%
Newsletter		(20)	100.00/	220	100.00/
Total		639	100.0%	320	100.0%
Find out about RCC	0 Not selected	570	89.1%	287	89.8%
programs thru social media	1 Selected	70	10.9%	33	10.2%
Total		639	100.0%	320	100.0%
Find out about RCC	0 Not selected	549	85.8%	281	87.7%
	1 Selected	91	83.8% 14.2%	39	12.3%
programs thru email Total	1 Selected	639	14.2%	320	12.5%
Find out about RCC	0 Not selected				
programs thru friends	1 Selected	485	75.9% 24.1%	285 35	<u>89.1%</u> 10.9%
and family	1 Selected	154	24.1%	35	10.9%
Total		639	100.0%	320	100.0%
Find out about RCC	0 Not selected	611	95.6%	314	98.1%
programs thru RCC staff	1 Selected	28	4.4%	6	1.9%
and instructors		20	-++/0	U	1.7/0
Total		639	100.0%	320	100.0%
Find out about RCC	0 Not selected	666	98.6%	372	99.1%
programs thru other	1 Selected	9	1.4%	3/2	0.9%
miscellaneous			1.1/0		0.270
Total		676	100.0%	376	100.0%
Find out about leisure	0 Not selected	397	62.2%	250	78.8%
options thru local	1 Selected	241	37.8%	67	21.2%
newspapers			2.00/0	~ .	/ 0
Total		638	100.0%	318	100.0%

		Own or rent hom							
		(Own	R	Rent				
		wN	w%	wN	w%				
Find out about leisure	0 Not selected	546	85.6%	266	83.7%				
options thru local TV	1 Selected	92	14.4%	52	16.3%				
Total		638	100.0%	318	100.0%				
Find out about leisure	0 Not selected	535	83.9%	283	89.1%				
options thru local radio	1 Selected	103	16.1%	35	10.9%				
Total	·	638	100.0%	318	100.0%				
Find out about leisure	0 Not selected	550	86.2%	260	81.9%				
options thru local online	1 Selected	88	13.8%	58	18.1%				
news outlets									
Total		638	100.0%	318	100.0%				
Find out about leisure	0 Not selected	434	68.0%	207	65.1%				
options thru social media	1 Selected	204	32.0%	111	34.9%				
Total		638	100.0%	318	100.0%				
Find out about leisure	0 Not selected	315	49.4%	151	47.6%				
options thru Internet	1 Selected	323	50.6%	166	52.4%				
search									
Total		638	100.0%	318	100.0%				
Find out about leisure	0 Not selected	490	76.8%	261	82.2%				
options thru email	1 Selected	148	23.2%	56	17.8%				
Total		638	100.0%	318	100.0%				
Find out about leisure	0 Not selected	285	44.8%	184	58.0%				
options thru friends and	1 Selected	352	55.2%	133	42.0%				
family									
Total		638	100.0%	318	100.0%				
Find out about leisure	0 Not selected	596	93.4%	295	92.9%				
options thru Listserv or	1 Selected	42	6.6%	23	7.1%				
Opt-in e-boards/groups									
Total		638	100.0%	318	100.0%				
Find out about leisure	0 Not selected	665	98.5%	372	98.9%				
options thru other	1 Selected	10	1.5%	4	1.1%				
miscellaneous									
Total	-	676	100.0%	376	100.0%				
Find out about leisure	0 Not selected	665	98.4%	369	98.1%				
options thru brochures,	1 Selected	11	1.6%	7	1.9%				
flyers, printed mailers									
Total		676	100.0%	376	100.0%				

* Bold figures indicate significant differences within a demographic group (p<=0.05).

				Leng	gth of residend	ce in Res	ton		
								25 y	vears or
		Less th	an 5 years	5 to	9 years	10 to 2	24 years	n	nore
		wN	w%	wN	w%	wN	w%	wN	w%
Have you ever heard of	1 Yes	300	85.4%	157	96.2%	241	98.0%	286	99.8%
Reston Community	2 No	51	14.6%	6	3.8%	5	2.0%	1	0.2%
Center?									
Total	1	352	100.0%	163	100.0%	246	100.0%	287	100.0%
How familiar are you	1 Very familiar	29	9.6%	23	15.5%	75	31.8%	118	42.3%
with the programs of	2 Somewhat familiar	175	58.7%	104	71.5%	133	56.3%	146	52.3%
Reston Community	with the programs								
Center?	3 Not at all familiar	95	31.8%	19	13.0%	28	11.8%	15	5.3%
	with the programs								
Total	1	299	100.0%	146	100.0%	237	100.0%	279	100.0%
How important would	1 Very important	100	38.8%	61	41.9%	103	45.3%	159	57.1%
you say that RCC is to	2 Somewhat	123	47.9%	62	42.5%	95	41.8%	82	29.5%
the overall quality of life	important								
in Reston?	3 Not very important	25	9.6%	13	9.0%	22	9.6%	28	10.1%
	4 Not at all important	10	3.7%	10	6.6%	7	3.3%	9	3.4%
Total	1	257	100.0%	145	100.0%	226	100.0%	278	100.0%
In your opinion, does	1 Yes	214	90.1%	128	92.6%	187	86.0%	234	91.5%
RCC make Reston a more attractive place to live?	2 No	24	9.9%	10	7.4%	31	14.0%	22	8.5%
Total		238	100.0%	138	100.0%	218	100.0%	255	100.0%
In your opinion, does RCC make Reston a more	1 Yes	109	75.9%	57	78.0%	90	70.4%	133	81.8%
attractive place for a business to locate?	2 No	35	24.1%	16	22.0%	38	29.6%	30	18.2%
Total	•	143	100.0%	73	100.0%	128	100.0%	163	100.0%
In the past 12 months,	1 Yes	129	43.7%	80	54.1%	135	57.3%	173	62.4%
have you and/or a household member									

				Leng	th of residence	ce in Res	ton		
					-			25 y	ears or
		Less th	an 5 years	5 to	9 years	10 to 2	24 years	-	nore
		wN	w%	wN	w%	wN	w%	wN	w%
attended a performance,	2 No	166	56.3%	67	45.9%	100	42.7%	104	37.6%
class, workshop, or event									
at RCC or RCC-									
sponsored event ?									
Total		295	100.0%	147	100.0%	235	100.0%	277	100.0%
These days, about how	1 Multiple times a week	6	4.9%	5	5.9%	15	11.3%	22	13.0%
often do you or other	2 About once a week	5	3.9%	11	13.5%	15	10.9%	18	10.6%
members of your	3 A few times a month	12	10.0%	16	21.0%	28	20.7%	28	16.4%
household participate in	4 Only occasionally	100	81.2%	46	59.6%	77	57.1%	101	60.0%
RCC programs or									
services?									
Total		123	100.0%	78	100.0%	136	100.0%	169	100.0%
Do not use RCC because	0 Not selected	18	50.2%	20	84.6%	16	66.9%	9	45.0%
too busy	1 Selected	18	49.8%	4	15.4%	8	33.1%	10	55.0%
Total		36	100.0%	24	100.0%	25	100.0%	19	100.0%
Do not use RCC because	0 Not selected	34	94.3%	21	85.9%	24	97.6%	16	85.9%
too expensive	1 Selected	2	5.7%	3	14.1%	1	2.4%	3	14.1%
Total		36	100.0%	24	100.0%	25	100.0%	19	100.0%
Do not use RCC because	0 Not selected	28	80.1%	17	69.2%	21	85.0%	14	73.1%
programs offered at	1 Selected	7	19.9%	7	30.8%	4	15.0%	5	26.9%
inconvenient times									
Total		36	100.0%	24	100.0%	25	100.0%	19	100.0%
Do not use RCC because	0 Not selected	30	85.7%	24	100.0%	25	100.0%	19	100.0%
inconvenient location	1 Selected	5	14.3%						
Total		36	100.0%	24	100.0%	25	100.0%	19	100.0%
Do not use RCC because	0 Not selected	34	94.3%	24	100.0%	22	87.9%	18	95.8%
lack of transportation	1 Selected	2	5.7%			3	12.1%	1	4.2%
Total		36	100.0%	24	100.0%	25	100.0%	19	100.0%
Do not use RCC because	0 Not selected	36	100.0%	24	97.6%	18	73.1%	14	75.6%
kids have grown	1 Selected			1	2.4%	7	26.9%	5	24.4%
Total		36	100.0%	24	100.0%	25	100.0%	19	100.0%

				Leng	th of resident	ce in Res	ston		
								25 y	ears or
		Less th	an 5 years	5 to	9 years	10 to	24 years	n	nore
		wN	w%	wN	w%	wN	w%	wN	w%
Do not use RCC because I	0 Not selected	24	68.3%	18	74.3%	19	77.9%	18	93.3%
don't know about current	1 Selected	11	31.7%	6	25.7%	5	22.1%	1	6.7%
programs									
Total		36	100.0%	24	100.0%	25	100.0%	19	100.0%
Do not use RCC because	0 Not selected	26	73.2%	23	97.1%	25	100.0%	19	100.0%
just moved to Reston	1 Selected	10	26.8%	1	2.9%				
Total		36	100.0%	24	100.0%	25	100.0%	19	100.0%
Do not use RCC because	0 Not selected	33	93.7%	21	87.0%	19	78.1%	14	73.1%
not interested in current	1 Selected	2	6.3%	3	13.0%	5	21.9%	5	26.9%
programs									
Total		36	100.0%	24	100.0%	25	100.0%	19	100.0%
Do not use RCC because	0 Not selected	36	100.0%	23	97.1%	22	88.7%	19	100.0%
not interested in	1 Selected			1	2.9%	3	11.3%		
leisure/recreation									
activities									
Total		36	100.0%	24	100.0%	25	100.0%	19	100.0%
Do not use RCC because	0 Not selected	356	99.4%	157	96.3%	249	99.2%	281	96.9%
other miscellaneous	1 Selected	2	0.6%	6	3.7%	2	0.8%	9	3.1%
Total		358	100.0%	163	100.0%	251	100.0%	290	100.0%
Do not use RCC because	0 Not selected	358	100.0%	159	97.6%	249	99.4%	284	98.1%
personal health constraint	1 Selected			4	2.4%	2	0.6%	5	1.9%
or providing care for									
family member									
Total		358	100.0%	163	100.0%	251	100.0%	290	100.0%
Do not use RCC because	0 Not selected	358	100.0%	163	100.0%	244	97.4%	290	100.0%
tried to attend, but	1 Selected					7	2.6%		
difficulty signing									
up/class was cancelled									
Total		358	100.0%		100.0%	251	100.0%	290	100.0%
	1 Yes	117	76.2%	35	54.3%	35	34.9%	28	29.2%

				Lengt	th of residence	e in Res	ton		
								25 у	ears or
		Less th	an 5 years	5 to 9	9 years	10 to 2	24 years	n	nore
		wN	w%	wN	w%	wN	w%	wN	w%
Have you or any	2 No	37	23.8%	29	45.7%	64	65.1%	69	70.8%
member of your family									
ever attended a class,									
workshop, or event at									
RCC or an RCC-									
sponsored event?									
Total		154	100.0%	64	100.0%	99	100.0%	97	100.0%
Program type: Rental of	1 Have	19	8.1%	21	14.9%	64	34.2%	67	30.7%
space for Reston	participated/Currently								
individuals/organizations	participate								
	2 May be interested in	114	48.3%	58	42.2%	55	29.1%	49	22.5%
	participating								
	3 Not ever interested	103	43.6%	59	42.9%	69	36.7%	101	46.7%
Total		236	100.0%	139	100.0%	188	100.0%	217	100.0%
Program type: Drop-in	1 Have	28	10.8%	24	16.9%	73	34.2%	69	28.5%
swim	participated/Currently								
	participate	185		70	53 99/	((20.00/	75	21.00/
	2 May be interested in	175	67.6%	73	52.8%	66	30.8%	75	31.0%
	participating	56	21 (0/	42	20.20/	75	25.00/	00	40 50/
T- (-1	3 Not ever interested		21.6%	42	30.3%	75	35.0%	98	40.5%
Total	1 11	260	100.0%	139 18	100.0%	214	100.0%	243	100.0%
Program type: Learn-to- swim lessons	1 Have	22	8.5%	18	12.9%	58	28.1%	36	15.7%
swim lessons	participated/Currently participate								
	2 May be interested in	101	38.8%	54	38.7%	37	17.8%	27	11.8%
	participating	101	30.0 /0	34	30.7 /0	57	17.070	21	11.0 /0
	3 Not ever interested	138	52.7%	68	48.4%	113	54.1%	167	72.5%
Total	J INGI EVEL IIITELESTEU	261	100.0%	140	100.0%	208	100.0%	230	100.0%
Program type: Water-	1 Have	13	4.8%	2	1.4%	<u> </u>	100.0%	<u> </u>	13.2%
based fitness offerings	participated/Currently	15	-1. 0 /0	4	1.4 /0	39	10.0 /0	30	13.4 /0
based miness offer mgs	participate								
	participate								

				Lengt	th of residence	e in Res	ton		
								25 y	vears or
		Less the	an 5 years	5 to	9 years	10 to 2	24 years	n	nore
		wN	w%	wN	w%	wN	w%	wN	w%
	2 May be interested in	164	61.6%	81	61.5%	92	44.6%	105	45.5%
	participating								
	3 Not ever interested	89	33.5%	49	37.1%	76	36.6%	96	41.3%
Total		265	100.0%	132	100.0%	207	100.0%	231	100.0%
Program type: Arts	1 Have	11	4.1%	18	12.9%	49	24.2%	58	24.4%
education	participated/Currently								
	participate								
	2 May be interested in	177	67.0%	88	62.9%	101	50.4%	101	42.5%
	participating								
	3 Not ever interested	76	28.9%	34	24.2%	51	25.4%	79	33.1%
Total		264	100.0%	140	100.0%	201	100.0%	238	100.0%
Program type:	1 Have	64	22.6%	52	37.4%	103	48.4%	135	54.7%
Community events	participated/Currently								
	participate								
	2 May be interested in	204	71.9%	74	53.0%	85	39.8%	90	36.4%
	participating								
	3 Not ever interested	16	5.5%	13	9.6%	25	11.9%	22	8.9%
Total		284	100.0%	140	100.0%	214	100.0%	246	100.0%
Program type:	1 Have	34	12.6%	32	23.1%	75	38.4%	121	49.6%
Professional artist series	participated/Currently								
at CenterStage	participate								
	2 May be interested in	173	63.9%	84	59.8%	82	41.9%	83	34.2%
	participating								
	3 Not ever interested	64	23.5%	24	17.1%	39	19.8%	39	16.1%
Total		271	100.0%	140	100.0%	195	100.0%	243	100.0%
Program type:	1 Have	11	4.3%	22	17.2%	40	20.9%	23	10.9%
Youth/teen	participated/Currently participate								
	2 May be interested in participating	51	20.4%	19	15.1%	43	22.5%	17	8.3%

				Lengt	th of residence	e in Res	ton		
				U				25 y	ears or
		Less the	an 5 years	5 to 9	9 years	10 to 2	24 years	n	nore
		wN	W%	wN	w%	wN	w%	wN	w%
	3 Not ever interested	190	75.4%	87	67.7%	109	56.6%	168	80.7%
Total		252	100.0%	128	100.0%	192	100.0%	208	100.0%
Program type: Lifelong	1 Have	17	6.4%	17	12.6%	29	14.9%	75	31.4%
learning	participated/Currently								
	participate								
	2 May be interested in	190	71.1%	87	66.7%	131	66.7%	117	49.2%
	participating								
	3 Not ever interested	60	22.5%	27	20.7%	36	18.4%	46	19.5%
Total	-	267	100.0%	131	100.0%	197	100.0%	238	100.0%
Program type: Land-	1 Have	25	9.3%	17	12.6%	42	21.7%	56	24.3%
based fitness/wellness	participated/Currently								
	participate								
	2 May be interested in	198	72.6%	91	68.8%	111	57.7%	109	47.7%
	participating								
	3 Not ever interested	49	18.1%	25	18.7%	40	20.7%	64	27.9%
Total	-	272	100.0%	133	100.0%	193	100.0%	229	100.0%
Program type:	1 Have	8	3.5%	4	3.7%	19	11.5%	29	15.4%
Collaboration and	participated/Currently								
outreach	participate								
	2 May be interested in	175	72.4%	66	56.2%	80	49.8%	77	40.7%
	participating								
	3 Not ever interested	58	24.1%	47	40.1%	62	38.7%	83	43.9%
Total		242	100.0%	118	100.0%	161	100.0%	189	100.0%
Program type: Trips and	1 Have	4	1.6%	9	6.8%	35	18.3%	51	21.9%
tours	participated/Currently								
	participate								
	2 May be interested in	162	62.6%	94	69.0%	103	53.4%	125	53.6%
	participating								
	3 Not ever interested	92	35.7%	33	24.2%	54	28.3%	57	24.5%
Total		258	100.0%	136	100.0%	192	100.0%	234	100.0%
	1 Regularly	69	23.8%	28	19.4%	56	25.5%	89	34.8%

				Leng	gth of residen	ce in Res	ton		
								25 y	ears or
		Less th	nan 5 years	5 to	9 years	10 to 2	24 years	•	nore
		wN	w%	wN	w%	wN	w%	wN	w%
How often would you	2 Occasionally	112	38.9%	72	49.8%	78	35.5%	77	30.2%
like to participate in	3 A few times a year	87	30.2%	34	23.6%	58	26.4%	54	21.1%
RCC programs and	4 No current interest	21	7.1%	10	7.2%	28	12.7%	35	13.8%
activities?	in participating								
Total	·	289	100.0%	144	100.0%	220	100.0%	255	100.0%
Would you like to	1 Yes	249	84.9%	121	80.5%	167	70.6%	192	69.4%
participate in RCC	2 No	44	15.1%	29	19.5%	69	29.4%	85	30.6%
programs/activities more									
than you currently do,									
either now, or in the									
future?									
Total		293	100.0%	150	100.0%	236	100.0%	277	100.0%
To what extent is the	1 (1) Not at all a barrier	86	37.9%	50	47.2%	70	49.8%	95	54.3%
following item a barrier to	2 (2)	59	26.2%	24	22.7%	17	11.8%	30	17.0%
participation in RCC	3 (3)	31	13.9%	11	10.6%	25	18.0%	30	17.1%
programs: Cost/too	4 (4)	31	13.9%	8	7.5%	15	11.0%	15	8.8%
expensive?	5 (5) Significant barrier	18	8.1%	13	11.9%	13	9.4%	5	2.9%
Total		226	100.0%	106	100.0%	140	100.0%	174	100.0%
To what extent is the	1 (1) Not at all a barrier	200	85.4%	100	90.9%	121	84.7%	164	93.5%
following item a barrier to	2 (2)	14	6.2%	3	2.3%	6	4.1%	3	1.9%
participation in RCC	3 (3)	6	2.6%	2	2.1%	9	6.4%	4	2.0%
programs: Lack of	4 (4)	5	2.2%			2	1.6%	1	0.8%
transportation?	5 (5) Significant barrier	8	3.6%	5	4.8%	5	3.2%	3	1.7%
Total		234	100.0%	110	100.0%	143	100.0%	175	100.0%
To what extent is the	1 (1) Not at all a barrier	153	67.1%	74	71.8%	93	64.2%	142	81.5%
following item a barrier to	2 (2)	33	14.4%	9	9.0%	21	14.5%	15	8.8%
participation in RCC	3 (3)	16	6.8%	11	10.6%	15	10.7%	9	5.2%
programs: Locations of	4 (4)	15	6.8%	6	6.0%	8	5.8%	3	1.5%
programming too far/not	5 (5) Significant barrier	11	4.9%	3	2.5%	7	4.8%	5	3.0%
convenient?									

				Leng	th of residence	e in Res	ton		
								25 y	ears or
		Less the	an 5 years	5 to	9 years	10 to 2	24 years	n	nore
		wN	w%	wN	w%	wN	w%	wN	w%
Total		228	100.0%	103	100.0%	145	100.0%	174	100.0%
To what extent is the	1 (1) Not at all a	76	34.6%	44	44.1%	54	39.6%	87	53.9%
following item a barrier	barrier								
to participation in RCC	2 (2)	55	25.1%	9	9.4%	36	26.7%	25	15.4%
programs: Duration of	3 (3)	48	22.2%	34	33.5%	32	23.6%	32	19.5%
commitment?	4 (4)	28	13.0%	9	8.9%	8	6.2%	11	6.8%
	5 (5) Significant	11	5.1%	4	4.1%	5	3.8%	7	4.4%
	barrier		100.000		100.000		100.000		100.000
Total		219	100.0%	101	100.0%	135	100.0%	162	100.0%
To what extent is the following item a barrier	1 (1) Not at all a barrier	21	8.8%	12	10.5%	15	10.7%	40	22.8%
to participation in RCC	2 (2)	40	16.5%	14	12.6%	9	6.5%	18	10.1%
programs: Not enough	3 (3)	66	27.4%	27	24.4%	31	21.7%	33	18.7%
time/too busy?	4 (4)	47	19.4%	16	14.8%	43	29.4%	40	22.8%
	5 (5) Significant	67	27.9%	42	37.7%	46	31.9%	45	25.7%
	barrier								
Total		241	100.0%	111	100.0%	145	100.0%	175	100.0%
To what extent is the following item a barrier	1 (1) Not at all a barrier	36	19.3%	17	16.2%	19	14.8%	49	32.4%
to participation in RCC	2 (2)	21	11.1%	18	17.6%	20	16.1%	36	24.0%
programs: Current	3(3)	51	27.3%	26	25.4%	36	28.1%	31	20.3%
programs are scheduled	4 (4)	37	19.7%	14	14.1%	22	17.1%	21	13.8%
at inconvenient times?	5 (5) Significant barrier	42	22.6%	27	26.6%	31	24.0%	14	9.6%
Total		186	100.0%	103	100.0%	128	100.0%	151	100.0%
To what extent is the	1 (1) Not at all a	66	43.4%	51	70.3%	40	43.2%	71	61.8%
following item a barrier	barrier								
to participation in RCC	2 (2)	35	23.1%	8	11.8%	14	14.9%	12	10.3%
programs: Program	3 (3)	27	17.6%	8	10.7%	21	22.3%	16	13.8%
schedule is inconsistent?	4 (4)	11	7.5%	2	2.9%	11	12.2%	12	10.6%

				Leng	th of resident	ce in Res	ton		
								25 y	ears or
		Less th	an 5 years	5 to	9 years	10 to 2	24 years	•	nore
		wN	w%	wN	w%	wN	w%	wN	w%
	5 (5) Significant	13	8.3%	3	4.3%	7	7.4%	4	3.5%
	barrier								
Total		151	100.0%	72	100.0%	94	100.0%	115	100.0%
To what extent is the	1 (1) Not at all a barrier	105	60.2%	62	75.7%	62	58.8%	87	72.5%
following item a barrier to	2 (2)	31	17.6%	7	9.1%	16	14.8%	12	9.8%
participation in RCC	3 (3)	11	6.1%	7	8.1%	14	12.8%	13	10.5%
programs:	4 (4)	15	8.8%	0	0.3%	5	4.3%	6	5.0%
Classes/programs that I want to take overlap?	5 (5) Significant barrier	13	7.3%	6	6.8%	10	9.3%	3	2.1%
Total	1	174	100.0%	81	100.0%	106	100.0%	120	100.0%
To what extent is the	1 (1) Not at all a	47	20.4%	26	25.9%	48	35.7%	70	43.5%
following item a barrier	barrier								
to participation in RCC	2 (2)	36	15.6%	14	14.6%	20	14.8%	21	12.8%
programs: Lack of	3 (3)	33	14.2%	30	29.9%	30	22.2%	26	16.3%
awareness for existing	4 (4)	55	23.7%	13	13.1%	22	16.1%	24	15.0%
programs?	5 (5) Significant	61	26.2%	17	16.6%	15	11.2%	20	12.3%
	barrier								
Total		231	100.0%	99	100.0%	135	100.0%	162	100.0%
To what extent is the	1 (1) Not at all a	101	58.5%	57	67.6%	87	66.7%	105	69.0%
following item a barrier	barrier								
to participation in RCC	2 (2)	36	21.0%	8	9.3%	17	13.4%	15	10.0%
programs: Difficulty	3 (3)	20	11.7%	14	16.0%	9	6.7%	10	6.8%
with registration?	4 (4)	2	1.3%	1	1.6%	7	5.6%	15	9.7%
	5 (5) Significant	13	7.6%	5	5.5%	10	7.6%	7	4.5%
	barrier								
Total		173	100.0%	85	100.0%	130	100.0%	152	100.0%
To what extent is the	1 (1) Not at all a barrier	70	48.5%	25	43.4%	44	41.4%	69	57.9%
following item a barrier to	2 (2)	31	21.4%	12	20.6%	20	18.6%	21	17.7%
participation in RCC	3 (3)	20	14.2%	10	17.4%	15	13.7%	14	11.8%
programs:	4 (4)	5	3.5%	9	15.5%	11	9.9%	5	4.2%

				Leng	gth of residence	ce in Res	ton		
								25 y	ears or
		Less th	an 5 years	5 to	9 years	10 to 2	24 years	n	nore
		wN	w%	wN	w%	wN	w%	wN	w%
Classes/programs always	5 (5) Significant barrier	18	12.4%	2	3.1%	18	16.4%	10	8.4%
full?									
Total		144	100.0%	58	100.0%	107	100.0%	119	100.0%
To what extent is the	1 (1) Not at all a barrier	10	41.7%	6	44.0%	8	49.5%	10	26.9%
following item a barrier to	2 (2)					1	4.5%	2	5.6%
participation in RCC	3 (3)	1	4.0%			2	13.8%	2	4.1%
programs: Something	4 (4)	2	6.8%	1	6.2%	1	5.3%	6	14.4%
else?	5 (5) Significant barrier	11	47.4%	7	49.8%	4	26.8%	19	48.9%
Total	• • • •	24	100.0%	13	100.0%	15	100.0%	39	100.0%
Do existing recreational	1 Definitely	37	16.4%	29	22.4%	32	16.2%	43	18.1%
and cultural facilities in	2 Probably	131	57.4%	76	59.0%	114	57.2%	131	55.7%
Reston meet current	3 Probably not	45	19.6%	23	17.7%	39	19.4%	54	22.9%
demand?	4 Definitely not	15	6.7%	1	0.9%	14	7.2%	8	3.3%
Total		229	100.0%	130	100.0%	200	100.0%	236	100.0%
Have you experienced any	1 No, I haven't had	68	53.3%	45	49.9%	95	57.3%	110	61.3%
difficulty trying to sign up	difficulty signing up for								
for RCC programs/use	programs								
RCC facilities?	2 Yes, I have had	55	42.9%	41	45.7%	63	38.4%	64	35.3%
	difficulty when I tried								
	to sign up								
	3 I didn't even try to	5	3.9%	4	4.4%	7	4.3%	6	3.4%
	sign up because of								
	expected demand								
Total		128	100.0%	90	100.0%	165	100.0%	180	100.0%
How important is it to you	1 Very important	79	34.4%	31	22.1%	68	31.8%	88	34.5%
that RCC continues to	2 Important	86	37.4%	59	42.2%	68	32.0%	82	32.0%
update existing facilities	3 Somewhat Important	43	18.9%	26	18.5%	41	19.2%	32	12.6%
and carry out renovations?	4 Slightly important	13	5.8%	10	7.3%	19	9.1%	32	12.5%
	5 Not at all important	8	3.6%	14	9.9%	17	7.9%	21	8.4%
Total	· •	230	100.0%	140	100.0%	214	100.0%	255	100.0%
	1 Very interested	109	37.7%	38	26.0%	63	26.6%	65	23.6%

				Leng	gth of residence	e in Res	Length of residence in Reston							
								25 y	ears or					
		Less th	an 5 years	5 to	9 years	10 to 2	24 years	n	nore					
		wN	w%	wN	w%	wN	w%	wN	w%					
How interested would	2 Interested	71	24.5%	33	22.3%	36	15.4%	54	19.5%					
you be in Reston having	3 Somewhat interested	44	15.1%	31	20.6%	54	23.1%	49	17.6%					
a larger venue in which	4 Slightly interested	33	11.4%	18	11.8%	32	13.4%	32	11.5%					
to see music, dance, film	5 Not at all interested	17	6.0%	16	10.6%	25	10.6%	41	14.9%					
screenings, or other	6 I think RCC's	16	5.4%	13	8.6%	26	10.9%	36	12.9%					
types of performances	existing facilities													
that require a big stage	(CenterStage and													
to host?	RCC Community													
	Room) are sufficient													
Total		289	100.0%	148	100.0%	236	100.0%	277	100.0%					
If an arts venue is built	1 Very supportive	111	42.6%	48	38.2%	63	30.1%	88	34.6%					
by a developer, do you	2 Supportive	83	31.7%	48	37.8%	66	31.4%	72	28.3%					
support RCC operating	3 Somewhat	38	14.5%	16	12.9%	35	16.6%	33	13.2%					
the venue on behalf of	supportive													
the community?	4 Slightly supportive	12	4.6%	8	6.1%	16	7.8%	14	5.6%					
	5 Not at all supportive	17	6.6%	6	5.0%	29	14.1%	47	18.3%					
Total		262	100.0%	127	100.0%	209	100.0%	254	100.0%					
Do you support RCC	1 Very supportive	38	15.4%	20	16.3%	21	10.2%	41	16.0%					
financing the building of a	2 Supportive	65	26.1%	27	22.0%	49	23.4%	58	22.8%					
new arts venue by means	3 Somewhat supportive	41	16.7%	25	20.1%	43	20.8%	38	14.7%					
of a bond issue?	4 Slightly supportive	33	13.4%	10	8.4%	28	13.5%	26	10.0%					
	5 Not at all supportive	70	28.3%	42	33.3%	67	32.2%	93	36.5%					
Total		247	100.0%	125	100.0%	209	100.0%	255	100.0%					
Before today, were you	1 Yes	85	28.4%	61	40.3%	122	50.0%	184	66.3%					
aware that RCC is	2 No	214	71.6%	90	59.7%	122	50.0%	94	33.7%					
supported through this														
property tax?														
Total		298	100.0%	150	100.0%	244	100.0%	278	100.0%					

				Leng	gth of residence	ce in Res	ton		
					-			25 y	ears or
		Less th	an 5 years	5 to	9 years	10 to 2	24 years	n	nore
		wN	w%	wN	w%	wN	w%	wN	w%
If more tax money was	1 Increase the	88	36.0%	30	26.3%	51	27.0%	74	34.1%
available to RCC due to	number/types of								
new revenue, which of the	programs								
following statements	2 Increase accessibility	90	37.0%	33	28.5%	68	36.5%	68	31.3%
comes closest to your	to programming by								
view? RCC should	lowering prices/fees								
	3 Add features to	49	19.9%	39	33.7%	46	24.7%	43	19.7%
	programs and facilities								
	4 Other miscellaneous	6	2.6%%	5	4.7%	8	4.0%	9	4.4%
	6 Combination of	2	0.7%			3	1.6%	1	0.7%
	choices 1 through 3								
	7 Lower property taxes,	4	1.6%	7	6.4%	10	5.5%	11	4.9%
	get rid of special district								
	tax, return funds to								
	taxpayers								
	8 Maintenance of	3	1.2%			1	0.6%	4	2.0%
	current facilities								
	9 Build new/additional	2	1.0%	1	0.5%			6	2.8%
	facility								
Total		244	100.0%	116	100.0%	189	100.0%	215	100.0%
Do you support an	1 Very supportive	174	63.8%	70	49.1%	112	48.7%	141	54.1%
income-based fee waiver	2 Supportive	52	18.9%	40	28.1%	61	26.5%	60	23.1%
program to help people	3 Somewhat supportive	23	8.3%	14	9.9%	30	13.1%	33	12.6%
with limited means	4 Slightly supportive	21	7.7%	9	6.4%	16	7.0%	11	4.1%
participate in RCC	5 Not at all supportive	4	1.4%	9	6.5%	11	4.8%	16	6.1%
programming?									
Total		273	100.0%	142	100.0%	230	100.0%	261	100.0%
Regularly use Facebook	0 Not selected	128	42.9%	80	53.5%	107	45.1%	174	62.5%
	1 Selected	171	57.1%	70	46.5%	130	54.9%	105	37.5%
Total	-	300	100.0%	150	100.0%	237	100.0%	279	100.0%
Regularly use Twitter	0 Not selected	240	80.1%	124	82.4%	205	86.6%	260	93.2%

				Leng	gth of residence	ce in Res	ton		
								25 y	ears or
		Less th	an 5 years	5 to	9 years	10 to 2	24 years	n	nore
		wN	w%	wN	w%	wN	w%	wN	w%
	1 Selected	60	19.9%	26	17.6%	32	13.4%	19	6.8%
Total		300	100.0%	150	100.0%	237	100.0%	279	100.0%
Regularly use Instagram	0 Not selected	189	63.2%	114	76.0%	185	78.1%	238	85.1%
	1 Selected	110	36.8%	36	24.0%	52	21.9%	42	14.9%
Total		300	100.0%	150	100.0%	237	100.0%	279	100.0%
Regularly use ListServ or	0 Not selected	251	83.8%	110	73.4%	184	77.7%	227	81.4%
Opt-in electronic groups	1 Selected	48	16.2%	40	26.6%	53	22.3%	52	18.6%
Total		300	100.0%	150	100.0%	237	100.0%	279	100.0%
Regularly use broadcast	0 Not selected	187	62.5%	83	54.9%	87	36.8%	83	29.7%
television	1 Selected	112	37.5%	68	45.1%	150	63.2%	196	70.3%
Total		300	100.0%	150	100.0%	237	100.0%	279	100.0%
Regularly use streaming	0 Not selected	170	56.6%	83	54.9%	168	70.9%	204	73.2%
television	1 Selected	130	43.4%	68	45.1%	69	29.1%	75	26.8%
Total		300	100.0%	150	100.0%	237	100.0%	279	100.0%
Regularly use print	0 Not selected	207	69.0%	91	60.5%	114	48.0%	81	28.9%
journalism	1 Selected	93	31.0%	59	39.5%	123	52.0%	199	71.1%
Total		300	100.0%	150	100.0%	237	100.0%	279	100.0%
Regularly use online	0 Not selected	92	30.7%	55	36.7%	95	40.2%	124	44.5%
journalism	1 Selected	208	69.3%	95	63.3%	142	59.8%	155	55.5%
Total		300	100.0%	150	100.0%	237	100.0%	279	100.0%
Regularly use radio	0 Not selected	154	51.4%	74	49.3%	108	45.4%	121	43.5%
	1 Selected	146	48.6%	76	50.7%	130	54.6%	158	56.5%
Total		300	100.0%	150	100.0%	237	100.0%	279	100.0%
Regularly use other	0 Not selected	356	99.5%	163	100%	248	98.9%	286	98.8%
miscellaneous	1 Selected	2	0.5%			3	1.1%	3	1.2%
Total		358	100%	163	100%	251	100%	290	100%
Regularly use non-media	0 Not selected	354	98.9%	163	99.6%	247	98.8%	287	99.0%
activity/source	1 Selected	4	1.1%	1	0.4%	3	1.2%	3	1.0%
Total		358	100%		100%		100%		100%
	0 Not selected	357	99.9%	162	99.3%	249	99.4%	288	99.4%

				Leng	th of resident	ce in Res	ton		
				0				25 y	ears or
		Less th	an 5 years	5 to	9 years	10 to 2	24 years		nore
		wN	w%	wN	w%	wN	w%	wN	w%
Regularly use local	1 Selected	1	0.2%	1	0.7%	2	0.6%	2	0.6%
publications									
Total		358	100.0%	163	100.0%	251	100.0%	290	100.0%
Regularly use email	0 Not selected	356	99.5%	160	97.8%	249	99.5%	286	98.6%
	1 Selected	2	0.5%	4	2.2%	1	0.5%	4	1.4%
Total		358	100.0%	163	100.0%	251	100.0%	290	100.0%
Regularly use internet	0 Not selected	355	99.3%	162	98.8%	247	98.6%	283	97.7%
searches/other websites	1 Selected	2	0.7%	2	1.1%	3	1.4%	7	2.3%
Total		358	100.0%	163	100.0%	251	100.0%	290	100.0%
Regularly use podcasts	0 Not selected	350	97.9%	162	99.3%	248	98.9%	288	99.3%
	1 Selected	8	2.1%	1	0.7%	3	1.1%	2	0.7%
Total		358	100.0%	163	100.0%	251	100.0%	290	100.0%
Find out about RCC	0 Not selected	275	91.8%	141	91.6%	203	85.5%	214	76.8%
programs thru local	1 Selected	25	8.2%	13	8.4%	34	14.5%	65	23.2%
newspapers									
Total		300	100.0%	154	100.0%	237	100.0%	279	100.0%
Find out about RCC	0 Not selected	294	98.0%	148	96.5%	231	97.6%	271	97.0%
programs thru local TV	1 Selected	6	2.0%	5	3.5%	6	2.4%	8	3.0%
Total		300	100.0%	154	100.0%	237	100.0%	279	100.0%
Find out about RCC	0 Not selected	285	94.9%	153	99.6%	232	97.7%	271	97.0%
programs thru local radio	1 Selected	15	5.1%	1	0.4%	5	2.3%	8	3.0%
Total		300	100.0%	154	100.0%	237	100.0%	279	100.0%
Find out about RCC	0 Not selected	280	93.5%	141	91.5%	215	90.9%	262	93.7%
programs thru local online	1 Selected	20	6.5%	13	8.5%	22	9.1%	17	6.3%
news outlets									
Total		300	100.0%	154	100.0%	237	100.0%	279	100.0%
Find out about RCC	0 Not selected	112	37.3%	49	32.0%	41	17.4%	45	16.2%
programs thru RCC	1 Selected	188	62.7%	105	68.0%	196	82.6%	234	83.8%
seasonal program guide									
Total		300	100.0%	154	100.0%	237	100.0%	279	100.0%
	0 Not selected	272	90.8%	123	80.3%	167	70.6%	165	59.2%

				Leng	th of resident	ce in Res	ton		
								25 y	ears or
		Less th	an 5 years	5 to	9 years	10 to 2	24 years	-	nore
		wN	w%	wN	w%	wN	w%	wN	w%
Find out about RCC	1 Selected	28	9.2%	30	19.7%	70	29.4%	114	40.8%
programs thru									
CenterStage Professional									
Touring Artist Series									
mailer									
Total		300	100.0%	154	100.0%	237	100.0%	279	100.0%
Find out about RCC	0 Not selected	237	79.0%	131	85.3%	186	78.3%	224	80.3%
programs thru program flyers	1 Selected	63	21.0%	23	14.7%	51	21.7%	55	19.7%
Total	•	300	100.0%	154	100.0%	237	100.0%	279	100.0%
Find out about RCC	0 Not selected	247	82.4%	131	84.9%	186	78.4%	233	83.3%
programs thru RCC	1 Selected	53	17.6%	23	15.1%	51	21.6%	47	16.7%
website									
Total		300	100.0%	154	100.0%	237	100.0%	279	100.0%
Find out about RCC	0 Not selected	280	93.4%	139	90.5%	223	94.1%	262	93.8%
programs thru RCC e-	1 Selected	20	6.6%	15	9.5%	14	5.9%	17	6.2%
Newsletter									
Total	1	300	100.0%	154	100.0%	237	100.0%	279	100.0%
Find out about RCC	0 Not selected	269	89.5%	140	91.2%	204	85.9%	254	91.1%
programs thru social media	1 Selected	31	10.5%	14	8.8%	33	14.1%	25	8.9%
Total		300	100.0%	154	100.0%	237	100.0%	279	100.0%
Find out about RCC	0 Not selected	271	90.2%	138	89.8%	201	84.6%	231	82.8%
programs thru email	1 Selected	29	9.8%	16	10.2%	36	15.4%	48	17.2%
Total		300	100.0%	154	100.0%	237	100.0%	279	100.0%
Find out about RCC	0 Not selected	268	89.5%	126	82.0%	181	76.3%	204	72.9%
programs thru friends	1 Selected	31	10.5%	28	18.0%	56	23.7%	76	27.1%
and family									
Total	Γ	300	100.0%	154	100.0%	237	100.0%	279	100.0%
	0 Not selected	299	99.7%	154	100.0%	223	94.3%	259	92.8%

		Length of residence in Reston								
					-			25 y	ears or	
		Less th	an 5 years	5 to	9 years	10 to 2	24 years	r	nore	
		wN	w%	wN	w%	wN	w%	wN	w%	
Find out about RCC	1 Selected	1	0.3%			13	5.7%	20	7.2%	
programs thru RCC										
staff and instructors										
Total		300	100.0%	154	100.0%	237	100.0%	279	100.0%	
Find out about RCC	0 Not selected	352	98.3%	162	99.1%	249	99.3%	285	98.5%	
programs thru other	1 Selected	6	1.7%	1	0.9%	2	0.7%	4	1.5%	
miscellaneous										
Total		358	100.0%	163	100.0%	251	100.0%	290	100.0%	
Find out about leisure	0 Not selected	242	81.9%	124	81.0%	156	65.2%	132	47.5%	
options thru local	1 Selected	54	18.1%	29	19.0%	83	34.8%	146	52.5%	
newspapers										
Total		296	100.0%	153	100.0%	240	100.0%	278	100.0%	
Find out about leisure	0 Not selected	268	90.5%	121	79.2%	207	86.4%	227	81.6%	
options thru local TV	1 Selected	28	9.5%	32	20.8%	33	13.6%	51	18.4%	
Total		296	100.0%	153	100.0%	240	100.0%	278	100.0%	
Find out about leisure	0 Not selected	262	88.4%	131	86.0%	202	84.2%	233	84.1%	
options thru local radio	1 Selected	34	11.6%	21	14.0%	38	15.8%	44	15.9%	
Total		296	100.0%	153	100.0%	240	100.0%	278	100.0%	
Find out about leisure	0 Not selected	252	85.3%	116	76.2%	207	86.5%	244	87.8%	
options thru local online	1 Selected	44	14.7%	36	23.8%	32	13.5%	34	12.2%	
news outlets										
Total		296	100.0%	153	100.0%	240	100.0%	278	100.0%	
Find out about leisure	0 Not selected	164	55.4%	116	76.3%	149	62.4%	217	78.3%	
options thru social media	1 Selected	132	44.6%	36	23.7%	90	37.6%	60	21.7%	
Total		296	100.0%	153	100.0%	240	100.0%	278	100.0%	
Find out about leisure	0 Not selected	114	38.5%	85	55.9%	113	47.1%	161	57.8%	
options thru Internet	1 Selected	182	61.5%	67	44.1%	127	52.9%	117	42.2%	
search										
Total	I	296	100.0%	153	100.0%	240	100.0%	278	100.0%	
Find out about leisure	0 Not selected	248	83.7%	129	84.2%	173	72.2%	212	76.2%	
options thru email	1 Selected	48	16.3%	24	15.8%	67	27.8%	66	23.8%	

		Length of residence in Reston							
								25 y	ears or
		Less th	an 5 years	5 to	9 years	10 to 24 years		n	nore
		wN	w%	wN	w%	wN	w%	wN	w%
Total		296	100.0%	153	100.0%	240	100.0%	278	100.0%
Find out about leisure	0 Not selected	148	50.0%	97	63.5%	98	40.7%	130	46.8%
options thru friends and	1 Selected	148	50.0%	56	36.5%	142	59.3%	148	53.2%
family									
Total		296	100.0%	153	100.0%	240	100.0%	278	100.0%
Find out about leisure	0 Not selected	274	92.7%	137	89.7%	225	93.8%	265	95.6%
options thru Listserv or	1 Selected	22	7.3%	16	10.3%	15	6.2%	12	4.4%
Opt-in e-boards/groups									
Total		296	100.0%	153	100.0%	240	100.0%	278	100.0%
Find out about leisure	0 Not selected	353	98.8%	163	99.9%	249	99.5%	281	97.2%
options thru other	1 Selected	4	1.2%	0	0.1%	1	0.5%	8	2.8%
miscellaneous									
Total		358	100.0%	163	100.0%	251	100.0%	290	100.0%
Find out about leisure	0 Not selected	355	99.1%	159	97.6%	246	98.0%	284	98.1%
options thru brochures,	1 Selected	3	0.9%	4	2.4%	5	2.0%	6	1.9%
flyers, printed mailers									
Total		358	100.0%	163	100.0%	251	100.0%	290	100.0%

* Bold figures indicate significant differences within a demographic group (p<=0.05).

		Have ch	nildren under	18 living	at home
		NT	1 '1 1		, have
		wN	w%	wN	ldren
	1 37				W%
Have you ever heard of	1 Yes	681	93.0%	185	94.1%
Reston Community	2 No	52	7.0%	12	5.9%
Center?		720	100.00/	100	100.00/
Total	4 37 6 11	732	100.0%	196	100.0%
How familiar are you	1 Very familiar 2 Somewhat familiar	158	23.6%	56	30.2%
with the programs of		385	57.2%	117	63.6%
Reston Community Center?	with the programs 3 Not at all familiar	120	10.20/	11	()0/
Center :		130	19.3%	11	6.2%
Total	with the programs	673	100.0%	105	100.00/
	1 Vom immontant	291	47.0%	185 75	<u>100.0%</u> 42.7%
How important would you say that RCC is to the	1 Very important				
overall quality of life in	2 Somewhat important	244	39.4%	80	45.6%
Reston?	3 Not very important	61	9.8%	13	7.3%
	4 Not at all important	24	3.8%	8	4.3%
Total	1 37	620	100.0%	176	100.0%
In your opinion, does	1 Yes	533	91.4%	142	86.8%
RCC make Reston a more	2 No	50	8.6%	22	13.2%
attractive place to live?		502	100.00/	1(2	100.00/
Total	4 \$7	583	100.0%	163	100.0%
In your opinion, does	1 Yes	272	79.9%	66	66.7%
RCC make Reston a	2 NI-	(0	20.10/	22	22.20/
more attractive place for a business to locate?	2 No	68	20.1%	33	33.3%
Total		341	100.0%	99	100.0%
In the past 12 months,	1 Yes	328	49.7%	121	<u>66.5%</u>
have you and/or a	1 1 65	320	47.770	121	00.570
household member					
attended a performance,					
class, workshop, or event	2 No	331	50.3%	61	33.5%
at RCC or RCC-					
sponsored event ?					
Total		659	100.0%	183	100.0%
These days, about how	1 Multiple times a week	34	10.5%	100	9.3%
often do you or other					
members of your	2 About once a week	34	10.5%	7	5.6%
household participate in	3 A few times a month	48	14.6%	23	19.4%
RCC programs or					
services?	4 Only occasionally	211	64.5%	78	65.7%
Total		327	100.0%	119	100.0%
Do not use RCC because	0 Not selected	47	61.9%	8	59.7%
too busy	1 Selected	29	38.1%	6	40.3%
Total		76	100.0%	14	100.0%
Do not use RCC because	0 Not selected	73	95.9%	14	100.0%
too expensive	1 Selected	3	4.1%	T	100.070
Total	1 50100104	76	100.0%	14	100.0%

		Have ch	nildren under	18 living	at home
		No c	hildren		, have ldren
		wN	w%	wN	w%
Do not use RCC because	0 Not selected	58	76.6%	11	79.5%
programs offered at	1 Selected	18	23.4%	3	20.5%
inconvenient times	1 beleeted	10	23.170	5	20.070
Total		76	100.0%	14	100.0%
Do not use RCC because	0 Not selected	71	93.3%	14	100.0%
inconvenient location	1 Selected	5	6.7%		1001070
Total	1.000000	76	100.0%	14	100.0%
Do not use RCC because	0 Not selected	72	95.0%	14	100.0%
lack of transportation	1 Selected	4	5.0%	11	100.070
Total	1 beleeted	76	100.0%	14	100.0%
Do not use RCC because	0 Not selected	69	91.0%	10	72.5%
kids have grown	1 Selected	7	9.0%	4	27.5%
Total	1 Stittle	76	100.0%	14	100.0%
Do not use RCC because I	0 Not selected	57	74.9%	14	82.6%
don't know about current	1 Selected	19	25.1%	2	17.4%
	1 Selected	19	23.170	2	17.470
programs Total		76	100.0%	14	100.0%
Do not use RCC because	0 Not selected	70	92.2%	14	83.9%
just moved to Reston	1 Selected	6	92.2% 7.8%	2	16.1%
Total	1 Selected	76	100.0%	14	10.1%
Do not use RCC because	0 Not colorid	64	84.2%	14	
	0 Not selected	12		3	80.0%
not interested in current	1 Selected	12	15.8%	3	20.0%
programs Total		76	100.0%	14	100.0%
Do not use RCC because	0 Not colocial	70	98.1%	197	
other miscellaneous	0 Not selected			197	98.9%
	1 Selected	14	1.9%		1.1%
Total	0 Net este d	741	100.0%	199	100.0%
Do not use RCC because	0 Not selected	732	98.8%	197	98.8%
personal health	1 Selected	9	1.2%	2	1.2%
constraint or providing					
care for family member Total		741	100.0%	199	100.0%
Do not use RCC because	0 Not selected	735	99.2%		99.7%
				198	
tried to attend, but difficulty signing	1 Selected	6	0.8%	1	0.3%
up/class was cancelled					
Total		741	100.0%	100	100.00/
Do not use RCC because	0 Not selected	73		199 14	100.0%
not interested in		3	95.5%	14	100.0%
leisure/recreation	1 Selected	3	4.5%		
activities		76	100.00/	1.4	100.00/
Total	1 Vaa	76	100.0%	14	100.0%
Have you or any member	1 Yes	169	53.7%	24	41.7%
of your family ever	2 No	146	46.3%	33	58.3%

		Have children under 18 living at l			
		No c	children		, have ldren
		wN	w%	wN	w%
attended a class,					
workshop, or event at					
RCC or an RCC-					
sponsored event?					
Total	1	315	100.0%	57	100.0%
Program type: Rental of	1 Have	95	17.4%	52	34.5%
space for Reston	participated/Currently				
individuals/organizations	participate	102	25 40/	52	25 (0/
	2 May be interested in	193	35.4%	53	35.6%
	participating 3 Not ever interested	257	47.2%	45	29.9%
Total	5 Not ever interesteu	544	100.0%	150	100.0%
Program type: Drop-in	1 Have	<u> </u>	100.0% 16.6%	65	<u> </u>
swim	participated/Currently participate	91	10.0 /0	05	30.0 /0
	2 May be interested in participating	257	43.9%	87	50.6%
	3 Not ever interested	231	39.5%	20	11.4%
Total		585	100.0%	172	100.0%
Program type: Learn-to-	1 Have	39	6.9%	69	40.0%
swim lessons	participated/Currently participate				
	2 May be interested in participating	119	20.8%	70	40.5%
	3 Not ever interested	413	72.3%	34	19.5%
Total		571	100.0%	172	100.0%
Program type: Water-	1 Have	53	9.1%	13	8.3%
based fitness offerings	participated/Currently participate				
	2 May be interested in participating	295	51.2%	98	60.6%
	3 Not ever interested	229	39.7%	51	31.2%
Total	1	577	100.0%	162	100.0%
Program type: Arts education	1 Have participated/Currently participate	73	12.5%	42	25.0%
	2 May be interested in participating	318	54.8%	95	56.2%
	3 Not ever interested	191	32.8%	32	18.8%
Total		581	100.0%	170	100.0%
Program type: Community events	1 Have participated/Currently	226	37.1%	86	49.6%
	participate 2 May be interested in participating	331	54.4%	75	42.8%

		Have ch	at home			
		No c	hildren		, have ldren	
		wN	w%	wN w%		
	3 Not ever interested	52	8.6%	13	7.6%	
Total		609	100.0%	174	100.0%	
Program type:	1 Have	175	29.6%	53	31.8%	
Professional artist series at	participated/Currently					
CenterStage	participate					
	2 May be interested in	300	50.8%	77	45.7%	
	participating					
	3 Not ever interested	116	19.6%	38	22.5%	
Total		591	100.0%	168	100.0%	
Program type:	1 Have	29	5.5%	57	33.4%	
Youth/teen	participated/Currently					
	participate	24			44.00/	
	2 May be interested in participating	34	6.5%	75	44.2%	
	3 Not ever interested	467	88.0%	38	22.4%	
Total		530	100.0%	170	100.0%	
Program type: Lifelong	1 Have	102	17.4%	22	13.2%	
learning	participated/Currently					
	participate					
	2 May be interested in	366	62.5%	108	66.1%	
	participating	110	20.404		2 0.00/	
	3 Not ever interested	118	20.1%	34	20.8%	
Total	1 11	586	100.0%	164	100.0%	
Program type: Land-based fitness/wellness	1 Have	103	17.8%	21	13.0%	
nuless/wenness	participated/Currently participate					
	2 May be interested in	343	59.1%	110	68.4%	
	participating					
	3 Not ever interested	134	23.1%	30	18.5%	
Total		580	100.0%	161	100.0%	
Program type:	1 Have	36	7.4%	11	8.0%	
Collaboration and	participated/Currently					
outreach	participate	272	55 10/	96	(0.20/	
	2 May be interested in	272	55.1%	86	60.2%	
	participating 3 Not ever interested	105	27.50/	15	31.8%	
Total	5 Not ever interested	185	37.5%	45	100.0%	
Total Program type: Trips and	1 Have	493 76	100.0% 13.3%	143 13	8.6%	
tours	participated/Currently participate	70	15.5%	15	8.0%	
	2 May be interested in participating	341	59.2%	86	55.3%	
	3 Not ever interested	158	27.5%	56	36.1%	
Total		575	100.0%	156	100.0%	

		Have ch	nildren under	18 living	at home	
		No c	hildren	Yes, have children		
		wN	W%	wN	w%	
How often would you	1 Regularly	173	27.5%	37	20.5%	
like to participate in	2 Occasionally	214	33.9%	89	49.8%	
RCC programs and	3 A few times a year	171	27.1%	40	22.2%	
activities?	4 No current interest	73	11.6%	13	7.5%	
	in participating	15	11.0 /0	15	1.570	
Total	in participating	631	100.0%	178	100.0%	
Would you like to	1 Yes	499	75.2%	141	76.5%	
participate in RCC	2 No	164	24.8%	43	23.5%	
programs/activities more	2110	101	21.070	15	23.370	
than you currently do,						
either now, or in the						
future?						
Total		663	100.0%	184	100.0%	
To what extent is the	1 (1) Not at all a	230	50.4%	46	37.6%	
following item a barrier	barrier					
to participation in RCC	2 (2)	96	20.9%	24	19.8%	
programs: Cost/too		65	14.3%	18	14.5%	
expensive?	4 (4)	51	11.2%	11	9.0%	
•	5 (5) Significant	14	3.1%	23	19.1%	
	barrier		011/0		1701 /0	
Total		457	100.0%	122	100.0%	
To what extent is the	1 (1) Not at all a barrier	422	90.3%	114	90.5%	
following item a barrier to	2 (2)	19	4.1%	4	3.3%	
participation in RCC	3 (3)	16	3.4%	2	1.2%	
programs: Lack of	4 (4)	5	1.1%	2	1.6%	
transportation?	5 (5) Significant barrier	5	1.2%	4	3.4%	
Total	5 (5) Significant Suffer	467	100.0%	126	100.0%	
To what extent is the	1 (1) Not at all a barrier	336	73.2%	84	67.7%	
following item a barrier to	$\frac{1}{2} (2)$	52	11.3%	18	14.5%	
participation in RCC	3 (3)	30	6.4%	13	10.8%	
programs: Locations of	4 (4)	28	6.0%	4	3.4%	
programming too far/not	5 (5) Significant barrier	14	3.0%	4	3.5%	
convenient?	5 (5) Significant barrier	14	5.070	Т	5.570	
Total	•	459	100.0%	123	100.0%	
To what extent is the	1 (1) Not at all a barrier	179	41.3%	54	47.2%	
following item a barrier to	2 (2)	86	19.8%	26	22.6%	
participation in RCC	3 (3)	107	24.6%	25	21.5%	
programs: Duration of	4 (4)	42	9.8%	7	5.8%	
commitment?	5 (5) Significant barrier	19	4.5%	3	2.9%	
Total		434	100.0%	115	100.0%	
To what extent is the	1 (1) Not at all a barrier	70	14.9%	8	6.1%	
following item a barrier to	2 (2)	55	11.7%	16	12.8%	
participation in RCC	3 (3)	115	24.5%	28	22.1%	
programs: Not enough	4 (4)	97	20.6%	31	24.6%	
time/too busy?	5 (5) Significant barrier	133	28.4%	43	34.4%	

		Have c	hildren under	18 living	at home
		No	children		, have ldren
		wN	w%	wN	w%
Total		470	100.0%	126	100.0%
To what extent is the	1 (1) Not at all a barrier	103	26.2%	12	11.4%
following item a barrier to	2 (2)	65	16.7%	23	21.2%
participation in RCC	3 (3)	99	25.3%	31	29.1%
programs: Current	4 (4)	59	14.9%	20	18.2%
programs are scheduled at	5 (5) Significant barrier	66	16.9%	22	20.1%
inconvenient times?					
Total		392	100.0%	107	100.0%
To what extent is the	1 (1) Not at all a barrier	162	54.8%	44	51.8%
following item a barrier to	2 (2)	46	15.5%	15	17.9%
participation in RCC	3 (3)	45	15.2%	16	18.8%
programs: Program	4 (4)	25	8.6%	7	8.0%
schedule is inconsistent?	5 (5) Significant barrier	17	5.9%	3	3.4%
Total		296	100.0%	84	100.0%
To what extent is the	1 (1) Not at all a barrier	230	67.9%	52	59.8%
following item a barrier to	2 (2)	43	12.8%	17	19.5%
participation in RCC	3 (3)	30	8.7%	8	8.6%
programs:	4 (4)	19	5.5%	6	6.3%
Classes/programs that I want to take overlap?	5 (5) Significant barrier	17	5.1%	5	5.8%
Total		339	100.0%	88	100.0%
To what extent is the	1 (1) Not at all a barrier	130	29.3%	37	31.3%
following item a barrier to	2 (2)	59	13.2%	23	19.3%
participation in RCC	3 (3)	81	18.3%	23	20.1%
programs: Lack of	4 (4)	91	20.5%	14	11.9%
awareness for existing	5 (5) Significant barrier	83	18.7%	21	17.4%
programs?	5 (5) Significant Suffer	05	10.770	21	17.170
Total		443	100.0%	119	100.0%
To what extent is the	1 (1) Not at all a	250	67.3%	69	64.5%
following item a barrier	barrier				
to participation in RCC	2 (2)	39	10.5%	26	24.5%
programs: Difficulty	3 (3)	42	11.3%	5	5.0%
with registration?	4 (4)	23	6.2%	1	0.5%
	5 (5) Significant	18	4.7%	6	5.4%
	barrier				
Total		371	100.0%	107	100.0%
To what extent is the	1 (1) Not at all a barrier	151	52.3%	36	41.1%
following item a barrier to	2 (2)	51	17.7%	27	31.3%
participation in RCC	3 (3)	35	12.0%	13	14.3%
programs:	4 (4)	22	7.7%	6	6.9%
Classes/programs always	5 (5) Significant barrier	30	10.3%	6	6.4%
full?				-	
Total		289	100.0%	87	100.0%
	1 (1) Not at all a barrier	23	44.2%	7	32.6%

		Have c	hildren under	18 living	at home
		No	hildren		, have ldren
		No childrenwNw%		wN	w%
To what extent is the	2 (2)	2	4.6%	WIN	W /0
following item a barrier to	3 (3)	2	4.0%	2	9.9%
participation in RCC	4 (4)	6	12.1%	2	9.970
programs: Something	5 (5) Significant barrier	18	34.6%	13	57.5%
else?	5 (5) Significant barrier	18	54.0%	15	57.5%
Total		52	100.0%	23	100.0%
Do existing recreational	1 Definitely	83	15.4%	33	19.7%
and cultural facilities in	2 Probably	322	59.8%	91	54.0%
Reston meet current	3 Probably not	110	20.3%	33	19.7%
demand?	4 Definitely not	24	4.5%	11	6.6%
Total	4 Definitely not	539	100.0%	169	100.0%
Have you experienced any	1 No, I haven't had	212	59.5%	76	54.6%
difficulty trying to sign up	difficulty signing up for	212	57.570	70	54.070
for RCC programs/use	programs				
RCC facilities?	2 Yes, I have had	132	37.1%	61	43.6%
Ree lucilities.	difficulty when I tried	152	57.170	01	+3.070
	to sign up				
	3 I didn't even try to	12	3.4%	3	1.9%
	sign up because of	12	5.470	5	1.770
	expected demand				
Total	expected demand	356	100.0%	140	100.0%
How important is it to you	1 Very important	167	28.9%	64	38.1%
that RCC continues to	2 Important	214	36.8%	51	30.1%
update existing facilities	3 Somewhat Important	105	18.2%	25	14.7%
and carry out renovations?	4 Slightly important	51	8.8%	19	11.2%
and carry out renovations.	5 Not at all important	42	7.3%	10	5.9%
Total	5 Not at all important	580	100.0%	168	100.0%
How interested would you	1 Very interested	173	26.5%	56	30.5%
be in Reston having a	2 Interested	173	20.5%	40	21.7%
larger venue in which to	3 Somewhat interested	134	20.5%	29	16.1%
see music, dance, film	4 Slightly interested	89	13.6%		9.0%
screenings, or other types	5 Not at all interested	66	10.2%	16 17	9.0%
of performances that		57			
require a big stage to host?	6 I think RCC's existing facilities (CenterStage	57	8.7%	24	13.2%
require a org stage to nost.	and RCC Community				
	Room) are sufficient				
Total	Room) are sufficient	653	100.0%	182	100.0%
If an arts venue is built by	1 Very supportive	208	34.7%	68	42.1%
a developer, do you	2 Supportive	198	34.7%	46	28.6%
support RCC operating the	3 Somewhat supportive	90	15.1%	20	12.1%
venue on behalf of the	4 Slightly supportive	33		14	
community?			5.6%		8.4%
•	5 Not at all supportive	68 508	11.4%	14	8.8%
Total	1 Vom or atter	598 82	100.0%	163	100.0%
Do you support RCC	1 Very supportive	83	14.2%	26	15.9%
financing the building of a	2 Supportive	136	23.2%	39	24.0%

		Have children under 18 living at hom				
					, have	
			children		ldren	
		wN	w%	wN	w%	
new arts venue by means	3 Somewhat supportive	114	19.5%	25	15.4%	
of a bond issue?	4 Slightly supportive	57	9.7%	28	17.3%	
	5 Not at all supportive	196	33.4%	45	27.4%	
Total		586	100.0%	164	100.0%	
Before today, were you	1 Yes	312	46.4%	78	42.3%	
aware that RCC is	2 No	360	53.6%	107	57.7%	
supported through this						
property tax?		(72)	100.00/	105	100.00/	
Total		673	100.0%	185	100.0%	
If more tax money was	1 Increase the	154	29.8%	58	35.2%	
available to RCC due to	number/types of					
new revenue, which of the	programs	100	26.204	10	20.00/	
following statements	2 Increase accessibility	188	36.3%	49	29.9%	
comes closest to your view? RCC should	to programming by					
view? KCC should	lowering prices/fees 3 Add features to	117	22.6%	42	25.6%	
		11/	22.0%	42	23.0%	
	programs and facilities 4 Other miscellaneous	21	4.0%	6	3.7%	
	6 Combination of	4	4.0%	6	0.4%	
	choices 1 through 3	4	0.8%	1	0.4%	
	7 Lower property taxes,	21	4.0%	7	4.0%	
	get rid of special district	21	4.0%	/	4.0%	
	tax, return funds to					
	taxpayers					
	8 maintenance of	6	1.1%	1	0.4%	
	current facilities	0	1.170	1	0.470	
	9 Build new/additional	7	1.4%	1	0.8%	
	facility		,	_		
Total		517	100.0%	165	100.0%	
Do you support an	1 Very supportive	329	52.5%	114	62.6%	
income-based fee waiver	2 Supportive	152	24.3%	37	20.3%	
program to help people	3 Somewhat supportive	79	12.5%	14	7.8%	
with limited means	4 Slightly supportive	40	6.4%	13	7.2%	
participate in RCC	5 Not at all supportive	27	4.3%	4	2.1%	
programming?						
Total		627	100.0%	181	100.0%	
Regularly use Facebook	0 Not selected	377	55.7%	71	38.1%	
	1 Selected	300	44.3%	115	61.9%	
Total		677	100.0%	186	100.0%	
Regularly use Twitter	0 Not selected	596	87.9%	146	78.6%	
	1 Selected	82	12.1%	40	21.4%	
Total	1	677	100.0%	186	100.0%	
Regularly use Instagram	0 Not selected	521	76.9%	122	66.0%	
	1 Selected	156	23.1%	63	34.0%	

		Have children under 18 living at ho			
		No c	hildren		, have ldren
		wN	w%	wN	w%
Total		677	100.0%	186	100.0%
Regularly use ListServ	0 Not selected	548	80.9%	134	72.4%
or Opt-in electronic	1 Selected	130	19.1%	51	27.6%
groups					
Total		677	100.0%	186	100.0%
Regularly use broadcast	0 Not selected	277	40.9%	114	61.4%
television	1 Selected	400	59.1%	72	38.6%
Total		677	100.0%	186	100.0%
Regularly use streaming	0 Not selected	445	65.8%	98	53.0%
television	1 Selected	232	34.2%	87	47.0%
Total	1	677	100.0%	186	100.0%
Regularly use print	0 Not selected	324	47.9%	107	57.9%
journalism	1 Selected	353	52.1%	78	42.1%
Total		677	100.0%	186	100.0%
Regularly use online	0 Not selected	273	40.3%	44	23.8%
journalism	1 Selected	405	59.7%	141	76.2%
Total		677	100.0%	186	100.0%
Regularly use radio	0 Not selected	319	47.1%	83	44.8%
	1 Selected	358	52.9%	102	55.2%
Total		677	100.0%	186	100.0%
Regularly use other	0 Not selected	737	99.5%	198	99.3%
miscellaneous	1 Selected	4	0.5%	1	0.7%
Total		741	100.0%	199	100.0%
Regularly use non-media	0 Not selected	732	98.9%	198	99.3%
activity/source	1 Selected	8	1.1%	1	0.7%
Total		741	100.0%	199	100.0%
Regularly use local	0 Not selected	737	99.6%	198	99.7%
publications	1 Selected	3	0.4%	1	0.3%
Total		741	100.0%	199	100.0%
Regularly use email	0 Not selected	732	98.9%	197	99.2%
	1 Selected	8	1.1%	2	0.8%
Total		741	100.0%	199	100.0%
Regularly use internet	0 Not selected	728	98.3%	196	98.5%
searches/other websites	1 Selected	12	1.7%	3	1.5%
Total		741	100.0%	199	100.0%
Regularly use podcasts	0 Not selected	730	98.5%	197	99.0%
	1 Selected	11	1.5%	2	1.0%
Total		741	100.0%	199	100.0%
Find out about RCC	0 Not selected	572	84.5%	163	88.8%
programs thru local	1 Selected	105	15.5%	21	11.2%
newspapers			100.00/	10.4	100.00/
Total	0 N-(1 (1	676	100.0%	184	100.0%
Find out about RCC	0 Not selected	662	97.9%	178	96.6%
programs thru local TV	1 Selected	14	2.1%	6	3.4%

		Have children under 18 living at home				
		No	children	Yes, have children		
		wN	w%	wN	w%	
Total		676	100.0%	184	100.0%	
Find out about RCC	0 Not selected	654	96.7%	180	97.8%	
programs thru local radio	1 Selected	22	3.3%	4	2.2%	
Total	1 beleeted	676	100.0%	184	100.0%	
Find out about RCC	0 Not selected	628	92.9%	167	90.6%	
programs thru local online	1 Selected	48	7.1%	107	9.4%	
news outlets	1 Selected	10	/.1/0	17	2.170	
Total		676	100.0%	184	100.0%	
Find out about RCC	0 Not selected	173	25.5%	39	21.1%	
programs thru RCC	1 Selected	504	74.5%	145	78.9%	
seasonal program guide				_		
Total		676	100.0%	184	100.0%	
Find out about RCC	0 Not selected	502	74.3%	140	76.2%	
programs thru CenterStage	1 Selected	174	25.7%	44	23.8%	
Professional Touring						
Artist Series mailer						
Total		676	100.0%	184	100.0%	
Find out about RCC	0 Not selected	551	81.5%	133	72.1%	
programs thru program	1 Selected	125	18.5%	51	27.9%	
flyers						
Total		676	100.0%	184	100.0%	
Find out about RCC	0 Not selected	581	85.8%	127	68.8%	
programs thru RCC	1 Selected	96	14.2%	57	31.2%	
website						
Total	1	676	100.0%	184	100.0%	
Find out about RCC	0 Not selected	639	94.4%	164	89.3%	
programs thru RCC e-	1 Selected	38	5.6%	20	10.7%	
Newsletter						
Total		676	100.0%	184	100.0%	
Find out about RCC	0 Not selected	621	91.9%	146	79.2%	
programs thru social	1 Selected	55	8.1%	38	20.8%	
media			100.00/	10.4	100.00/	
Total		676	100.0%	184	100.0%	
Find out about RCC	0 Not selected	585	86.4%	161	87.3%	
programs thru email	1 Selected	92	13.6%	23	12.7%	
Total	ON (1) 1	676	100.0%	184	100.0%	
Find out about RCC	0 Not selected	549	81.2%	138	75.0%	
programs thru friends and	1 Selected	127	18.8%	46	25.0%	
family Total		(7)	100.00/	104	100.00/	
Total Find out about PCC	0 Not colored 1	676	100.0%	184	100.0%	
Find out about RCC	0 Not selected	648	95.8%	179	97.2%	
programs thru RCC staff	1 Selected	28	4.2%	5	2.8%	
and instructors		676	100.0%	10/	100.00/	
Total		0/0	100.0%	184	100.0%	

		Have children under 18 living at hom			
			Yes, have		
		No children		children	
		wN	w%	wN	w%
Find out about RCC	0 Not selected	735	99.2%	195	98.1%
programs thru other	1 Selected	6	0.8%	4	1.9%
miscellaneous					
Total		741	100.0%	199	100.0%
Find out about leisure	0 Not selected	431	64.2%	142	76.7%
options thru local	1 Selected	240	35.8%	43	23.3%
newspapers					
Total		671	100.0%	186	100.0%
Find out about leisure	0 Not selected	564	84.0%	164	88.2%
options thru local TV	1 Selected	107	16.0%	22	11.8%
Total		671	100.0%	186	100.0%
Find out about leisure	0 Not selected	569	84.8%	165	89.0%
options thru local radio	1 Selected	102	15.2%	20	11.0%
Total		671	100.0%	186	100.0%
Find out about leisure	0 Not selected	562	83.8%	160	86.4%
options thru local online	1 Selected	109	16.2%	25	13.6%
news outlets					
Total		671	100.0%	186	100.0%
Find out about leisure	0 Not selected	466	69.4%	98	52.7%
options thru social media		205	30.6%	88	47.3%
Total		671	100.0%	186	100.0%
Find out about leisure	0 Not selected	374	55.7%	57	30.7%
options thru Internet	1 Selected	297	44.3%	129	69.3%
search	1 Scheeten	_>.	1110 / 0		0,10,10
Total		671	100.0%	186	100.0%
Find out about leisure	0 Not selected	521	77.7%	151	81.5%
options thru email	1 Selected	149	22.3%	34	18.5%
Total	1.50100000	671	100.0%	186	100.0%
Find out about leisure	0 Not selected	344	51.3%	65	35.1%
options thru friends and	1 Selected	326	48.7%	120	<u>64.9%</u>
family	1 beleettu	520	40.7 70	120	040270
Total		671	100.0%	186	100.0%
Find out about leisure	0 Not selected	629	93.8%	168	90.5%
options thru Listserv or	1 Selected	41	6.2%	108	9.5%
Opt-in e-boards/groups		71	0.270	10	1.570
Total		671	100.0%	186	100.0%
Find out about leisure	0 Not selected	730	98.6%	100	99.0%
options thru other	1 Selected			197	
miscellaneous	1 Selected	11	1.4%	Z	1.0%
Total		741	100.00/	199	100.0%
	\mathbf{O} Net set 1		100.0%		
Find out about leisure	0 Not selected	731	98.7%	193	97.2%
options thru brochures,	1 Selected	10	1.3%	6	2.8%
flyers, printed mailers			4.0.7.7		4.0.7.7
Total	mificant differences w	741	100.0%	199	100.0%

* Bold figures indicate significant differences within a demographic group (p<=0.05).

Appendix D:

Weighted Probability Means Comparisons across Demographics

In the following tables, a mean rating with a superscript indicates that the mean is a statistically significantly higher numerical value (at the 95% level of confidence) than the mean in the column that is numbered corresponding to the superscript. In instances where a superscript is not present between a pair of groups, the difference between means is not statistically significant.

In the following example, the mean rating of familiarity with RCC programs is compared across grouping of length of residence in Reston. The numbers in the superscript next to the mean indicate the columns which the mean is statistically significantly higher than. As indicated in Column 4, the mean level of familiarity among residents who have lived in Reston for more than 25 years is 2.37, which is statistically higher than the mean rating provided by all other residents. As seen in Column 3, residents who have lived in Reston between 10 and 24 years report a statistically higher mean of familiarity with RCC than do residents who have lived in Reston 5 to 9 years (Column 2) and residents who have lived in Reston longer report greater familiarity with RCC programs as compared to residents who have lived in Reston longer report greater familiarity with RCC programs as compared to residents who have lived in Reston longer report greater familiarity with RCC programs as compared to residents who have lived in Reston longer report greater familiarity with RCC programs as compared to residents who have lived in Reston longer report greater familiarity with RCC programs as compared to residents who have lived in Reston longer report greater familiarity with RCC programs as compared to residents who have lived in Reston longer report greater familiarity with RCC programs as compared to residents who have lived in Reston longer report greater familiarity with RCC programs as compared to residents who have lived in Reston longer report greater familiarity with RCC programs as compared to residents who have lived lived lived in Reston for less time.

		Length of Residence in Reston								
Less than 5 years (1) 5 to 9 years (2) 10 to 24 year (3)		5 to 9 years (5 to u voare (2)		25 years o (4)	or more	Tot	tal	
	Mean	Ν	Mean	Ν	Mean	Ν	Mean	Ν	Mean	N
B2r How familiar are you with the programs of Reston Community Center?	1.78	299	2.03(1)	146	2.20 ⁽¹⁾⁽²⁾	237	2.37 ⁽¹⁾⁽²⁾⁽³⁾	279	2.09	961

This appendix compares a subset of survey questions by the following demographics: marital status, gender, education, presence of children in the home, length of residence in Reston, homeownership status, zip code, age, employment status, location of job, ownership status of commercial/rental property in Reston, ownership status of a business in Reston, primary language spoken in the home, Hispanic identification, racial/ethnic identification, and annual household income.

The data presented in these tables are based on responses from the probability sample only. The data have been weighted with base weights and post-stratification weights.

The following table contains the values and categories used to calculate the means within this appendix.

Question	Values	Category label
Darlier for iller and the the mean of Dester Community	1	Not at all familiar
B2r How familiar are you with the programs of Reston Community	2	Somewhat familiar
Center?	3	Very familiar
	1	Not at all important
B3r How important would you say that RCC is to the overall quality of life	2	Not very important
in Reston?	3	Somewhat important
	4	Very important
C1r In the past 12 months, have you and/or a household member	0	No
attended a performance, class, workshop, or event at RCC or RCC- sponsored event	1	Yes
	1	Not at all a barrier
	2	2
D2b_1 To what extent is the following item a barrier to participation in	3	3
RCC programs: Cost/too expensive?	4	4
	5	Significant barrier
	1	Not at all a barrier
	2	2
D2b_2 To what extent is the following item a barrier to participation in	3	3
RCC programs: Lack of transportation?	4	4
	5	Significant barrier
	1	Not at all a barrier
	2	2
D2b_3 To what extent is the following item a barrier to participation in	3	3
RCC programs: Locations of programming too far/not convenient?	4	4
	5	Significant barrier
	1	Not at all a barrier
	2	2
D2b_4 To what extent is the following item a barrier to participation in	3	3
RCC programs: Duration of commitment?	4	4
	5	Significant barrier
	1	Not at all a barrier
	2	2
D2b_5 To what extent is the following item a barrier to participation in	3	3
RCC programs: Not enough time/too busy?	4	4
	5	Significant barrier Not at all a barrier
	1	2
D2b_6 To what extent is the following item a barrier to participation in	3	3
RCC programs: Current programs are scheduled at inconvenient times?	<u> </u>	4
	4 5	
		Significant barrier
	1	Not at all a barrier
D2b_7 To what extent is the following item a barrier to participation in	2	2
RCC programs: Program schedule is inconsistent?	3	3
	4	4
	5	Significant barrier
D2b_8 To what extent is the following item a barrier to participation in	1	Not at all a barrier
RCC programs: Classes/programs that I want to take overlap?	2	2

Question	Values	Category label
	3	3
	4	4
	5	Significant barrier
	1	Not at all a barrier
	2	2
D2b_9 To what extent is the following item a barrier to participation in	3	3
RCC programs: Lack of awareness for existing programs?	4	4
	5	Significant barrier
	1	Not at all a barrier
Dob 10 Tell better test in the faller institutes the site of a statistical in	2	2
D2b_10 To what extent is the following item a barrier to participation in	3	3
RCC programs: Difficulty with registration?	4	4
	5	Significant barrier
	1	Not at all a barrier
	2	2
D2b_11 To what extent is the following item a barrier to participation in	3	3
RCC programs: Classes/programs always full?	4	4
	5	Significant barrier
	1	Not at all a barrier
	2	2
D2b_12 To what extent is the following item a barrier to participation in	3	3
RCC programs: Something else?	4	4
	5	Significant barrier
	1	Not at all important
F2. How increases in it to use that DCC continues to we dote evicting	2	Slightly important
E3r How important is it to you that RCC continues to update existing	3	Somewhat important
facilities and carry out renovations?	4	Important
	5	Very important
	1	Not at all interested
E5r How interested would you be in Reston having a larger venue in	2	Slightly interested
which to see music, dance, film screenings, or other types of	3	Somewhat interested
performances that require a big stage to host?	4	Interested
	5	Very interested
	1	Not at all supportive
Earling and you is built by a developer do you support DCC	2	Slightly supportive
E6r If an arts venue is built by a developer, do you support RCC operating the venue on behalf of the community?	3	Somewhat supportive
	4	Supportive
	5	Very supportive
	1	Not at all supportive
E7r Do you support BCC financing the building of a new arts years by	2	Slightly supportive
E7r Do you support RCC financing the building of a new arts venue by means of a bond issue?	3	Somewhat supportive
	4	Supportive
	5	Very supportive

					Marital	status				
	Marrie	ed (1)	Divorced/ Separated (2)		Widowed (3)		Single (4)		To	tal
	Mean	Ν	Mean	Ν	Mean	Ν	Mean	Ν	Mean	Ν
B2r How familiar are you with the programs of Reston Community Center?	2.12	611	2.08	134	2.13	75	1.92	121	2.09	941
B3r How important would you say that RCC is to the overall quality of life in Reston?	3.29	574	3.30	127	3.52 ⁽¹⁾⁽⁴⁾	72	3.14	114	3.29	888
C1r In the past 12 months, have you and/or a household member attended a performance, class, workshop, or event at RCC or RCC-sponsored event	0.59 ⁽⁴⁾	600	0.50 ⁽⁴⁾	130	0.55 ⁽⁴⁾	79	0.32	122	0.54	932
D2b_1 To what extent is the following item a barrier to participation in RCC programs: Cost/too expensive?	2.09	417	2.27	87	2.28	43	2.16	86	2.13	633
D2b_2 To what extent is the following item a barrier to participation in RCC programs: Lack of transportation?	1.20	420	1.40	88	1.73	44	1.27	96	1.27	648
D2b_3 To what extent is the following item a barrier to participation in RCC programs: Locations of programming too far/not convenient?	1.56	416	1.58	82	1.82	46	1.63	92	1.59	637
D2b_4 To what extent is the following item a barrier to participation in RCC programs: Duration of commitment?	2.13	401	2.17	76	1.87	41	2.26	87	2.14	605
D2b_5 To what extent is the following item a barrier to participation in RCC programs: Not enough time/too busy?	3.50	425	3.30	87	2.96	46	3.47	102	3.43	660
D2b_6 To what extent is the following item a barrier to participation in RCC programs: Current programs are scheduled at inconvenient times?	2.89	356	2.91	78	2.96	40	3.32	82	2.96	556
D2b_7 To what extent is the following item a barrier to participation in RCC programs: Program schedule is inconsistent?	1.92	278	2.02	56	2.10	24	2.14	66	1.98	425

					Marital	status				
	Married (1)		Divorced/ Separated (2)		Widowed (3)		Single (4)		Tot	tal
	Mean	Ν	Mean	Ν	Mean	Ν	Mean	Ν	Mean	Ν
D2b_8 To what extent is the following item a barrier to participation in RCC programs: Classes/programs that I want to take overlap?	1.65	311	1.95	60	2.74 ⁽¹⁾⁽⁴⁾	26	1.57	79	1.73	476
D2b_9 To what extent is the following item a barrier to participation in RCC programs: Lack of awareness for existing programs?	2.73	396	2.77	84	3.19	35	2.93	101	2.79	616
D2b_10 To what extent is the following item a barrier to participation in RCC programs: Difficulty with registration?	1.64	344	1.97	68	1.86	34	1.84	82	1.73	528
D2b_11 To what extent is the following item a barrier to participation in RCC programs: Classes/programs always full?	2.02	277	2.19	44	2.15	29	2.35	70	2.11	419
D2b_12 To what extent is the following item a barrier to participation in RCC programs: Something else?	3.13	61	2.25	12	4.53(1)(2)	7	3.55	8	3.16	89
E3r How important is it to you that RCC continues to update existing facilities and carry out renovations?	3.77	537	3.77	112	3.86	62	3.73	109	3.77	820
E5r How interested would you be in Reston having a larger venue in which to see music, dance, film screenings, or other types of performances that require a big stage to host?	3.51	545	3.61	117	3.40	63	3.56	116	3.52	840
E6r If an arts venue is built by a developer, do you support RCC operating the venue on behalf of the community?	3.81 ⁽³⁾	534	3.75	122	3.35	65	3.80	111	3.76	833
E7r Do you support RCC financing the building of a new arts venue by means of a bond issue?	2.78	534	2.93	120	2.80	57	2.61	105	2.78	816

Footnote: Scale of B2r: 1=Not at all familiar; 3=Very familiar Scale of C1r: 0=No; 1=Yes Scale of E3r: 1=Not at all important; 5=Very important Scale of E6r: 1 and E7r=Not at all supportive; 5=Very supportive Scale of B3r: 1=Not at all important; 4=Very important Scale of D2b_1 through D2b_12: 1=Not at all a barrier; 5=Significant barrier Scale of E5r: 1=Not at all interested; 5=Very interested

			Ger	nder		
	Mal	e (1)	Fema	ale (2)	То	tal
	Mean	Ν	Mean	Ν	Mean	Ν
B2r How familiar are you with the programs of Reston Community Center?	1.95	343	2.16 ⁽¹⁾	589	2.09	933
B3r How important would you say that RCC is to the overall quality of life in Reston?	3.14	316	3.38 ⁽¹⁾	564	3.29	879
C1r In the past 12 months, have you and/or a household member attended a performance, class, workshop, or event at RCC or RCC-sponsored event	0.51	345	0.56	580	0.54	925
D2b_1 To what extent is the following item a barrier to participation in RCC programs: Cost/too expensive?	2.07	204	2.16	423	2.13	627
D2b_2 To what extent is the following item a barrier to participation in RCC programs: Lack of transportation?	1.19	213	1.29	429	1.26	643
D2b_3 To what extent is the following item a barrier to participation in RCC programs: Locations of programming too far/not convenient?	1.60	208	1.56	422	1.57	630
D2b_4 To what extent is the following item a barrier to participation in RCC programs: Duration of commitment?	2.17	194	2.11	404	2.13	598
D2b_5 To what extent is the following item a barrier to participation in RCC programs: Not enough time/too busy?	3.50	223	3.40	430	3.44	653
D2b_6 To what extent is the following item a barrier to participation in RCC programs: Current programs are scheduled at inconvenient times?	2.72	180	3.08 ⁽¹⁾	368	2.96	548
D2b_7 To what extent is the following item a barrier to participation in RCC programs: Program schedule is inconsistent?	2.04	140	1.94	280	1.97	420
D2b_8 To what extent is the following item a barrier to participation in RCC programs: Classes/programs that I want to take overlap?	1.74	148	1.70	320	1.72	469
D2b_9 To what extent is the following item a barrier to participation in RCC programs: Lack of awareness for existing programs?	3.14 ⁽²⁾	205	2.60	405	2.78	609
D2b_10 To what extent is the following item a barrier to participation in RCC programs: Difficulty with registration?	1.59	162	1.77	360	1.72	522
D2b_11 To what extent is the following item a barrier to participation in RCC programs: Classes/programs always full?	2.07	137	2.10	278	2.09	415

			Ger	nder		
	Mal	e (1)	Fema	ale (2)	То	tal
	Mean	Ν	Mean	Ν	Mean	Ν
D2b_12 To what extent is the following item a barrier to participation in RCC programs: Something else?	2.73	25	3.31	61	3.14	86
E3r How important is it to you that RCC continues to update existing facilities and carry out renovations?	3.61	296	3.86 ⁽¹⁾	517	3.77	813
E5r How interested would you be in Reston having a larger venue in which to see music, dance, film screenings, or other types of performances that require a big stage to host?	3.38	317	3.62 ⁽¹⁾	516	3.53	833
E6r If an arts venue is built by a developer, do you support RCC operating the venue on behalf of the community?	3.71	309	3.81	515	3.77	824
E7r Do you support RCC financing the building of a new arts venue by means of a bond issue?	2.67	314	2.85	493	2.78	807

Footnote: Scale of B2r: 1=Not at all familiar; 3=Very familiar Scale of B3r: 1=Not at all important; 4=Very important

Scale of C1r: 0=No; 1=Yes

Scale of D2b_1 through D2b_12: 1=Not at all a barrier; 5=Significant barrier Scale of E3r: 1=Not at all important; 5=Very important

Scale of E5r: 1=Not at all interested; 5=Very interested

Scale of E6r and E7r: 1=Not at all supportive; 5=Very supportive

				Edu	cation			
	Some co less	•	4-year co	ollege (2)	Some graduate school or more (3)		Tot	al
	Mean	Ν	Mean	N	Mean	N	Mean	N
B2r How familiar are you with the programs of Reston Community Center?	1.96	128	2.06	265	2.14 ⁽¹⁾	550	2.09	943
B3r How important would you say that RCC is to the overall quality of life in Reston?	3.42	122	3.28	245	3.26	522	3.29	889
C1r In the past 12 months, have you and/or a household member attended a performance, class, workshop, or event at RCC or RCC-sponsored event	0.47	128	0.52	254	0.58	550	0.55	933
D2b_1 To what extent is the following item a barrier to participation in RCC programs: Cost/too expensive?	2.74 ⁽²⁾⁽³⁾	91	2.21	187	1.93	361	2.13	639
D2b_2 To what extent is the following item a barrier to participation in RCC programs: Lack of transportation?	1.71 ⁽³⁾	96	1.26	190	1.16	368	1.27	654
D2b_3 To what extent is the following item a barrier to participation in RCC programs: Locations of programming too far/not convenient?	1.85	93	1.50	179	1.56	371	1.59	643
D2b_4 To what extent is the following item a barrier to participation in RCC programs: Duration of commitment?	2.15	85	2.15	180	2.12	345	2.13	610
D2b_5 To what extent is the following item a barrier to participation in RCC programs: Not enough time/too busy?	3.26	96	3.52	189	3.43	380	3.43	666
D2b_6 To what extent is the following item a barrier to participation in RCC programs: Current programs are scheduled at inconvenient times?	3.35 ⁽²⁾	82	2.78	153	2.97	325	2.97	559
D2b_7 To what extent is the following item a barrier to participation in RCC programs: Program schedule is inconsistent?	2.20	63	1.90	123	2.00	242	2.00	428

				Edu	cation			
	Some col less (•	4-year co	llege (2)	Some g school or		Tot	al
	Mean	Ν	Mean	N	Mean	N	Mean	N
D2b_8 To what extent is the following item a barrier to participation in RCC programs: Classes/programs that I want to take overlap?	2.29 ⁽²⁾	69	1.61	142	1.67	265	1.74	476
D2b_9 To what extent is the following item a barrier to participation in RCC programs: Lack of awareness for existing programs?	3.22 ⁽²⁾⁽³⁾	83	2.67	178	2.74	360	2.79	621
D2b_10 To what extent is the following item a barrier to participation in RCC programs: Difficulty with registration?	2.01	68	1.54	155	1.78	310	1.74	533
D2b_11 To what extent is the following item a barrier to participation in RCC programs: Classes/programs always full?	2.32 ⁽²⁾	52	1.81	119	2.22 ⁽²⁾	248	2.12	420
D2b_12 To what extent is the following item a barrier to participation in RCC programs: Something else?	2.86	13	4.18 ⁽¹⁾⁽³⁾	28	2.63	48	3.16	89
E3r How important is it to you that RCC continues to update existing facilities and carry out renovations?	3.71	107	3.73	231	3.78	487	3.76	824
E5r How interested would you be in Reston having a larger venue in which to see music, dance, film screenings, or other types of performances that require a big stage to host?	3.69	116	3.48	246	3.50	480	3.52	842
E6r If an arts venue is built by a developer, do you support RCC operating the venue on behalf of the community?	3.74	114	3.76	226	3.76	500	3.76	840
E7r Do you support RCC financing the building of a new arts venue by means of a bond issue?	2.97	110	2.72	218	2.75	495	2.77	823

Footnote: Scale of B2r: 1=Not at all familiar; 3=Very familiar Scale of C1r: 0=No; 1=Yes

Scale of E3r: 1=Not at all important; 5=Very important Scale of E6r: 1 and E7r=Not at all supportive; 5=Very supportive

Scale of B3r: 1=Not at all important; 4=Very important Scale of D2b_1 through D2b_12: 1=Not at all a barrier; 5=Significant barrier Scale of E5r: 1=Not at all interested; 5=Very interested

		Have chi	ldren unde	er 18 living	at home	
	No chil	dren (0)	Yes, have (*	e children 1)	Тс	otal
	Mean	N	Mean	Ν	Mean	N
B2r How familiar are you with the programs of Reston Community Center?	2.04	673	2.24 ⁽¹⁾	185	2.09	857
B3r How important would you say that RCC is to the overall quality of life in Reston?	3.30	620	3.27	176	3.29	796
C1r In the past 12 months, have you and/or a household member attended a performance, class, workshop, or event at RCC or RCC-sponsored event	0.50	659	0.66(1)	183	0.53	842
D2b_1 To what extent is the following item a barrier to participation in RCC programs: Cost/too expensive?	1.96	457	2.52 ⁽¹⁾	122	2.08	580
D2b_2 To what extent is the following item a barrier to participation in RCC programs: Lack of transportation?	1.19	467	1.24	126	1.20	593
D2b_3 To what extent is the following item a barrier to participation in RCC programs: Locations of programming too far/not convenient?	1.54	459	1.60	123	1.56	582
D2b_4 To what extent is the following item a barrier to participation in RCC programs: Duration of commitment?	2.16	434	1.95	115	2.12	548
D2b_5 To what extent is the following item a barrier to participation in RCC programs: Not enough time/too busy?	3.36	470	3.68 ⁽¹⁾	126	3.43	597
D2b_6 To what extent is the following item a barrier to participation in RCC programs: Current programs are scheduled at inconvenient times?	2.80	392	3.14	107	2.87	499
D2b_7 To what extent is the following item a barrier to participation in RCC programs: Program schedule is inconsistent?	1.95	296	1.93	84	1.95	380
D2b_8 To what extent is the following item a barrier to participation in RCC programs: Classes/programs that I want to take overlap?	1.67	339	1.79	88	1.70	427
D2b_9 To what extent is the following item a barrier to participation in RCC programs: Lack of awareness for existing programs?	2.86	443	2.65	119	2.82	561
D2b_10 To what extent is the following item a barrier to participation in RCC programs: Difficulty with registration?	1.71	371	1.58	107	1.68	478
D2b_11 To what extent is the following item a barrier to participation in RCC programs: Classes/programs always full?	2.06	289	2.06	87	2.06	376

		Have chi	dren unde	er 18 living	at home	
	No chil	dren (0)	,	e children 1)	Тс	tal
	Mean	Ν	Mean	N	Mean	Ν
D2b_12 To what extent is the following item a barrier to participation in RCC programs: Something else?	2.88	52	3.50	23	3.07	75
E3r How important is it to you that RCC continues to update existing facilities and carry out renovations?	3.71	580	3.83	168	3.74	748
E5r How interested would you be in Reston having a larger venue in which to see music, dance, film screenings, or other types of performances that require a big stage to host?	3.43	596	3.63	158	3.48	755
E6r If an arts venue is built by a developer, do you support RCC operating the venue on behalf of the community?	3.74	598	3.87	163	3.77	760
E7r Do you support RCC financing the building of a new arts venue by means of a bond issue?	2.75	586	2.84	164	2.77	750

Footnote: Scale of B2r: 1=Not at all familiar; 3=Very familiar

Scale of B3r: 1=Not at all important; 4=Very important

Scale of C1r: 0=No; 1=Yes

Scale of D2b_1 through D2b_12: 1=Not at all a barrier; 5=Significant barrier

Scale of E3r: 1=Not at all important; 5=Very important

Scale of E5r: 1=Not at all interested; 5=Very interested

Scale of E6r and E7r: 1=Not at all supportive; 5=Very supportive

				Leng	th of Reside	nce in I	Reston			
	Less that years		5 to 9 yea	ars (2)	10 to 24 yea	rs (3)	25 years or more (4)		Tota	al
	Mean	Ν	Mean	Ν	Mean	Ν	Mean	Ν	Mean	Ν
B2r How familiar are you with the programs of Reston Community Center?	1.78	299	2.03 ⁽¹⁾	146	2.20 ⁽¹⁾⁽²⁾	237	2.37 ⁽¹⁾⁽²⁾⁽³⁾	279	2.09	961
B3r How important would you say that RCC is to the overall quality of life in Reston?	3.22	257	3.20	145	3.29	226	3.40 ⁽¹⁾⁽²⁾	278	3.29	907
C1r In the past 12 months, have you and/or a household member attended a performance, class, workshop, or event at RCC or RCC-sponsored event	0.44	295	0.54	147	0.57 ⁽¹⁾	235	0.62 ⁽¹⁾	277	0.54	954
D2b_1 To what extent is the following item a barrier to participation in RCC programs: Cost/too expensive?	2.28 ⁽⁴⁾	226	2.14	106	2.18	140	1.89	174	2.13	647
D2b_2 To what extent is the following item a barrier to participation in RCC programs: Lack of transportation?	1.32	234	1.25	110	1.34	143	1.15	175	1.27	662
D2b_3 To what extent is the following item a barrier to participation in RCC programs: Locations of programming too far/not convenient?	1.68 ⁽⁴⁾	228	1.58	103	1.73 ⁽⁴⁾	145	1.36	174	1.59	650
D2b_4 To what extent is the following item a barrier to participation in RCC programs: Duration of commitment?	2.29 ⁽⁴⁾	219	2.20	101	2.08	135	1.92	162	2.13	617
D2b_5 To what extent is the following item a barrier to participation in RCC programs: Not enough time/too busy?	3.41	241	3.57	111	3.65 ⁽⁴⁾	145	3.18	175	3.43	672
D2b_6 To what extent is the following item a barrier to participation in RCC programs: Current programs are scheduled at inconvenient times?	3.15 ⁽⁴⁾	186	3.17 ⁽⁴⁾	103	3.19 ⁽⁴⁾	128	2.44	151	2.98	567
D2b_7 To what extent is the following item a barrier to participation in RCC programs: Program schedule is inconsistent?	2.14 ⁽²⁾	151	1.59	72	2.26 ⁽²⁾⁽⁴⁾	94	1.84	115	1.99	432

				Leng	th of Reside	nce in	Reston			
	Less than 5 years (1)		5 to 9 yea	ars (2)	10 to 24 years (3)		25 years or more (4)		Tota	al
	Mean	Ν	Mean	Ν	Mean	Ν	Mean	Ν	Mean	Ν
D2b_8 To what extent is the following item a barrier to participation in RCC programs: Classes/programs that I want to take overlap?	1.85	174	1.53	81	1.90 ⁽⁴⁾	106	1.55	120	1.73	482
D2b_9 To what extent is the following item a barrier to participation in RCC programs: Lack of awareness for existing programs?	3.20 ⁽³⁾⁽⁴⁾	231	2.80 ⁽⁴⁾	99	2.52	135	2.40	162	2.78	627
D2b_10 To what extent is the following item a barrier to participation in RCC programs: Difficulty with registration?	1.79	173	1.68	85	1.74	130	1.71	152	1.74	539
D2b_11 To what extent is the following item a barrier to participation in RCC programs: Classes/programs always full?	2.10	144	2.14	58	2.41 ⁽⁴⁾	107	1.87	119	2.12	427
D2b_12 To what extent is the following item a barrier to participation in RCC programs: Something else?	3.18	24	3.18	13	2.55	15	3.53	39	3.22	91
E3r How important is it to you that RCC continues to update existing facilities and carry out renovations?	3.93 ⁽²⁾	230	3.59	140	3.71	214	3.72	255	3.75	839
E5r How interested would you be in Reston having a larger venue in which to see music, dance, film screenings, or other types of performances that require a big stage to host?	3.81 ⁽²⁾⁽³⁾⁽⁴⁾	274	3.45	135	3.38	210	3.29	241	3.50	860
E6r If an arts venue is built by a developer, do you support RCC operating the venue on behalf of the community?	3.99 ⁽³⁾⁽⁴⁾	262	3.98 ⁽³⁾⁽⁴⁾	127	3.56	209	3.55	254	3.75	852
E7r Do you support RCC financing the building of a new arts venue by means of a bond issue?	2.87	247	2.79	125	2.66	209	2.72	255	2.76	836

Footnote: Scale of B2r: 1=Not at all familiar; 3=Very familiar Scale of C1r: 0=No; 1=Yes Scale of E3r: 1=Not at all important; 5=Very important Scale of E6r: 1 and E7r=Not at all supportive; 5=Very supportive Scale of B3r: 1=Not at all important; 4=Very important Scale of D2b_1 through D2b_12: 1=Not at all a barrier; 5=Significant barrier Scale of E5r: 1=Not at all interested; 5=Very interested

			Own or R	ent Home)	
	Owr	า (1)	Ren	ıt (2)	Тс	ital
	Mean	Ν	Mean	Ν	Mean	N
B2r How familiar are you with the programs of Reston Community Center?	2.16 ⁽²⁾	637	1.97	317	2.09	953
B3r How important would you say that RCC is to the overall quality of life in Reston?	3.27	605	3.32	296	3.29	901
C1r In the past 12 months, have you and/or a household member attended a performance, class, workshop, or event at RCC or RCC-sponsored event	0.56	630	0.52	313	0.54	943
D2b_1 To what extent is the following item a barrier to participation in RCC programs: Cost/too expensive?	1.96	424	2.47 ⁽¹⁾	218	2.13	642
D2b_2 To what extent is the following item a barrier to participation in RCC programs: Lack of transportation?	1.18	425	1.44 ⁽¹⁾	231	1.27	656
D2b_3 To what extent is the following item a barrier to participation in RCC programs: Locations of programming too far/not convenient?	1.52	416	1.71	229	1.59	645
D2b_4 To what extent is the following item a barrier to participation in RCC programs: Duration of commitment?	2.06	393	2.26	218	2.13	611
D2b_5 To what extent is the following item a barrier to participation in RCC programs: Not enough time/too busy?	3.39	433	3.47	235	3.42	668
D2b_6 To what extent is the following item a barrier to participation in RCC programs: Current programs are scheduled at inconvenient times?	2.88	362	3.13	200	2.97	562
D2b_7 To what extent is the following item a barrier to participation in RCC programs: Program schedule is inconsistent?	2.02	277	1.93	152	1.99	429
D2b_8 To what extent is the following item a barrier to participation in RCC programs: Classes/programs that I want to take overlap?	1.63	303	1.90	176	1.73	479
D2b_9 To what extent is the following item a barrier to participation in RCC programs: Lack of awareness for existing programs?	2.66	408	2.98	214	2.77	622
D2b_10 To what extent is the following item a barrier to participation in RCC programs: Difficulty with registration?	1.63	359	1.93	176	1.73	535

			Own or R	ent Home)	
	Owr	า (1)	Ren	ıt (2)	То	tal
	Mean	Ν	Mean	Ν	Mean	Ν
D2b_11 To what extent is the following item a barrier to participation in RCC programs: Classes/programs always full?	2.03	286	2.30	139	2.12	425
D2b_12 To what extent is the following item a barrier to participation in RCC programs: Something else?	3.12	70	3.46	21	3.20	92
E3r How important is it to you that RCC continues to update existing facilities and carry out renovations?	3.70	572	3.89	258	3.76	830
E5r How interested would you be in Reston having a larger venue in which to see music, dance, film screenings, or other types of performances that require a big stage to host?	3.34	567	3.85 ⁽¹⁾	286	3.51	853
E6r If an arts venue is built by a developer, do you support RCC operating the venue on behalf of the community?	3.62	576	4.05 ⁽¹⁾	270	3.76	846
E7r Do you support RCC financing the building of a new arts venue by means of a bond issue?	2.62	582	3.10 ⁽¹⁾	248	2.76	830

Footnote: Scale of B2r: 1=Not at all familiar; 3=Very familiar Scale of B3r: 1=Not at all important; 4=Very important Scale of C1r: 0=No; 1=Yes

Scale of D2b_1 through D2b_12: 1=Not at all a barrier; 5=Significant barrier

Scale of E3r: 1=Not at all important; 5=Very important

Scale of E5r: 1=Not at all interested; 5=Very interested

Scale of E6r and E7r: 1=Not at all supportive; 5=Very supportive

					Zip Co	de				
	20190	(1)	20191	(2)	20194	(3)	Other zip c (4)	ode	Tota	I
	Mean	Ν	Mean	Ν	Mean	Ν	Mean	Ν	Mean	Ν
B2r How familiar are you with the programs of Reston Community Center?	2.02	347	2.10 ⁽⁴⁾	420	2.17 ⁽¹⁾⁽⁴⁾	195	1.92	12	2.08	974
B3r How important would you say that RCC is to the overall quality of life in Reston?	3.30	320	3.29	403	3.28	182	3.33	11	3.29	917
C1r In the past 12 months, have you and/or a household member attended a performance, class, workshop, or event at RCC or RCC-sponsored event	0.53	346	0.56	412	0.50	189	0.60	8	0.54	955
D2b_1 To what extent is the following item a barrier to participation in RCC programs: Cost/too expensive?	2.07	231	2.27	277	1.99	132	3.34 ⁽¹⁾⁽²⁾⁽³⁾	6	2.15	646
D2b_2 To what extent is the following item a barrier to participation in RCC programs: Lack of transportation?	1.39 ⁽³⁾	242	1.19	282	1.15	129	1.55	7	1.26	660
D2b_3 To what extent is the following item a barrier to participation in RCC programs: Locations of programming too far/not convenient?	1.68	236	1.42	278	1.70 ⁽²⁾	128	1.60	6	1.57	648
D2b_4 To what extent is the following item a barrier to participation in RCC programs: Duration of commitment?	2.24	228	1.99	262	2.25	120	3.04	6	2.15	616
D2b_5 To what extent is the following item a barrier to participation in RCC programs: Not enough time/too busy?	3.45	251	3.40	279	3.49	134	3.63	7	3.44	671
D2b_6 To what extent is the following item a barrier to participation in RCC programs: Current programs are scheduled at inconvenient times?	3.11	202	2.90	243	2.87	115	4.52 ⁽¹⁾⁽²⁾⁽³⁾	6	2.99	567
D2b_7 To what extent is the following item a barrier to participation in RCC programs: Program schedule is inconsistent?	2.08	147	1.91	188	1.95	93	3.75 ⁽¹⁾⁽²⁾⁽³⁾	5	2.00	433
D2b_8 To what extent is the following item a barrier to participation in RCC programs: Classes/programs that I want to take overlap?	1.76 ⁽⁴⁾	176	1.68 ⁽⁴⁾	209	1.85 ⁽⁴⁾	94	1.00	5	1.73	484

					Zip Co	de				
	20190 ((1)	20191	(2)	20194	(3)	Other zip c (4)	ode	Tota	al
	Mean	Ν	Mean	Ν	Mean	Ν	Mean	Ν	Mean	Ν
D2b_9 To what extent is the following item a barrier to participation in RCC programs: Lack of awareness for existing programs?	2.75	230	2.75	260	2.83	128	4.15 ⁽¹⁾⁽²⁾⁽³⁾	6	2.78	625
D2b_10 To what extent is the following item a barrier to participation in RCC programs: Difficulty with registration?	1.65	190	1.75	235	1.74	107	3.75 ⁽¹⁾⁽²⁾⁽³⁾	5	1.73	537
D2b_11 To what extent is the following item a barrier to participation in RCC programs: Classes/programs always full?	2.18 ⁽⁴⁾	143	2.07 ⁽⁴⁾	193	2.14 ⁽⁴⁾	88	1.00	1	2.12	425
D2b_12 To what extent is the following item a barrier to participation in RCC programs: Something else?	2.94	29	3.56	47	2.59	16			3.19	92
E3r How important is it to you that RCC continues to update existing facilities and carry out renovations?	3.77	290	3.77	369	3.62	163	4.06	13	3.75	835
E5r How interested would you be in Reston having a larger venue in which to see music, dance, film screenings, or other types of performances that require a big stage to host?	3.64 ⁽²⁾	313	3.36	367	3.48	165	4.42 ⁽²⁾⁽³⁾	11	3.50	856
E6r If an arts venue is built by a developer, do you support RCC operating the venue on behalf of the community?	3.90	313	3.69	362	3.63	162	3.77	11	3.76	848
E7r Do you support RCC financing the building of a new arts venue by means of a bond issue?	2.95 ⁽³⁾	297	2.67	361	2.56	161	3.68	12	2.76	83 [.]

Footnote: Scale of B2r: 1=Not at all familiar; 3=Very familiar Scale of C1r: 0=No; 1=Yes Scale of E3r: 1=Not at all important; 5=Very important Scale of E6r: 1 and E7r=Not at all supportive; 5=Very supportive Scale of B3r: 1=Not at all important; 4=Very important Scale of D2b_1 through D2b_12: 1=Not at all a barrier; 5=Significant barrier Scale of E5r: 1=Not at all interested; 5=Very interested

					•	Age G	roup					
	18-29	9 (1)	30-39	9 (2)	40-49	9 (3)	50-64	(4)	65 and abov	ve (5)	Тс	otal
	Mean	N	Mean	N	Mean	Ν	Mean	Ν	Mean	Ν	Mean	Ν
B2r How familiar are you with the programs of Reston Community Center?	1.74	44	1.78	139	2.08 (2)	115	2.07 (2)	263	2.26 (1)(2)(3)(4)	329	2.08	891
B3r How important would you say that RCC is to the overall quality of life in Reston?	3.12	43	3.04	124	3.15	104	3.36 (2)(3)	249	3.42 ⁽¹⁾⁽²⁾⁽³⁾	313	3.30	834
C1r In the past 12 months, have you and/or a household member attended a performance, class, workshop, or event at RCC or RCC-sponsored event	0.39	47	0.44	141	0.52	110	0.56	261	0.63 ⁽¹⁾⁽²⁾	317	0.55	876
D2b_1 To what extent is the following item a barrier to participation in RCC programs: Cost/too expensive?	2.52	39	2.36 ⁽⁵⁾	92	2.28	86	2.03	185	1.91	195	2.11	598
D2b_2 To what extent is the following item a barrier to participation in RCC programs: Lack of transportation?	1.26	40	1.10	99	1.26	88	1.14	186	1.35 ⁽²⁾	197	1.23	609
D2b_3 To what extent is the following item a barrier to participation in RCC programs: Locations of programming too far/not convenient?	1.39	36	1.73	99	1.52	85	1.51	185	1.50	197	1.54	602
D2b_4 To what extent is the following item a barrier to participation in RCC programs: Duration of commitment?	2.26	39	2.02	92	2.24	82	2.20	174	1.98	182	2.11	571
D2b_5 To what extent is the following item a barrier to participation in RCC programs: Not enough time/too busy?	3.47	40	3.63 ⁽⁵⁾	107	3.58 ⁽⁵⁾	84	3.71 ⁽⁵⁾	198	2.86	192	3.40	621
D2b_6 To what extent is the following item a barrier to participation in RCC programs: Current programs are scheduled at inconvenient times?	2.34	33	3.64 ⁽¹⁾⁽⁵⁾	80	3.15 ⁽¹⁾⁽⁵⁾	77	3.18 ⁽¹⁾⁽⁵⁾	161	2.38	174	2.93	524

			1			Age Gi	oup					
	18-29) (1)	30-39	9 (2)	40-49	9 (3)	50-64	(4)	65 and abo	ve (5)	То	otal
	Mean	Ν	Mean	N	Mean	Ν	Mean	Ν	Mean	Ν	Mean	Ν
D2b_7 To what extent is the following item a barrier to participation in RCC programs: Program schedule is inconsistent?	1.67	31	2.01	72	1.90	57	2.23 ⁽⁵⁾	107	1.78	136	1.95	403
D2b_8 To what extent is the following item a barrier to participation in RCC programs: Classes/programs that I want to take overlap?	1.66	35	1.73	74	1.46	64	1.72	133	1.87	144	1.73	450
D2b_9 To what extent is the following item a barrier to participation in RCC programs: Lack of awareness for existing programs?	3.23	40	3.20 ⁽⁵⁾	105	2.82	84	2.87 ⁽⁵⁾	174	2.38	175	2.80	578
D2b_10 To what extent is the following item a barrier to participation in RCC programs: Difficulty with registration?	1.65	29	1.55	74	1.64	73	1.97	149	1.64	168	1.73	494
D2b_11 To what extent is the following item a barrier to participation in RCC programs: Classes/programs always full?	2.09	27	2.00	59	1.91	59	1.99	108	2.18	139	2.05	392
D2b_12 To what extent is the following item a barrier to participation in RCC programs: Something else?	4.44 ⁽³⁾⁽⁵⁾	8	3.56	12	2.22	15	3.69 ⁽³⁾	16	2.86	31	3.16	82
E3r How important is it to you that RCC continues to update existing facilities and carry out renovations?	3.42	41	3.75	115	3.93	91	3.83	238	3.75	296	3.78	781
E5r How interested would you be in Reston having a larger venue in which to see music, dance, film screenings, or other types of performances that require a big stage to host?	3.56	46	3.72	121	3.42	103	3.57	241	3.42	284	3.52	795

					_	Age Gr	oup				-	
	18-29	9 (1)	30-39	9 (2)	40-49	9 (3)	50-64	(4)	65 and abo	ve (5)	То	otal
	Mean	Ν	Mean	N	Mean	N	Mean	Ν	Mean	Ν	Mean	Ν
E6r If an arts venue is built by a developer, do you support RCC operating the venue on behalf of the community?	4.02	40	4.00 ⁽⁵⁾	117	3.63	109	3.94 ⁽⁵⁾	237	3.66	285	3.81	789
E7r Do you support RCC financing the building of a new arts venue by means of a bond issue?	2.61	35	2.90	120	2.52	107	2.86	229	2.85	282	2.80	773
Footnote: Scale of B2r: 1=Not at all fai Scale of C1r: 0=No; 1=Yes Scale of E3r: 1=Not at all in Scale of E6r: 1 and E7r=No	nportant; 5=\	ortant; 5=Very important Scale of D2b_1 through D2b_12: 1=Not at all a barrier; 5=Significant barrier Scale of E5r: 1=Not at all interested; 5=Very interested									t barrier	

				Em	ploymen	t Sta	tus							
	Working fu (1)	ll-time	Working pa (2)	art-time	Working s employed		Home (4		Retire	d (5)	Other (6)	To	tal
	Mean	Ν	Mean	N	Mean	Ν	Mean	Ν	Mean	Ν	Mean	Ν	Mean	Ν
B2r How familiar are you with the programs of Reston Community Center?	1.95	498	2.11	58	2.12	38	2.21	39	2.31 ⁽¹⁾	274	2.07	37	2.09	945
B3r How important would you say that RCC is to the overall quality of life in Reston?	3.16	454	3.42 ⁽¹⁾	51	3.37	36	3.28	42	3.43 ⁽¹⁾	270	3.63 ⁽¹⁾	38	3.29	891
c1r In the past 12 months, have you and/or a household member attended a performance, class, workshop, or event at RCC or RCC-sponsored event	0.45	495	0.62	54	0.51	38	0.62	42	0.65 ⁽¹⁾	268	0.73 ⁽¹⁾	40	0.54	938
D2b_1 To what extent is the following item a barrier to participation in RCC programs: Cost/too expensive?	2.21 ⁽³⁾⁽⁵⁾	348	2.35	44	1.72	27	2.50	31	1.88 ⁽³⁾	158	2.56	29	2.15	636
D2b_2 To what extent is the following item a barrier to participation in RCC programs: Lack of transportation?	1.17	360	1.50	43	1.08	28	1.46	30	1.38 ⁽³⁾	161	1.45	29	1.27	651
D2b_3 To what extent is the following item a barrier to participation in RCC programs: Locations of programming too far/not convenient?	1.57	351	2.17 ⁽³⁾⁽⁵⁾	43	1.32	28	1.86	33	1.42	153	1.41	32	1.57	639
D2b_4 To what extent is the following item a barrier to participation in RCC programs: Duration of commitment?	2.27 ⁽⁴⁾⁽⁵⁾	336	1.94	38	2.46 ⁽⁴⁾	26	1.69	33	1.96	148	2.06	30	2.14	610
D2b_5 To what extent is the following item a barrier to participation in RCC programs: Not enough time/too busy?	3.81 ⁽⁴⁾⁽⁵⁾⁽⁶⁾	378	3.47 ⁽⁵⁾	45	3.67 ⁽⁴⁾⁽⁵⁾	28	2.77	26	2.66	156	3.15	31	3.44	664

				Em	ploymen	t Sta	tus							
	Working fu (1)	III-time	Working pa (2)	art-time	Working employed		Homer (4		Retire	d (5)	Other (6))	To	tal
	Mean	Ν	Mean	Ν	Mean	Ν	Mean	Ν	Mean	Ν	Mean	Ν	Mean	Ν
D2b_6 To what extent is the following item a barrier to participation in RCC programs: Current programs are scheduled at inconvenient times?	3.31 ⁽⁵⁾	307	2.69	39	3.14 ⁽⁵⁾	23	3.06 ⁽⁵⁾	25	2.26	137	3.43 ⁽⁵⁾	26	3.00	558
D2b_7 To what extent is the following item a barrier to participation in RCC programs: Program schedule is inconsistent?	2.16 ⁽³⁾⁽⁵⁾	225	1.90	32	1.63	16	1.90	24	1.73	111	2.88	17	2.02	425
D2b_8 To what extent is the following item a barrier to participation in RCC programs: Classes/programs that I want to take overlap?	1.70 ⁽³⁾	259	2.62 ⁽³⁾⁽⁵⁾	33	1.30	19	1.83	25	1.61	117	1.97	25	1.75	477
D2b_9 To what extent is the following item a barrier to participation in RCC programs: Lack of awareness for existing programs?	3.01 ⁽³⁾⁽⁵⁾	353	2.80	40	2.06	28	2.69	27	2.32	145	3.30	23	2.78	616
D2b_10 To what extent is the following item a barrier to participation in RCC programs: Difficulty with registration?	1.73 ⁽⁴⁾	286	1.96 ⁽⁴⁾	32	1.42	24	1.26	23	1.59 ⁽⁴⁾	141	3.33 ⁽¹⁾⁽²⁾⁽³⁾⁽⁴⁾⁽⁵⁾	25	1.75	531
D2b_11 To what extent is the following item a barrier to participation in RCC programs: Classes/programs always full?	2.04	213	1.82	23	1.71	18	2.64	26	2.10	117	3.29 ⁽¹⁾⁽²⁾⁽³⁾⁽⁵⁾	25	2.14	422
D2b_12 To what extent is the following item a barrier to participation in RCC programs: Something else?	3.27 ⁽³⁾	45	3.31 ⁽³⁾	4	1.00	4	4.27 ⁽³⁾	3	3.24 ⁽³⁾	30	3.09	4	3.19	90
E3r How important is it to you that RCC continues to update existing facilities and carry out renovations?	3.68	417	3.92	52	3.77	36	4.08	35	3.70	247	4.29 ⁽¹⁾⁽³⁾⁽⁵⁾	38	3.75	825

				Em	ploymen	t Sta	tus							
	Working fu (1)	III-time	Working pa (2)	art-time	Working : employed		Home (4	maker 1)	Retire	ed (5)	Other (6)	To	tal
	Mean	Ν	Mean	Ν	Mean	Ν	Mean	Ν	Mean	Ν	Mean	Ν	Mean	Ν
E5r How interested would you be in Reston having a larger venue in which to see music, dance, film screenings, or other types of performances that require a big stage to host?	3.56 ⁽⁵⁾	451	3.86 ⁽³⁾⁽⁵⁾	56	3.20	34	3.54	26	3.28	240	4.01 ⁽³⁾⁽⁵⁾	36	3.51	842
E6r If an arts venue is built by a developer, do you support RCC operating the venue on behalf of the community?	3.78 ⁽⁵⁾	450	4.13 ⁽¹⁾⁽⁵⁾	53	3.87	33	3.97	28	3.46	238	4.47 ⁽¹⁾⁽³⁾⁽⁵⁾	34	3.75	836
E7r Do you support RCC financing the building of a new arts venue by means of a bond issue?	2.69	442	3.38 ⁽¹⁾⁽³⁾⁽⁵⁾	52	2.64	35	2.71	25	2.67	237	3.55 ⁽¹⁾⁽³⁾⁽⁴⁾⁽⁵⁾	28	2.76	818

Footnote: Scale of B2r: 1=Not at all familiar; 3=Very familiar Scale of C1r: 0=No; 1=Yes

Scale of E3r: 1=Not at all important; 5=Very important Scale of E6r: 1 and E7r=Not at all supportive; 5=Very supportive

Scale of B3r: 1=Not at all important; 4=Very important Scale of D2b_1 through D2b_12: 1=Not at all a barrier; 5=Significant barrier Scale of E5r: 1=Not at all interested; 5=Very interested

	ls	your job l	ocated in	Reston or	elsewhere	e?
	Rest	on (1)	Elsewh	ere (2)	Тс	otal
	Mean	N	Mean	Ν	Mean	Ν
B2r How familiar are you with the programs of Reston Community Center?	2.00	159	1.95	373	1.97	532
B3r How important would you say that RCC is to the overall quality of life in Reston?	3.35 ⁽²⁾	144	3.14	341	3.20	486
C1r In the past 12 months, have you and/or a household member attended a performance, class, workshop, or event at RCC or RCC-sponsored event	0.52	153	0.45	370	0.47	523
D2b_1 To what extent is the following item a barrier to participation in RCC programs: Cost/too expensive?	2.39	108	2.17	275	2.23	383
D2b_2 To what extent is the following item a barrier to participation in RCC programs: Lack of transportation?	1.21	111	1.15	284	1.16	394
D2b_3 To what extent is the following item a barrier to participation in RCC programs: Locations of programming too far/not convenient?	1.71	114	1.58	270	1.62	384
D2b_4 To what extent is the following item a barrier to participation in RCC programs: Duration of commitment?	2.18	106	2.26	259	2.23	365
D2b_5 To what extent is the following item a barrier to participation in RCC programs: Not enough time/too busy?	3.58	116	3.83	296	3.76	412
D2b_6 To what extent is the following item a barrier to participation in RCC programs: Current programs are scheduled at inconvenient times?	3.34	100	3.20	238	3.24	338
D2b_7 To what extent is the following item a barrier to participation in RCC programs: Program schedule is inconsistent?	2.06	82	2.07	169	2.07	251
D2b_8 To what extent is the following item a barrier to participation in RCC programs: Classes/programs that I want to take overlap?	1.78	91	1.71	191	1.73	281
D2b_9 To what extent is the following item a barrier to participation in RCC programs: Lack of awareness for existing programs?	2.96	114	2.97	273	2.97	387
D2b_10 To what extent is the following item a barrier to participation in RCC programs: Difficulty with registration?	1.78	95	1.67	214	1.70	309
D2b_11 To what extent is the following item a barrier to participation in RCC programs: Classes/programs always full?	1.99	68	1.96	158	1.97	226

	ls	your job l	ocated in	Reston or	elsewhere	∋?
	Rest	on (1)	Elsewh	nere (2)	Тс	tal
	Mean	N	Mean	Ν	Mean	Ν
D2b_12 To what extent is the following item a barrier to participation in RCC programs: Something else?	2.29	19	3.35	28	2.92	47
E3r How important is it to you that RCC continues to update existing facilities and carry out renovations?	3.97 ⁽²⁾	133	3.67	321	3.76	454
E5r How interested would you be in Reston having a larger venue in which to see music, dance, film screenings, or other types of performances that require a big stage to host?	3.78	141	3.58	343	3.64	484
E6r If an arts venue is built by a developer, do you support RCC operating the venue on behalf of the community?	3.82	141	3.87	345	3.85	486
E7r Do you support RCC financing the building of a new arts venue by means of a bond issue?	2.77	138	2.83	344	2.81	482

Footnote: Scale of B2r: 1=Not at all familiar; 3=Very familiar Scale of B3r: 1=Not at all important; 4=Very important

Scale of C1r: 0=No; 1=Yes Scale of C2b_1 through D2b_12: 1=Not at all a barrier; 5=Significant barrier Scale of E3r: 1=Not at all important; 5=Very important Scale of E5r: 1=Not at all interested; 5=Very interested Scale of E6r and E7r: 1=Not at all supportive; 5=Very supportive

	Do you d	•	e in your ho ntal proper			ercial or
	Yes	(1)	No	(2)	Та	otal
	Mean	Ν	Mean	Ν	Mean	Ν
B2r How familiar are you with the programs of Reston Community Center?	2.20	39	2.09	914	2.09	953
B3r How important would you say that RCC is to the overall quality of life in Reston?	3.41	39	3.29	860	3.29	898
C1r In the past 12 months, have you and/or a household member attended a performance, class, workshop, or event at RCC or RCC-sponsored event	0.57	39	0.54	908	0.54	947
D2b_1 To what extent is the following item a barrier to participation in RCC programs: Cost/too expensive?	1.67	26	2.17 ⁽¹⁾	619	2.15	644
D2b_2 To what extent is the following item a barrier to participation in RCC programs: Lack of transportation?	1.45	23	1.26	636	1.26	658
D2b_3 To what extent is the following item a barrier to participation in RCC programs: Locations of programming too far/not convenient?	1.55	24	1.57	622	1.57	647
D2b_4 To what extent is the following item a barrier to participation in RCC programs: Duration of commitment?	1.86	24	2.16	590	2.14	615
D2b_5 To what extent is the following item a barrier to participation in RCC programs: Not enough time/too busy?	3.23	27	3.43	644	3.42	671
D2b_6 To what extent is the following item a barrier to participation in RCC programs: Current programs are scheduled at inconvenient times?	2.50	24	3.01 ⁽¹⁾	541	2.99	565
D2b_7 To what extent is the following item a barrier to participation in RCC programs: Program schedule is inconsistent?	1.48	17	2.02(1)	417	2.00	434
D2b_8 To what extent is the following item a barrier to participation in RCC programs: Classes/programs that I want to take overlap?	1.35	20	1.75 ⁽¹⁾	465	1.73	485
D2b_9 To what extent is the following item a barrier to participation in RCC programs: Lack of awareness for existing programs?	2.15	24	2.80 ⁽¹⁾	600	2.77	624

	Do you	Do you or anyone in your household own commer rental property in Reston?								
	Yes	s (1)	No	(2)	Тс	tal				
	Mean	Ν	Mean	Ν	Mean	Ν				
D2b_10 To what extent is the following item a barrier to participation in RCC programs: Difficulty with registration?	1.71	25	1.74	511	1.74	536				
D2b_11 To what extent is the following item a barrier to participation in RCC programs: Classes/programs always full?	2.28	18	2.13	407	2.14	424				
D2b_12 To what extent is the following item a barrier to participation in RCC programs: Something else?	2.27	5	3.23	88	3.18	93				
E3r How important is it to you that RCC continues to update existing facilities and carry out renovations?	3.85	36	3.75	800	3.76	835				
E5r How interested would you be in Reston having a larger venue in which to see music, dance, film screenings, or other types of performances that require a big stage to host?	3.67	34	3.50	823	3.50	857				
E6r If an arts venue is built by a developer, do you support RCC operating the venue on behalf of the community?	3.90	37	3.76	808	3.77	844				
E7r Do you support RCC financing the building of a new arts venue by means of a bond issue?	2.99	39	2.76	788	2.77	827				

Footnote: Scale of B2r: 1=Not at all familiar; 3=Very familiar Scale of B3r: 1=Not at all important; 4=Very important Scale of C1r: 0=No; 1=Yes

Scale of D2b_1 through D2b_12: 1=Not at all a barrier; 5=Significant barrier

Scale of E3r: 1=Not at all important; 5=Very important

- Scale of E5r: 1=Not at all interested; 5=Very interested
- Scale of E6r and E7r: 1=Not at all supportive; 5=Very supportive

	Do you		e in your h iness loca			erate a
	Ye	s (1)	No	(2)	Тс	otal
	Mean	N	Mean	N	Mean	N
B2r How familiar are you with the programs of Reston Community Center?	2.07	63	2.10	884	2.09	948
B3r How important would you say that RCC is to the overall quality of life in Reston?	3.14	60	3.31	834	3.29	894
C1r In the past 12 months, have you and/or a household member attended a performance, class, workshop, or event at RCC or RCC-sponsored event	0.49	62	0.54	878	0.54	940
D2b_1 To what extent is the following item a barrier to participation in RCC programs: Cost/too expensive?	1.85	38	2.16	605	2.15	643
D2b_2 To what extent is the following item a barrier to participation in RCC programs: Lack of transportation?	1.14	38	1.27	619	1.26	657
D2b_3 To what extent is the following item a barrier to participation in RCC programs: Locations of programming too far/not convenient?	1.42	37	1.58	608	1.57	645
D2b_4 To what extent is the following item a barrier to participation in RCC programs: Duration of commitment?	2.23	36	2.13	577	2.13	613
D2b_5 To what extent is the following item a barrier to participation in RCC programs: Not enough time/too busy?	3.75	38	3.41	631	3.43	669
D2b_6 To what extent is the following item a barrier to participation in RCC programs: Current programs are scheduled at inconvenient times?	2.80	34	3.00	529	2.99	563
D2b_7 To what extent is the following item a barrier to participation in RCC programs: Program schedule is inconsistent?	1.90	25	2.01	405	2.00	431
D2b_8 To what extent is the following item a barrier to participation in RCC programs: Classes/programs that I want to take overlap?	1.44	26	1.75	455	1.74	481
D2b_9 To what extent is the following item a barrier to participation in RCC programs: Lack of awareness for existing programs?	2.36	31	2.79	589	2.77	620
D2b_10 To what extent is the following item a barrier to participation in RCC programs: Difficulty with registration?	1.55	31	1.74	503	1.73	534

	Do you	Do you or anyone in your household own or opera business located in Reston?								
	Ye	s (1)	No	(2)	То	otal				
	Mean N		Mean	Ν	Mean	Ν				
D2b_11 To what extent is the following item a barrier to participation in RCC programs: Classes/programs always full?	1.69	26	2.17	398	2.14	424				
D2b_12 To what extent is the following item a barrier to participation in RCC programs: Something else?	2.15	8	3.24	83	3.15	91				
E3r How important is it to you that RCC continues to update existing facilities and carry out renovations?	3.50 56		3.77	769	3.75	825				
E5r How interested would you be in Reston having a larger venue in which to see music, dance, film screenings, or other types of performances that require a big stage to host?	3.19	57	3.52	791	3.50	848				
E6r If an arts venue is built by a developer, do you support RCC operating the venue on behalf of the community?	3.64	56	3.76	783	3.75	839				
E7r Do you support RCC financing the building of a new arts venue by means of a bond issue?	2.60	59	2.76	762	2.75	821				

Footnote: Scale of B2r: 1=Not at all familiar; 3=Very familiar

Scale of B3r: 1=Not at all important; 4=Very important

Scale of D2b_1 through D2b_12: 1=Not at all a barrier; 5=Significant barrier Scale of E3r: 1=Not at all important; 5=Very important Scale of E5r: 1=Not at all interested; 5=Very interested

Scale of E6r and E7r: 1=Not at all supportive; 5=Very supportive

	ls E	nglish the	language house	primarily s hold?	spoken in	your
	Yes	s (1)	No	(2)	То	tal
	Mean	N	Mean	N	Mean	Ν
B2r How familiar are you with the programs of Reston Community Center?	2.09	889	2.07	65	2.09	953
B3r How important would you say that RCC is to the overall quality of life in Reston?	3.28	831	3.52 ⁽¹⁾	68	3.30	899
C1r In the past 12 months, have you and/or a household member attended a performance, class, workshop, or event at RCC or RCC-sponsored event	0.54	874	0.59	71	0.54	944
D2b_1 To what extent is the following item a barrier to participation in RCC programs: Cost/too expensive?	2.09	612	2.98 ⁽¹⁾	35	2.14	647
D2b_2 To what extent is the following item a barrier to participation in RCC programs: Lack of transportation?	1.23	628	1.84	33	1.26	662
D2b_3 To what extent is the following item a barrier to participation in RCC programs: Locations of programming too far/not convenient?	1.55	614	2.05	36	1.57	650
D2b_4 To what extent is the following item a barrier to participation in RCC programs: Duration of commitment?	2.12	587	2.51	31	2.14	618
D2b_5 To what extent is the following item a barrier to participation in RCC programs: Not enough time/too busy?	3.44	639	3.22	34	3.43	673
D2b_6 To what extent is the following item a barrier to participation in RCC programs: Current programs are scheduled at inconvenient times?	2.97	535	3.23	33	2.99	568
D2b_7 To what extent is the following item a barrier to participation in RCC programs: Program schedule is inconsistent?	1.97	409	2.24	23	1.99	432
D2b_8 To what extent is the following item a barrier to participation in RCC programs: Classes/programs that I want to take overlap?	1.67	459	2.57	24	1.72	484
D2b_9 To what extent is the following item a barrier to participation in RCC programs: Lack of awareness for existing programs?	2.75	601	3.34	25	2.78	626
D2b_10 To what extent is the following item a barrier to participation in RCC programs: Difficulty with registration?	1.70	514	2.42	25	1.73	539
D2b_11 To what extent is the following item a barrier to participation in RCC programs: Classes/programs always full?	2.07	401	3.04 ⁽¹⁾	27	2.13	428

	Is English the language primarily spoken in your household?								
	Yes	s (1)	No	(2)	То	tal			
	Mean	Ν	Mean N		Mean	Ν			
D2b_12 To what extent is the following item a barrier to participation in RCC programs: Something else?	3.14	84	3.41	8	3.16	92			
E3r How important is it to you that RCC continues to update existing facilities and carry out renovations?	3.77 777		3.47	54	3.75	831			
E5r How interested would you be in Reston having a larger venue in which to see music, dance, film screenings, or other types of performances that require a big stage to host?	3.51	798	3.40	55	3.51	853			
E6r If an arts venue is built by a developer, do you support RCC operating the venue on behalf of the community?	3.77 799		3.55	45	3.76	845			
E7r Do you support RCC financing the building of a new arts venue by means of a bond issue?	2.74	785	3.13	43	2.76	828			

Footnote: Scale of B2r: 1=Not at all familiar; 3=Very familiar

Scale of B3r: 1=Not at all important; 4=Very important

Scale of C1r: 0=No; 1=Yes

Scale of D2b_1 through D2b_12: 1=Not at all a barrier; 5=Significant barrier

Scale of E5r: 1=Not at all interested; 5=Very important Scale of E6r and E7r: 1=Not at all supportive; 5=Very supportive

	Do you consider yourself to be of Hispanic or L origin?								
	Yes	s (1)	No	(2)	To	otal			
	Mean	N	Mean	Ν	Mean	N			
B2r How familiar are you with the programs of Reston Community Center?	1.81	38	2.10	874	2.09	912			
B3r How important would you say that RCC is to the overall quality of life in Reston?	3.20	39	3.31	814	3.31	853			
C1r In the past 12 months, have you and/or a household member attended a performance, class, workshop, or event at RCC or RCC-sponsored event	0.39	45	0.56	860	0.55	905			
D2b_1 To what extent is the following item a barrier to participation in RCC programs: Cost/too expensive?	1.84	28	2.13	599	2.12	627			
D2b_2 To what extent is the following item a barrier to participation in RCC programs: Lack of transportation?	1.07	27	1.24 ⁽¹⁾	611	1.23	638			
D2b_3 To what extent is the following item a barrier to participation in RCC programs: Locations of programming too far/not convenient?	1.28	27	1.58 ⁽¹⁾	605	1.57	632			
D2b_4 To what extent is the following item a barrier to participation in RCC programs: Duration of commitment?	2.10	26	2.11	571	2.11	597			
D2b_5 To what extent is the following item a barrier to participation in RCC programs: Not enough time/too busy?	3.44	28	3.41	622	3.41	650			
D2b_6 To what extent is the following item a barrier to participation in RCC programs: Current programs are scheduled at inconvenient times?	2.97	21	2.96	525	2.96	546			
D2b_7 To what extent is the following item a barrier to participation in RCC programs: Program schedule is inconsistent?	2.27	16	1.99	402	2.00	418			
D2b_8 To what extent is the following item a barrier to participation in RCC programs: Classes/programs that I want to take overlap?	1.45	23	1.73	447	1.72	470			
D2b_9 To what extent is the following item a barrier to participation in RCC programs: Lack of awareness for existing programs?	3.17	27	2.76	576	2.78	603			
D2b_10 To what extent is the following item a barrier to participation in RCC programs: Difficulty with registration?	2.03	22	1.73	498	1.75	521			

	Do yo	Do you consider yourself to be of Hispanic origin?								
	Yes	s (1)	No	(2)	Total					
	Mean	N	Mean	N	Mean	N				
D2b_11 To what extent is the following item a barrier to participation in RCC programs: Classes/programs always full?	2.14	18	2.12	397	2.12	415				
D2b_12 To what extent is the following item a barrier to participation in RCC programs: Something else?	2.69	4	3.12	83	3.10	86				
E3r How important is it to you that RCC continues to update existing facilities and carry out renovations?	3.59	34	3.78	761	3.78	794				
E5r How interested would you be in Reston having a larger venue in which to see music, dance, film screenings, or other types of performances that require a big stage to host?	3.30	39	3.53	770	3.52	809				
E6r If an arts venue is built by a developer, do you support RCC operating the venue on behalf of the community?	3.78	36	3.77	775	3.77	811				
E7r Do you support RCC financing the building of a new arts venue by means of a bond issue?	2.91	35	2.78	756	2.79	791				

Footnote: Scale of B2r: 1=Not at all familiar; 3=Very familiar

Scale of B3r: 1=Not at all important; 4=Very important

Scale of C1r: 0=No; 1=Yes

Scale of D2b_1 through D2b_12: 1=Not at all a barrier; 5=Significant barrier

Scale of E3r: 1=Not at all important; 5=Very important

Scale of E5r: 1=Not at all interested; 5=Very interested

Scale of E6r and E7r: 1=Not at all supportive; 5=Very supportive

				Ra	icial and e	ethnicity	/			
	White	(1)	Black or A America		Asian	(3)	Multiracial o race (4		Tota	al
	Mean	Ν	Mean	Ν	Mean	Ν	Mean	Ν	Mean	Ν
B2r How familiar are you with the programs of Reston Community Center?	2.10	705	2.08	63	1.95	93	2.09	15	2.08	876
B3r How important would you say that RCC is to the overall quality of life in Reston?	3.28	651	3.49	63	3.39	88	3.48	18	3.31	820
C1r In the past 12 months, have you and/or a household member attended a performance, class, workshop, or event at RCC or RCC-sponsored event	0.53	693	0.65	63	0.53	92	0.52	20	0.54	867
D2b_1 To what extent is the following item a barrier to participation in RCC programs: Cost/too expensive?	2.02	492	2.76	47	2.29	50	3.32 ⁽¹⁾	10	2.12	599
D2b_2 To what extent is the following item a barrier to participation in RCC programs: Lack of transportation?	1.19	504	1.25	48	1.69	52	2.47	9	1.26	613
D2b_3 To what extent is the following item a barrier to participation in RCC programs: Locations of programming too far/not convenient?	1.51	496	1.47	49	2.09 ⁽¹⁾	49	2.98 ⁽¹⁾⁽²⁾	9	1.57	603
D2b_4 To what extent is the following item a barrier to participation in RCC programs: Duration of commitment?	2.09	465	1.83	46	2.67 ⁽¹⁾⁽²⁾	54	2.20	9	2.13	574
D2b_5 To what extent is the following item a barrier to participation in RCC programs: Not enough time/too busy?	3.38	511	3.78	49	3.57	53	3.76	10	3.43	623
D2b_6 To what extent is the following item a barrier to participation in RCC programs: Current programs are scheduled at inconvenient times?	2.88	420	3.22	48	3.38(1)	46	3.86 ⁽¹⁾	9	2.97	523
D2b_7 To what extent is the following item a barrier to participation in RCC programs: Program schedule is inconsistent?	1.86	321	2.43	38	2.26	36	3.09 ⁽¹⁾	8	1.97	403
D2b_8 To what extent is the following item a barrier to participation in RCC programs: Classes/programs that I want to take overlap?	1.57	364	2.51 ⁽¹⁾	43	1.79	33	2.60 ⁽¹⁾	9	1.70	449

		Racial and ethnicity										
	White	(1)	Black or Afri American (Asian	(3)	Multiracial or other race (4)		Tota	al		
	Mean	N	Mean	Ν	Mean	Ν	Mean	Ν	Mean	Ν		
D2b_9 To what extent is the following item a barrier to participation in RCC programs: Lack of awareness for existing programs?	2.73	485	3.13	34	3.19	49	2.25	9	2.79	578		
D2b_10 To what extent is the following item a barrier to participation in RCC programs: Difficulty with registration?	1.63	403	2.31	42	2.35 ⁽¹⁾⁽⁴⁾	41	1.51	9	1.74	495		
D2b_11 To what extent is the following item a barrier to participation in RCC programs: Classes/programs always full?	1.90	318	2.87	33	2.94 ⁽¹⁾	33	3.79 ⁽¹⁾	8	2.11	392		
D2b_12 To what extent is the following item a barrier to participation in RCC programs: Something else?	3.06 ⁽³⁾	68	3.45 ⁽³⁾	4	2.55	4	2.87 ⁽³⁾	1	3.05	77		
E3r How important is it to you that RCC continues to update existing facilities and carry out renovations?	3.80 ⁽³⁾	614	4.05	53	3.48	79	4.09 ⁽³⁾	12	3.79	757		
E5r How interested would you be in Reston having a larger venue in which to see music, dance, film screenings, or other types of performances that require a big stage to host?	3.53	627	4.18 ⁽¹⁾⁽³⁾⁽⁴)	60	3.28	80	3.01	13	3.55	780		
E6r If an arts venue is built by a developer, do you support RCC operating the venue on behalf of the community?	3.81 ⁽³⁾	636	4.25 ⁽¹⁾⁽³⁾	63	3.36	62	3.69	15	3.81	776		
E7r Do you support RCC financing the building of a new arts venue by means of a bond issue?	2.79	632	3.49 ⁽¹⁾⁽³⁾⁽⁴)	56	2.44	60	2.37	11	2.80	758		

Footnote: Scale of B2r: 1=Not at all familiar; 3=Very familiar Scale of C1r: 0=No; 1=Yes

Scale of E3r: 1=Not at all important; 5=Very important Scale of E6r: 1 and E7r=Not at all supportive; 5=Very supportive

Scale of B3r: 1=Not at all important; 4=Very important Scale of D2b_1 through D2b_12: 1=Not at all a barrier; 5=Significant barrier Scale of E5r: 1=Not at all interested; 5=Very interested

	Household income									
	Less than \$ (1)	Less than \$50,000 (1)		\$99,999	\$100,00 \$149,99		\$150,000 and higher (4)		Tot	al
	Mean	Ν	Mean	Ν	Mean	Ν	Mean	Ν	Mean	Ν
B2r How familiar are you with the programs of Reston Community Center?	2.01	75	2.16	211	2.01	152	2.03	289	2.06	727
B3r How important would you say that RCC is to the overall quality of life in Reston?	3.60 ⁽²⁾⁽³⁾⁽⁴⁾	70	3.36	205	3.18	136	3.26	266	3.31	676
C1r In the past 12 months, have you and/or a household member attended a performance, class, workshop, or event at RCC or RCC-sponsored event	0.64	74	0.59	204	0.48	146	0.55	289	0.56	714
D2b_1 To what extent is the following item a barrier to participation in RCC programs: Cost/too expensive?	3.28 ⁽³⁾⁽⁴⁾	47	2.48 ⁽⁴⁾	147	2.32 ⁽⁴⁾	102	1.64	199	2.19	496
D2b_2 To what extent is the following item a barrier to participation in RCC programs: Lack of transportation?	1.85	46	1.27	153	1.19	103	1.13	204	1.25	505
D2b_3 To what extent is the following item a barrier to participation in RCC programs: Locations of programming too far/not convenient?	2.15	52	1.50	148	1.61	107	1.44	195	1.57	501
D2b_4 To what extent is the following item a barrier to participation in RCC programs: Duration of commitment?	1.90	47	1.86	136	2.28 ⁽²⁾	97	2.25 ⁽²⁾	197	2.11	478
D2b_5 To what extent is the following item a barrier to participation in RCC programs: Not enough time/too busy?	3.39	50	2.99	153	3.42 ⁽²⁾	110	3.81 ⁽²⁾⁽³⁾	210	3.45	522
D2b_6 To what extent is the following item a barrier to participation in RCC programs: Current programs are scheduled at inconvenient times?	3.57 ⁽²⁾⁽⁴⁾	48	2.61	136	3.15 ⁽²⁾	94	2.91	159	2.94	437
D2b_7 To what extent is the following item a barrier to participation in RCC programs: Program schedule is inconsistent?	2.65 ⁽⁴⁾	35	1.95	108	1.96	76	1.82	123	1.98	342
D2b_8 To what extent is the following item a barrier to participation in RCC programs: Classes/programs that I want to take overlap?	3.04 ⁽²⁾⁽³⁾⁽⁴⁾	41	1.77	118	1.69	76	1.48	144	1.78	379

		Household income									
	Less than \$4 (1)	Less than \$50,000 (1)		\$50,000 to \$99,999 (2)		\$100,000 to \$149,999 (3)		0 and (4)	Tot	al	
	Mean	Ν	Mean	N	Mean	N	Mean	Ν	Mean	Ν	
D2b_9 To what extent is the following item a barrier to participation in RCC programs: Lack of awareness for existing programs?	3.10	38	2.64	136	2.80	107	2.76	196	2.76	477	
D2b_10 To what extent is the following item a barrier to participation in RCC programs: Difficulty with registration?	2.46	36	1.71	132	1.89	84	1.59	161	1.76	413	
D2b_11 To what extent is the following item a barrier to participation in RCC programs: Classes/programs always full?	3.34 ⁽²⁾⁽³⁾⁽⁴⁾	35	2.08	101	2.10	68	1.78	128	2.10	332	
D2b_12 To what extent is the following item a barrier to participation in RCC programs: Something else?	3.89	5	2.66	26	2.62	15	3.43	22	3.00	68	
E3r How important is it to you that RCC continues to update existing facilities and carry out renovations?	3.92	60	3.77	179	3.79	124	3.80	262	3.80	626	
E5r How interested would you be in Reston having a larger venue in which to see music, dance, film screenings, or other types of performances that require a big stage to host?	3.59	64	3.60	198	3.45	128	3.63	265	3.58	656	
E6r If an arts venue is built by a developer, do you support RCC operating the venue on behalf of the community?	3.75	56	3.94	193	3.63	135	3.84	266	3.82	651	
E7r Do you support RCC financing the building of a new arts venue by means of a bond issue?	2.96	49	2.97 ⁽³⁾	188	2.48	129	2.97 ⁽³⁾	270	2.87	636	

Footnote: Scale of B2r: 1=Not at all familiar; 3=Very familiar Scale of C1r: 0=No; 1=Yes Scale of E3r: 1=Not at all important; 5=Very important Scale of E6r: 1 and E7r=Not at all supportive; 5=Very supportive

Scale of B3r: 1=Not at all important; 4=Very important Scale of D2b_1 through D2b_12: 1=Not at all a barrier; 5=Significant barrier Scale of E5r: 1=Not at all interested; 5=Very interested

Appendix E: Questionnaire

Reston Community Center Survey 2019



The University of Virginia Center for Survey Research is sending you this survey request on behalf of Reston Community Center (RCC). Thank you for taking the time to complete this questionnaire that will help RCC best serve the needs and priorities of this community. Your opinions and perspective are very important.

The survey's purpose: We want to understand the preferences and experiences of residents in Reston regarding leisure, recreational, and cultural activities. Specifically, we are interested in how people want to spend their leisure time, how they find out about leisure and cultural opportunities, and how people feel about the potential of a new performing arts center.

Who can participate?

- A resident of Reston who is at least 18 years old.
- If there is more than one adult in the household, we request that the survey be completed by the adult with the next birthday. This helps to ensure a random sample.

Your responses will be kept confidential

- Your responses are completely confidential and will never be publicly identified with you individually. Your name or contact information will not be linked to your survey responses following data collection.
- At the end of the survey, you have the option to provide an email address to share with RCC, which they may use to send you results of the survey.

General instructions

- Circle the number of your response to the question or check the boxes that apply.
- > You can decline to take part in the survey or skip any questions you do not wish to answer.
- When you finish answering the questions, put your survey in the envelope provided and drop it in any mailbox. No postage is required.

How long will it take?

> The survey should take about 20-25 minutes to complete.

For more information

- Center for Survey Research: surveys3@virginia.edu, 434-243-5232
- Reston Community Center: Leila Gordon, leila.gordon@fairfaxcounty.gov, 703-390-6142

Your participation in this survey is voluntary, and you may withdraw your submitted responses at any point (contact CSR to do). There are no known risks or direct benefits associated with participating. However, your individual cooperation is very important to the success of this study and is greatly appreciated! We thank you for your time.

This survey has been approved by the University of Virginia's Institutional Review Board for the Social and Behavioral Sciences (Project #2731). Question or concerns? Contact Tonya R. Moon, Ph.D. Chair, Institutional Review Board for the Social and Behavioral Sciences at (434) 924-5999 or irbsbshelp@virginia.edu.

Reston Community Center (RCC) offers more than 2,000 leisure time programs, performances, classes, trips, and events to Reston residents and employees during the course of the year. RCC has two facilities, which include an indoor aquatics center, 290-seat theatre, computer classroom, ceramics studio, art gallery and woodshop, as well as large and small meeting rooms.

RCC is distinct from the Reston Association (RA).

RCC is funded primarily by residential and commercial real estate taxes in Reston (Small Tax District 5), as well as by user fees.

The RCC website has a great deal of information about their programs, services and facilities. You may also register for programs, check room rental availability or purchase tickets on their website at <u>www.restoncommunitycenter.com</u>.

A. Choose who will respond to this survey


A1. Is there more than one person age 18 or older living in this household?

- **-** 1 Yes
 - 2 No \rightarrow (Go on to A2)
- →

A1a. (If Yes) Including yourself, how many people age 18 or older live in this household?

A1b. **The adult with the next birthday** should complete this questionnaire. This way, across all households, the survey includes responses from adults of all ages and positions within the household.

A2. What is your 5-digit zip code?



B. Reston Community Center Awareness

We would like to start by asking about your familiarity and experience with Reston Community Center.

B1. Have you ever heard of Reston Community Center or its programs? Please be aware that Reston Community Center (RCC) is distinct from Reston Association (RA). This questionnaire is asking exclusively about RCC programs and services.

- 1 Yes
- 2 No \rightarrow (Go on to Section G, page 12)

B2. How familiar are you with the programs of Reston Community Center?

- 1 Very familiar
- 2 Somewhat familiar with the programs
- 3 Not at all familiar with the programs
- 4 Not sure

B3. How important would you say that RCC is to the overall quality of life in Reston?

- 1 Very important
- 2 Somewhat important
- 3 Not very important
- 4 Not at all important
- 5 Don't know

B4. In your opinion, does RCC make Reston a more attractive place to live?

- 1 Yes
- 2 No
- 3 Don't know

B5. In your opinion, does RCC make Reston a more attractive place for a business to locate?

- 1 Yes
- 2 No
- 3 It depends
- 4 Don't know

C. Programs and Services

C1. In the past 12 months, have you and/or a household member attended a performance, class, workshop, or event at Reston Community Center (either facility) or an RCC-sponsored event (such as Take a Break, other summer concerts or festivals like the Reston Multicultural Festival)?

-1 No (Skip to C1c) ·2 Yes Cla. (If Yes) Thinking of all of the household members who have participated in RCC programs in the last 12 months, please check all of the ranges that match the current ages of household RCC participants, including yourself if applicable. Less than 5 years old \Box 5 to 11 years old \Box 12 to 18 years old \Box 19 to 29 years old □ 30 to 39 years old \Box 40 to 49 years old \Box 50 to 65 years old □ 66 years and older C1b. These days, about how often do you or other members of your household participate in RCC programs or services? 1. Multiple times a week 2. About once a week 3. A few times a month 4. Only occasionally 5. Not sure/Don't know After answering C1b, please go on to C2, page $5 \rightarrow$ C1c. (If No) Why have you and/or your household not attended a class, workshop, or event at RCC or an RCC-sponsored event in the past 12 months? Please check all that apply. □ Too busy, not enough time □ Too expensive **Q** RCC programs/activities aren't offered at a convenient time □ Locations are too far away/not convenient □ Lack of transportation □ Family participated when kids were younger, but they're now older □ I don't know enough about current programs/activities RCC offers • Only recently moved to Reston □ Current RCC programs/activities are not interesting to me/my family □ Not interested in leisure/recreational activities in general □ Other (please specify): _ Cld. Have you or any member of your family ever attended a class, workshop, or event at RCC or an RCC-sponsored event? 1. No 2. Yes 3. Not sure/Don't know

C2. For each of the following types of programs or services, please indicate if anyone in your household has participated in the program, would be interested in participating, *or* if it's not of interest. *Please circle one answer per program. Refer to Table 1 on the insert for examples of specific programs within each type of programming listed below.*

	Have participated/ Currently participate	May be interested in participating	Not ever interested in participating	Don't know
a. Rental of space for Reston individuals, organizations	1	2	3	9
b. Drop-in swim	1	2	3	9
c. Learn-to-swim lessons	1	2	3	9
d. Water-based fitness offerings	1	2	3	9
e. Arts education	1	2	3	9
f. Community events	1	2	3	9
g. Professional touring artist series at the CenterStage	1	2	3	9
h. Youth/teen	1	2	3	9
i. Lifelong learning	1	2	3	9
j. Land-based fitness/wellness	1	2	3	9
k. Collaboration and outreach (partnered programs; offsite programming)	1	2	3	9
1. Trips and tours	1	2	3	9

C3. From the list of programs in the previous question, and/or specific examples from Table 1 on the insert, please list the programs you consider the most relevant to you and your household.

C4. What programs or facilities would you like to see RCC offer that it does not currently? *List all that you wish to include.*

D. Access and Participation

The following questions ask about your intended use of RCC programs.

D1. How often would you like to participate in RCC programs and activities?

- 1 Regularly
- 2 Occasionally
- 3 A few times a year
- 4 No current interest in participating
- 5 Not sure/Don't know

D2. Would you like to participate in RCC programs/activities more than you currently do, either now, or in the future?

2 No \rightarrow (Go on to E1, page 7)

D2a. (If Yes) Specifically, what kind of programs or activities would you like to participate in or attend more? *Check all that apply*.

- □ Class
- □ Workshop
- □ RCC trip
- Performance
- □ Camp
- □ Other (please specify): ____

D2b. To what extent are the following items a barrier to your ability to participate in RCC programs? Use the following 5-point scale on which "1" means "Not at all a barrier" and "5" means "Significant barrier" as you evaluate each item.

means "Significant barrier" as you evaluate ea	ch item.					
	Not at all a barrier				Signifi- cant barrier	Don't know
a. Cost/too expensive	1	2	3	4	5	9
b. Lack of transportation	1	2	3	4	5	9
c. Locations of programming too far/not convenient	1	2	3	4	5	9
d. Duration of commitment	1	2	3	4	5	9
e. Not enough time/too busy	1	2	3	4	5	9
f. Current programs are scheduled at inconvenient times	1	2	3	4	5	9
g. Program schedule is inconsistent	1	2	3	4	5	9
h. Classes/programs that I want to take overlap	1	2	3	4	5	9
i. Lack of awareness for existing programs	1	2	3	4	5	9
j. Difficulty with registration	1	2	3	4	5	9
k. Classes/programs always full	1	2	3	4	5	9
1. Something else (please specify):	1	2	3	4	5	9

D2c. What could RCC do to enable you or your family to use RCC more?

E. Facilities

E1. Thinking not just about RCC, in your opinion, do the existing recreational and cultural facilities of all types in and around the Reston area meet the current demand?

- 1 Definitely
- 2 Probably
- 3 Probably not
- 4 Definitely not
- 5 Don't know

E2. For some of the current RCC programs, space is limited. Have you experienced any difficulty trying to sign up for RCC programs or use RCC facilities?

- 1 No, I haven't had difficulty signing up for programs
- 2 Yes, I have had difficulty when I tried to sign up
- 3 I didn't even try to sign up because of expected demand
- 4 Not applicable- I haven't wanted to sign up for programs
- 5 Not sure

E3. How important is it to you that RCC continues to update existing facilities and carry out renovations?

- -1 Very important
- 2 Important
- **_**3 Somewhat important
- 4 Slightly important
- 5 Not at all important
- 6 Not sure

≻

E3a. (If "Very important," "Important," or "Somewhat important") What updates or renovations would you like to see done to either of the two existing facilities?

	e
Desired updates to Hunters Woods facility:	Desired updates to Lake Anne facility:
	·

Currently, the CenterStage and Community Room at RCC Hunters Woods host a variety of performances and cultural events, and RCC is interested in the community's perspectives on expanding these cultural and arts venues. Reston developer Boston Properties has proposed a proffer of land for a new performing arts facility. The following questions ask about your preferences related to cultural events and your level of support for expanding arts venues in Reston.

E4. Which of the following types of art content do you or other members of your household like? *Check all that apply.*

- □ Independent films
- □ Art films
- Documentaries
- □ Traditional forms of music, dance, and theatre from America and Europe (e.g., classical music or dance; jazz music or dance; Broadway or similar forms of theatre)
- □ Contemporary music, dance, and theatre
- □ Culturally or ethnically-specific music, dance, and theatre; e.g., African, Hispanic, Arabic, Eastern, Asian or mixed content and perspectives with respect to culture
- □ Visual art exhibits
- Lectures or author events
- Poetry readings
- □ Standup comedy/improv
- □ Something else (please specify): _

E5. How interested would you be in Reston having a larger venue in which to see music, dance, film screenings, or other types of performances that require a big stage to host?

- 1 Very interested
- 2 Interested
- 3 Somewhat interested
- 4 Slightly interested
- 5 Not at all interested
- 6 I think RCC's existing facilities (CenterStage and RCC Community Room) are sufficient

E6. If an arts venue is built by a developer, to what extent do you support RCC operating that venue on behalf of the community? Assume that it would not result in raising the RCC tax rate.

- 1 Very supportive
- 2 Supportive
- 3 Somewhat supportive
- 4 Slightly supportive
- 5 Not at all supportive
- 6 Not sure

E7. Without a developer contribution, RCC would need to undertake a bond referendum to obtain authority from the community to borrow funds in order to build a new facility. To what extent do you support RCC financing the building of a new arts venue by means of a bond issue?

- 1 Very supportive
- 2 Supportive
- 3 Somewhat supportive
- 4 Slightly supportive
- 5 Not at all supportive
- 6 Not sure

As you may know, since 1979, RCC has been funded primarily by residential and commercial real estate taxes in Reston, as well as by user fees. The current Small District 5 tax rate is 4.7 cents for each \$100 of assessed property value, which is in addition to the Fairfax County baseline property tax. For example, if a house or business property was valued at \$300,000, the amount of tax going to RCC would be \$141 per year. Currently, about half of RCC's tax revenue comes from commercial property taxes and half comes from residential property taxes.

E8. Is your residence located within Small Tax District 5?

- 1 Yes
- 2 No
- 3 Not sure

E9. Before today, were you aware that RCC is supported through this property tax?

- 1 Yes
- 2 No

E10. When property values rise in our area, revenue raised from property taxes goes up, too. *If* more tax money was available to RCC due to new revenue, which of the following statements comes closest to your view? RCC should...

- 1 Increase the number/types of programs
- 2 Increase accessibility to programming by lowering prices/fees
- 3 Add features to programs and facilities
- 4 Something else (please specify): _____
- 5 Not sure

E11. RCC provides a fee waiver program to help people with limited economic means still participate in RCC programming. Qualifying for fee waiver status is based on income levels. Those participants pay a nominal fee to enroll or purchase tickets or passes. Qualified fee waiver patrons with children may enroll them in as many summer camp programs as desired (paying a nominal fee per offering). To what extent do you favor continuing this type of program to provide economic accessibility to RCC?

- 1 Very supportive
- 2 Supportive
- 3 Somewhat supportive
- 4 Slightly supportive
- 5 Not at all supportive
- 6 Depends (please specify): _____
- 7 Don't know

F. Communications

The following section asks about your use of media and how you find out about leisure and cultural programs.

F1. What types of media do you use on a regular basis? Check all that apply.

- □ Facebook
- **D** Twitter
- □ Instagram
- ListServ or Opt-in electronic boards/groups like "Next Door"
- □ Television streaming
- Print journalism
- Online journalism
- **Radio** local or satellite
- □ Something else (please specify): _____

F2. Which of the following local broadcast TV stations do you regularly watch? *Check all that apply.*

- □ NBC 4
- FOX 5
- ABC 7
- $\Box \quad CBS 9$
- □ My 20
- TV Station not listed (please specify):
- □ I rarely/never watch local broadcast TV

F3. Which of the following local news outlets and magazines (online or in print) do you regularly read? *Check all that apply.*

- Around Reston
- □ Fairfax County Times
- Next Door
- Reston Connection
- Reston Now
- Reston Patch
- Reston Magazine
- Viva Reston
- □ Washington Post/WP Weekender
- □ Local news outlets/magazines not listed (please specify):
- □ I rarely/never read local news outlets/magazines

F4. When you listen to local radio stations (including via satellite radio), which of the following stations do you typically listen to? *Check all that apply.*

- □ 88.1 (WYPF/WYPR)
- □ 88.5 (WAMU)
- □ 90.9 (WETA)
- □ 94.7 (WIAD)
- □ 95.5 (WPGC)
- □ 98.7 (WMZQ)
- 99.5 (iHeartRadio/WIHT)
- □ 100.3 (WBIG)
- □ 103.5 (WTOP)
- □ 105.9 (WMAL)
- □ 106.7 (WJFK)
- **Radio stations not listed (please specify):**
- □ I rarely/never listen to local radio

F5. How do you find out about RCC programs and activities? Check all that apply.

- □ Local newspapers
- □ Local TV news stations
- Local radio
- Local online news outlets
- **RCC** seasonal program guide
- CenterStage Professional Touring Artist Series mailer
- Program flyers
- **RCC** website
- **RCC** e-Newsletter (*Spotlight, Insights, Play*)
- Social media
- Email
- □ Friends and family
- □ RCC staff and instructors
- □ Other (please specify): _
- □ I'm not very familiar with RCC programs and activities

F6. Outside of RCC programs, how do you find out about leisure-time activity options generally? *Check all that apply.*

- Local newspapers
- □ Local TV news stations
- Local radio
- □ Local online news outlets
- □ Social media
- □ Internet search
- Email
- □ Friends and family
- ListServ or Opt-in electronic boards/groups
- □ Other (please specify): _
- □ I have trouble finding information about leisure-time activity options
- □ I don't seek out leisure-time activities

F7. RCC distributes monthly electronic newsletter updates about programming offered; three are currently distributed: Spotlight (arts programming), Insight (general leisure-time offerings) and PLAY (family/youth programs). Would you like to receive any of these newsletters or general information about RCC?

- -1 Yes
 - 2 No \rightarrow (Go on to Section G)

3 I already receive RCC electronic newsletter(s)/program information \rightarrow (Go on to Section G)

- F7a. (If Yes) Which information would you like to receive? Check all that apply.
 - □ Spotlight (arts programming)
 - □ Insight (general leisure-time offerings)
 - □ PLAY (family/youth programs)
 - General RCC information and updates

F7b. How often would you like to receive RCC program information?

- 1. Weekly
- 2. Monthly
- 3. Quarterly
- 4. Once a year
- 5. Depends (please specify): _____
- 6. Not sure

F7c. What is your preferred email address to receive RCC information? This email will only be used by RCC to share information with you. It will be never be shared outside of RCC or used for alternative purposes than those stated here.

Preferred Email Address (please print legibly): _____

G. Demographics

We have a few final questions about you. As a reminder, all of your responses are completely confidential. This information is collected only for statistical purposes.

G1. In what year were you born? _____

G2. How many children under 18 years of age do you have living at home? ____

G2a. (If there are children under 18 in the home) Please select the current age range(s) for all of your children living at home.

- □ 2 years old and younger
- \Box 3 4 year old
- \Box 5 10 years old
- \Box 11 14 years old
- \Box 15 17 years old

G3. How long have you lived in Reston?

- 1 Less than one year
- 2 1 to less than 5 years
- 3 5 to less than 10 years
- 4 10 years to less than 25 years
- 5 25 years and more

G4. Do you own your home or rent it?

- 1 Own
- 2 Rent
- 3 Other (please specify): _____

G5. What is your marital status?

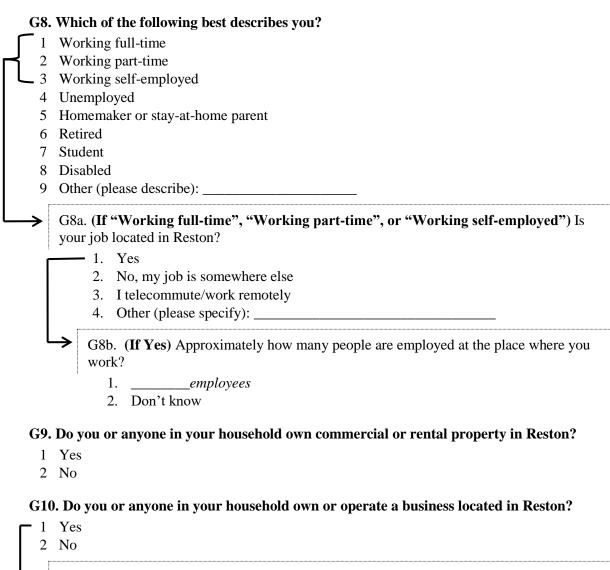
- 1 Married
- 2 Living as married
- 3 Divorced
- 4 Widowed
- 5 Separated
- 6 Single, never been married

G6. How do you describe yourself?

- 1 Male
- 2 Female
- 3 Prefer to provide my own description:
- 4 Prefer not to say

G7. What is the highest level of education you completed?

- 1 Some school, but did not finish high school
- 2 High school graduate or G.E.D.
- 3 Some college, but no degree
- 4 2-year college degree
- 5 4-year college degree
- 6 Some graduate work
- 7 Masters or professional degree
- 8 Advanced graduate work or PhD
- 9 Prefer not to say



► G10a. (If Yes) Are you aware that your employees may use RCC facilities at resident rates even if they are not Reston residents?

- 1. Yes
- 2. No, wasn't aware

G11. Is English the language primarily spoken in your household?

- 1 Yes
- 2 No

G11a. (If No) What language is primarily spoken in your household?

G12. Do you consider yourself to be of Hispanic or Latinx origin?

- 1 Yes
- 2 No
- 3 Don't know
- 4 Prefer not to say

G13. With which of the following racial or ethnic categories do you identify? Check all that apply

- □ White
- Black or African American
- Southeast Asian or Pacific Islander
- South Asian
- Middle Eastern/Arabic
- American Indian or Alaska Native
- Category not listed (please describe):
- Prefer not to say

G14. What is your annual household income? That would be before taxes and other deductions.

- 1 Less than \$15,000
- 2 \$15,000 to \$34,999
- 3 \$35,000 to \$49,999
- 4 \$50,000 to \$74,999
- 5 \$75,000 to \$99,999
- 6 \$100,000 to \$149,999
- 7 \$150,000 and higher
- 8 Don't know
- 9 Prefer not to say

G15. Would you like RCC to email you an electronic copy of the report of findings from this survey?

- 1 Yes (please provide email address): _____
- 2 No

Thank you for your help and taking the time to complete this questionnaire.

No postage is required to mail back this questionnaire. Please use the envelope provided. Lost your envelope? Please return the questionnaire to us at: Center for Survey Research University of Virginia P.O. Box 400767

Charlottesville, VA 22904-4767

Appendix F:

Probability Open-ended Responses

The open-ended responses have had identifying information redacted to protect the privacy of respondents and RCC personnel. Otherwise, responses have been left untouched, with the respondent's original spelling, grammar, capitalization, and spacing retained.

CSR thematically coded the open-ended responses for all questions that contained a text response. When the same open-ended response was reported by multiple respondents to a given question, a new category was created to capture that repeated answer. For questions C1c, E4, E10, F1, F2, F3, F4, and F6, additional categories were added and can be viewed in the frequency tables and cross-tabulations found in Appendices A, B, and C. The results of the thematic coding of questions C3, C4, D2c, E3aHW, and E3aLA are discussed in the narrative report.

C3- From the list of programs in the previous question (C2), and/or specific examples
from Table 1 on the insert, please list the programs you consider the most relevant to
you and your household.

- Community events, i.e. Walker Plant Sale or Program like storytellers

- International Festival

- Concerts at LACC and PTC

(lifelong learning) workshops, swim, concerts, (gym classes,) camps, campfire event, waterbased fitness, trips/tours, land-based fitness/wellness

(no insert provided). We are most interested in the performing arts at CenterStage and the lifelong learning.

1) Drop in swim 2) Learn to swim lessons (were very relevant at one time to us) 3) Anything involving RCP is something we enjoy too 4) youth/teen (camps were great)

1. Aquatics- RA has aquatics too but not in the winter so that is where RCC shines.

2. Never been to CenterStage, but will try to go.

3. Woodshop and Arts when kids were younger

4. Camps that don't overlap/ offer same as Fairfax County and RA

1. Community events; 2. Arts education; 3. Professional touring artist; 4. Rental space

1. Swimming

2. English Class

3. Tout

A place to swim laps.

AARP income tax

Democrat Meetings

Touring Artists

Aarts & crafts, fitness, events - multicultural, etc., woodworking

acquahes (not sure if should be acquatics); fitness

ACRYLIC PAINTING CLASS

Adult and kids swimming lessons

adult learning

All of the arts programs and all of the fitness programs

All the ones selected

Almost all the programs cater to south Reston and many of the subsidized housing members. Nothing convenient to N. Reston and/or people I know here.

Am a retired 86 year old in a wheel chair.

Anything fine art related: Arts Education, maybe Lifelong learning

Aquatics - Open Swim

Aquatics and child programming

Aquatics, Lap swimming

aquatics. I am a Masters Swimmer (train at RCC) and the head coach of [SCHOOL NAME REDACTED] Swim Team (train at RCC).

aquatics; plays; classes Art and fitness related

art class, ceramic pottery, painting (watercolor and acrylic), trips

Art classes, community events

art classes, fitness classes- water/land based

Art classes; fitness classes; Center Stage

Art classes; lifelong learning

art courses, swimming

Art Ed

Fitness/Wellness

Trips/Tours

art ed, community events, rental space

Art Education

Art education

Art education, Community events, lifelong learning, Land-baased fitness/wellness, Trips and tours

Art education, lifelong learning, community events

Art exhibits, indoor swim

art programs, swimming

Art shows, musical events

Art shows; outside workshops hosted at RCC centers

art, entertainment

art, light fitness, swim, center stage, lifelong learning

Art, theatre, swim

Art, Yoga

artist exhibits, swimming instruction, art lessons

Arts

Arts & Youth Programs

Arts and craft classes

Arts and education (lifelong) for adults.

Arts Ed

Lifelong learning

Community events

Arts ED, community events, professional series + lifelong learning.

Arts Education

arts education

arts education Arts Education

Arts education and opportunity to participate in art schools summer events - (illegible) on Thurs (illegible)

Arts education

community events

Fitness/wellness

youth teen-young actors theater

Arts Education

Professional touring artist series

Lifelong learning

arts education, community events

Arts Education, Community Events, Center Stage

Arts education, community events, lifelong learning

Arts education, community events, lifelong learning, centerstage events, trips & tours

arts education, community events, professional touring artist, youth/teen, lifelong learning

Arts education, community events, youth/teen, lifelong learning, land-based fitness/wellness, collaboration and outreach

arts education, community events. collaboration and outreach, lifelong learning, center stage Arts education, fitness offerings (land-based), youth/teen

Arts Education, Land-based Fitness, Trips and Tours

Arts education, lifelong learning

Arts education, lifelong learning, trips and tours

Arts education, lifelong learning, water-based fitness

Arts education, martial arts classes, cultural events, holiday activities

Arts education, professional touring artist, lifelong learning

Arts education, swim, lifelong learning, water fitness, professional touring artists

Arts education, trips and tours

Arts education, trips and tours, lifelong learning

Arts education, youth/teen, lifelong learning, land-based fitness/wellness

arts education, youth/teen, water-based activities

Arts Education. Drop in Swim, community events, land-based fitness/wellness

Arts education; drop-in swim; land based fitness

Arts education; land-based wellness/fitness; community events

Arts education; lifelong learning; land based firness

Arts education; lifelong learning; trips and tours and land-based fitness/wellness.

Arts education; professional touring artist; land based fitness.

arts events and activities

fitness activities

life long learning

Arts programing, events, and classes.

arts, community events, fitness

arts, pottery classes

(no table insert was included in this mailing)

Arts, Swimming, Exercise, Cooking

Attended a Fairfax County Board of Supervisors Democ. candidate forum

ballet

Believe FC Rec Center offers same without extra payment

bicycling trips, trips to sports venues

theater programs (drama comedy)

other trips and tours

Bridge, Mahjong, Touring Artists, Dance

Bus trips, occasional plays, tax help w/AARP, gardening class, chess club

camps as kids get older

swim programs

arts

Camps for kids/ youth-teen

cannot formulate cogent answer at this time

Center Stage

Center Stage - Dance, musicians, authors; Land based fitness - yoga

center stage performances; MLK celebrations; possibly arts education but have not explored these yet; community events

Center Stage performances; Reston Community Players, Lifelong learning

Center Stage productions

Youth/Teen

Center Stage programs

center stage swimming/water fitness land based fitness trips and tours

Center Stage; Arts Education; Water based fitness

Center Stage; community events; trips/tours

Center stage; lifelong learning; trips

Center Stage; Reston Museum events at RCC Lake Anne

Center Stage; teen

Center Stage; Teen Events/Learning for family; Members (who do not live in Reston)

CenterStage Musical Performances

C3- From the list of programs in the previous question (C2), and/or specific examples
from Table 1 on the insert, please list the programs you consider the most relevant to
you and your household.
CenterStage concerts and plays; summer concerts; community events
Centerstage performances
Centerstage Performances; trips & tours
Centerstage theater, camps; rental space; classes
CenterStage
Exercise Classes
Center-stage, multicultural festival
Centerstage; Reston Chorale; Candidated Forum
Centre Stage
child swim classes
children camps
Children's activities
Classes (French); Performances - RCO - and in theater; exhibits
classes, performances
Classical music
club meets, senior fitness, trips
Cluster homeowner association meetings; voting
Collaboration and outreach
Collaboration and outreach; community events; family activities; camps
community eents; CenterStage
Community event Art Show @ R.T.C.
Community events

C3- From the list of programs in the previous question (C2), and/or specific exa	-
from Table 1 on the insert, please list the programs you consider the most releve you and your household.	vant to
Community events	
Community events - be it sponsered by RCC or my HOA holding an event at RCC	
Community Events - Concerts and Festivals, Land-Based Fitness/Wellness	
Community events Summer concerts, multicultural festival	
Community events	
Center Stage	
Lifelong learning	
Land-based fitness	
Community events	
Professional touring artist series at the Center Stage	
community events	
swim (winter)	
Community events	
Youth learn to swim and drop in swim	
Professional touring artist series	
Community events (i.e. Girl Scouts)	
Community events especialy YAT	
Community events such as concerts, professional touring artist series, lifelong learning	ng
Community Events, Arts Education	
Community events, arts education	
Community events, Arts Education, Collaboration and outreach + learn-to-swim	
Community events, arts education, trips and tours	
Community events, Bridge!, professional touring artist, lifelong learning, water fitnes	S
Community events, CenterStage	
Community events, CenterStage performances, youth/teen events (summer camp - `	(IAT)

Community events, Drop in swim, Rental space for Reston individuals/organizations

Community events, fitness offerings

community events, fitness/wellness

community events, land-based fitness/wellness

community events, learn-to-swim lessons, land-based fitness

Community events, lifelong learning, collab./outreach

community events, lifelong learning, collaboration and outreach

community events, lifelong learning, land-based fitness, trips and tours

Community events, lifelong learning, land-based fitness/wellness, collaboration and outreach Arts education

Community events, play groups, activities, and classes for elementary aged kids, and collaboration and out reach.

Community events, plays

Community events, Professional touring artist series, Arts education

Community Events, professional touring artist, lifelong learning

community events, professional touring artist, lifelong learning, land-based fitness,

collaboration and outreach, trips and tours

Community events, professional touring artist, swim

Community events, Professional touring artists series at the CenterStage, trips and tours

community events, swimimng

Community events, touring artist series, lifelong learning, land-based fitness, arts education

Community events, touring artists, art education

community events, touring artists, lifelong learning

Community events, trips & tours

Community events, trips and tours

community events, trips and tours, lifelong learning

Community events, trips and tours, rental space

Community events, water-based fitness offerings, lifelong learning

community events, Youth/teen

Community events, youth/teen

Community events, youth/teen, professional touring artist series, rentals of space, land based fitness/wellness

Community Events/Concerts

community events/Prof Touring Artist Series/Lifelong Learning/Land-Based Fitness/Wellness

Community events: multicultural, pet fiesta, Taste of Reston

Touring artists

Community events; art education

community events; artist series, lifelong learning

Community events; artists series; trips and tours

community events; arts education; youth/teen

Community events; arts; fitness

Community events; collaboration and outreach; professional artists at Center Stage; trips and tours; lifelong learning

community events; fitness; art programs/classes

community events; Lifelong learning

Community events; lifelong learning; fitness/wellness; trips/tours

Community events; Professional Touring Artists

Community events; rental of space; lifelong learning

Community Events; Reston historic trust events (collaboration), land -based fitness; arts education

community events; space rental; youth/teen

community events; youth/teen

Community group concerts; indoor pool; arts education

Community Space Rental, Center stage

community theater; OLLI classes- i.e. lifelong learning; water based fitnessi

Concerts

concerts at Reston Pavilion; Youth/teen classes

concerts by musical groups; drop-in swim

Concerts, education, trips/tours

Concerts, exercise

concerts/festivals; community events

continuing education programs about using computers, financial planning, cable utilities

Crafts - offered in evening so working people can attend; Boot camp

Current Events and OLLI, Discussion

Current events discussion, Education classes

Currently signed up for French I; beginning German; painting classes

dance performances-Center Stage

dance. Will sign-up for fall class.

Deep Water Swim

Didn't see any insert included

Don't know

Drop in boot camp, walking group, CenterStage

Drop in bridge; touring artists

Drop in swim

Drop in Swim Drop in swim

Lifelong learning

Community events

Drop in swim and land-based fitness/wellness; lifelong learning; CenterStage

Drop in swim, community events

Drop in swim, community events

Drop in swim, Rental of Space for Reston Individuals

Drop in swim, Reston players Productions

Drop in swim, water based fitness offerings

Drop in swim, water based fitness, community events, professional touring artist,

lifelonglearning, collaboration + outreach, trips + tours

Drop in swim, water-based fitness classes, community events, land-based fitness/wellness

Drop in swim, Youth/Teen, Land based fitness, arts ed, lifelong learning, water-based fitness, community events

Drop-in adult swim; (adult) gardening classes; yoga; tapestry art classes; Reston Community Orchestra; touring artist series (authors, musicians)

Drop-in Swim

Drop-in swim

Drop-in swim

Arts shows, performance, local artist displays youth/teen

Drop-in swim (outside of summer months); water-based fitness; community events (only summer concert series); flea markets; adult/senior trips/tours

Drop-in swim / Professional Touring Artist / Lifelong learning

Drop-in swim, arts education, community events

Drop-in swim, arts education, community events, lifelong learning, trips and tours

drop-in swim, arts education, land-based fitness, lifelong learning

drop-in swim, center stage

Drop-in swim, community events, professional touring artist, Trips and tours

Drop-in Swim, Community events, professional touring artists

drop-in swim, fitness classes

Drop-in swim, learn to swim, arts education

drop-in swim, learn-to-swim classes, water based fitness, community events, professional touring artist, youth/teen, lifelong learning, land-based fitness

Drop-in swim, learn-to-swim lessons

Drop-in swim, learn-to-swim lessons, Water based fitness, Arts education, community events, profesisonal touring artist, youth/teen, lifelong learning, land-based fitness, collaboration and outreach, trips and tours

Drop-in swim, learn-to-swim, life long learning

Drop-in swim, Lifelong Learning, community

Drop-in Swim, Professional Touring artist, Lifelong Learning, Land-based fitness, collaboration and outreach, trips and tours

Drop-in swim, theater and performing arts

Drop-In Swim, water based fitness, Community Events, Professional touring, Land-based fitness/wellness

Drop-in swim, water based fitness, life long learning

Drop-in swim, water-based fitness, and lifelong learning

Drop-in swim, water-based fitness, lifelong learning, arts education, trips

Drop-in swim. Community events.

Drop-in swim; art education; lifelong learning

Drop-in swim; community events; Land based fitness/wellness

Drop-in swim; fitness/wellness

Drop-in swim; land-based fitness/wellness; community events

Drop-in swim; Learning programs

drop-in swim; lifelong learning; land-based fitness; trips & tours

Drop-in swim; water based fitness offerings; lifelong learning; land based fitness/wellness

Drop-in swim--if pool renovation results in having lap lanes available in a.m.

Professional touring artist series

drop-in swimming

drop-in swimming & swim lessons; lifelong learning; land-based fitness/wellness

drop-in swimming; arts education; lifelong learning

drop-in swimming; community events; professional touring

drop-in swimming; land based fitness

drop-in swimming; lap swimming

Drop-in water aerobics; Reston Chorale meetings/rehearsals/concerts

Drop-in-swim, community events

Lifelong learning

Due to health issues, we do not participate

educational at a higher level

Elder low-impact exercise; touring artists; trips and tours

enrichment programs, especially for teens

C3- From the list of programs in the previous question (C2), and/or specific examples
from Table 1 on the insert, please list the programs you consider the most relevant to
you and your household.

Events

events for young children

Events; professional touring cast

every day walking

Exeercise

exercise

Exercise

exercise classes, art classes, art events, multi-cultural festival, fine arts festival, art installations

Exercise classes; trips; concerts

Exercise programs, Art/Craft classes, Traveling Arts groups

Exercise- related activities for adults; potentially children's activities if I can take my grand kids who do not reside in Reston.

Exercise/fitness programs

Exercise/Health; Arts; Center Stage

Exercise; yoga

Family Fun Entertainment definitely the most relevant; CenterStage artists are also appreciated.

Filled out above

Fitness

Fitness

Fitness

Fitness

Fitness

Fitness

Community events

Fitness

Trips/tours

Fitness & Community Events

fitness & wellness

Fitness & Wellness

Fitness and Art

fitness and art options, community events

Fitness and trips and tours

fitness arts, Dance

Fitness classes, including aquatics for seniors; concerts; trips

fitness classes, lifelong learning, Arts and performances

fitness classes; zumba, summer concerts

Fitness offerings, trips & tours, arts education & touring artist series

Fitness Programs, Pool, Art

Fitness

Culture fitness(including swimming); community events; lifelong learning

Fitness, Art Ed

Fitness, community events

Fitness, shows, swim

fitness, swimming (indoors)

Fitness, Swimming, Life-long learning

fitness, travel

fitness, youth

fitness/wellness

fitness/wellness

Fitness/Wellness classes, Lifelong Learning, Trips and Tours, Community events, Drop-in swim

Fitness/Wellness

Lifelong learning

Arts Education

Fitness/wellness, including drop-in swim; life-long learning; trips and tours

fitness/wellness, lifelong learning, trips and tours

Fitness; community events

fitness; community events; outreach programs/events; CenterStage Learning Act

Fitness; lifelong learning; trips 7 tours

Fitness; MLK concert; key note speaker; nutcracker performance; piano recital; art expos; parties hosted by friends; rental space; tot time

Gallery exhibits, Outdoor summer concert series One-time performances by ?, dance, author, craft classes, trips and tours adults only

Gentle yoga and other yoga

H20 based fitness, life long learning

Health and fitness.

HiLo exercise, tai chi, OLLI classes Gallery exercises, professional touring artist series

I don't see a Table 1 & the list above is too general to really answer

I like musical performances but most offered don't really appeal to me.

I participated in the yard sale a few times.

I would enjoy an art class (painting or pottery)

If they cost less, we'd love to go to Center Stage more often. (There doesn't appear to be a table in this packet.)

I'm mostly doing pottery and take part in exhibiting them

Interesting trips to interesting places

kid focused activities; adult art & gardening classes

Kid-oriented activities

Kids activities

Kids young swim lessons

Lark art camp for years (?)

Krav Maga; sewing; pottery wheel; woodworking

land and water based fitness, community events

Land based fitness

Center Stage/Artist series

Life Long Learning

Trips/Tours

Land based fitness, Arts education

Land based fitness, arts education, community events

land based fitness. trips and tours, water based fitness

Land based fitness/wellness

Land based fitness/wellness

land based fitness/wellness

prof touring artist series

trips and tours

Land based fitness; professional touring artists; lifelong learning

Land-based fitness

land-based fitness/wellness

land-based fitness/wellness and arts education

LAND-BASED FITNESS/WELLNESS, ARTS EDUCATION, WATER-BASED FITNESS OFFERINGS

Land-based fitness/wellness, community events

land-based fitness/wellness, lifelong learning, professional touring artist series at CenterStage

land-based fitness/wellness; professional touring artist series

land-based fitness/wellness; trips & tours

Land-based fitness; Community events; Lifelong learning

Land-based fitness; drop-in swim; community events

Land-based fitness; trips & tours; lifelong learning

Land-based fitness; trips and tours; Center Stage artist series; lifelong learning

land-based fitness; We love the Boot Camp-Drop In

Lap swim, but pool is always too crowded, too busy

Lap swimming - adult only

Art Classes

Lap Swimming, Theatre Performances

Learn to swim

Learn to swim lessons

Learn to swim lessons, community events and land-based fitness/wellness

learn to swim lessons, community events, lifelong learning

Learn to swim lessons; Community events; arts education

learn to swim lessons; water-based fitness; community events

learn to swim programs (in the past)

Learn to swim

Community events

Learn to swim, community events

learn to swim, community events, rental of space

Learn to swim, music class, drop in kids activities, seasonal kids events

Learn to swim, tours, lifelong learning

Learn to swim; community events

Learn to swim; water-based fitness; lifelong learning

learning and fitness

Learning basic computer repairs. Classes before evening.

Learning to draw with pencil

Lecture series olli (illegible)

Learn-to- swim lessons

learn-to-swim lessons

learn-to-swim lessons

Learn-to-swim lessons

Learn-to-swim lessons, water-based fitness, arts education, professional touring artist, lifelong learning, land-based fitness, trips and tours

Life long learning - Trips and tours - Professional touring artist series and Arts education

life long learning community events

Life long Learning

Artist series

Art education

life long learning, learn to swim lessons

Life long learning. Community events - briefings, lectures, receptions, classes

C3- From the list of programs in the previous question (C2), and/or specific examples from Table 1 on the insert, please list the programs you consider the most relevant to you and your household.
Lifelong learning
Lifelong learning - land-based fitness - wellness
Lifelong learning
Trips and tours
Lifelong learning
Trips and tours
Community events
Lifelong learning (and Olli); art classes; fitness class; computer based classes' Center Stage;
pool laps and fitness; trips/tours
lifelong learning and arts education
Lifelong learning and arts education
lifelong learning and land-based fitness/wellness
life-long learning and touring artist
Lifelong learning
Trips and tours
Community events
Lifelong learning, arts education and community events
lifelong learning, arts education, community events, collaboration and outreach, fitness
lifelong learning, arts education, drop-in swim
Lifelong learning, CenterStage activities, pool, trips
Lifelong learning, collaboration, community events, Professional touring
Lifelong Learning, Community Events
lifelong learning, land-based fitness
Lifelong learning, land-based fitness, trips and tours
Lifelong learning, land-based fitness/wellness
Lifelong learning, Land-based fitness/wellness
Lifelong learning, land-based fitness/wellness, arts education, and professional touring artist
series at the Center Stage.

Lifelong learning, trip and tours, fitness/wellness (both land-based & water-based), community events and collaboration and outreach.

Lifelong learning, trips and tours

lifelong learning, trips and tours

Lifelong learning, trips and tours, community events

Lifelong Learning, Trips, Art Education

Lifelong learning. water based fitness land based

Lifelong learning/financial planning.

Lifelong learning; art education; land-based fitness/wellness

lifelong learning; arts education

lifelong learning; community events

lifelong learning; fitness classes

lifelong learning; fitness/wellness

lifelong learning; land-based fitness/wellness

lifelong learning; professional artist series; community events

Lifelong learning; professional touring artists

Lifelong learning; professional touring artists; space rental

Lifelong learning; trips and tours

Lifelong learning; trips and tours; professional touring artist series

lifelong learning; trips; fitness

Lifelong learning; water-based fitness

Live performance, art classes, sports classes

Mind & Body Discussion Group

missing insert

MLK lecture & lunch; some touring artist

Monday AM bridge

Morning coffee is good

morning lap swimming, CenterStage, professional speaker series

Multi-cultural programs

music

Arts education

musical presentations

N/A

11,77		
N/A		
N/A		
n/a		

C3- From the list of programs in the previous question (C2), and/or specific examples from Table 1 on the insert, please list the programs you consider the most relevant you and your household.	-
Nature-related classes and programs; art classes for kids	
no insert	
No insert	
NO INSERT ENCLOSED	
No insert included.	
no insert recieved	
No Table 1 insert!	
none	
none most activities through other affiliations	
none at this time	
None have much relevance	
none of them	
none, kids are grown	
none. RCC could be (illegible) tomorrow and that act would not affect my life at all.	
None. Rental room for kid's parties when young and also they took baby introduction	to
water classes.	
None. We (the condo) actually would prefer a grocery store or other use of the space	that
would attract more customers to the privately-owned plaza.	
Not any of them	
Not sure	
nothing much at the present time. However, I plan to retire in 2 years and may partici	pate in
some activities.	
Now my children are teenagers we use RCC very little. We did use Life Guard course u	ntil not
offered this year.	
Occasional special events are of interest to us now, like the seasonal festivals and con-	certs,
but we are interested in exploring center stage shows. When we do have kids I think v	ve will

use many more of the programs. My mother likes to do the trips offered by RCC when she visits and stays with us.

OLLI classes

Olli, prof. touring artists, trips, tours, room rental

on-stage performances

Open wood shop (drop-in) at RCC

- Class for seniors where we got Metro cards and then took a free ride, very useful.

Orchestra and choral events; theatre productions; trips and tours variety; "Take A Break"

concert series at Lake Anna (Thursdays) and Reston Station (Fridays).

Orchestra

- Bridge

Outdoor concerts/events at Lake Anne/RTC

Outdoor fitness, potentially swim lessons for children

Outdoor summer concerts, gallery exhibits

Outer Stage

Community Events

Parenting courses; essentrics

Participated in a fitness class with my wife

Participation in Pottery classes

Attendance at local Theatre

performances

Performances at CenterStage; organization meetings

performances, use of rooms, lifelong learning

Performances; musicians; social venue space

Performing Arts (participant, observer) arts education, land based fitness, trip/tours

Performing arts (Young Actors Theater), Summer camps (Minecraft, LARK), Aquatics - drop in swim and lessons

performing arts classes, Reston Multicultural Festival

Performing arts, but only some (lanasa, Red Holly, etc) most of RCC's performances look pretty tedious

Perhaps Drop In Swimming, Perhaps community events

-Plays and music programs

-Holiday parties

-Social hour

-lce cream

Pod; Professional touring artist series; art exhibits

Pool- drop in, summer camps, artist series, trips and tours, youth and teen, arts education, community events

Pool facility, community events, youth programs, festivals

pool lap swimming; center stage

Pool recreation/sports

Pool use; Prof. touring artists

Pool, water exercise, art classes

Pool/Swimming

Porf. touring artist series, comm. events, rental space

Professional touring artist

professional touring artist series at centerstage; lifelong learning; land based fitness/wellness; trips and tours

Professional Touring artist series at The Center Stage

Professional touring artist series at the Center-Stage

Professional touring artist series at the CenterStage.

-Professional touring artist series- CenterStage

-drop in swim

-community events- arts

Professional touring artist series

Lifelong learning

Hand-based fitness

professional touring artist series, drop in swim, lifelong learning

Professional touring artist series, lifelong learning, land-based fitness/wellness

professional touring artist series, OLLI

Professional Touring Artist Series; Land-based fitness/wellness (yoga); Water-based fitness

Professional touring artist series; multicultural festival; space rental

professional touring artist, arts education, community events, land-based fitness

Professional touring artist; lifelong learning

Professional touring artists - Center Stage

Professional touring artists easier at the Center Stage

professional touring artists series; Take-a-Break concerts ; room rentals

Professional touring artists; drop[-in swim

Professional Touring Artists; Land-based fitness (Tai Chi); While I have not rented space and

do not intend to, I like that the Reston Community Players use the space; drop in swim

professional touring lifelong learning Fitness(land Based)

Professional touring series, Reston Community Players, trips and tours

Programs for families with kids under 5

Programs/events for my children

R wrote in A., J. representing rental space and land based fitness

RA offers plenty of programs

RCC presents interesting and affordable entertainment and activities for a diversity of the community. Proud of the entertainment RCC brings to the community and affordable.

Rental for space

Rental of space

Rental of space

Community events

Lifelong learning

Rental of space Arts Educations Community events

rental of space at nature center. arts education summer camp

Rental of space by our church. Community event: concerts, festivals. Center stage

performances; OLLI; yoga; historical tours; senior events.

Rental of space for orchestra performance; Community events

Rental of space for Reston individual, organizations.

Learn to swim lesson

Art education

Community events

Rental of space for Reston individuals

Rental of space for Reston organization; touring artist; performances by local music & theatre groups; art gallery

Rental of Space, Community Events, Lifelong Learning

Rental of Space, Community Events, Lifelong Learning

Rental of Space, Community Events, Lifelong Learning, Land-based fitness, Trips and Tours

Rental of Space, Community Events, Professional Touring artist, Lifelong Learning, Land-based fitness, Collaboration and outreach, Trips and Tours

Rental of space, drop in swim, arts education, center stage.

Rental of Space, Drop-in Swim, Community Events, Water-based fitness offerings, Arts

education, Professional Touring Artist

Rental of space; community events; art classes

Rental of space; community events; lifelong learning

Rental of space; drop-in swim; community events

-Rental Space for organizations

-Ceramical gallery + art display

-Olli classes

Rental space for Reston individuals organization

Rental space, community events

Rental space, community events, land-based fitness

rental space, community events, touring artist series

Rental space, Drop-in Swim, Water-based fitness, Arts, Community events, Touring artists, Tours

Rental space; Center Stage

Rental space; community events

Rental space; community events; lifelong learning; possibly land-based fitness/wellness.

Rental space; swim; community events

rental spaces

rental, drop-in swim, land-based fitness/wellness

rentals, community events, center stage, learning

Renting space, community events, lifelong learning

Reston Chorale; center stage, lifelong learning

Reston Chorale; CenterStage; Arts ED; Wood shop

Reston players, education programs

Reston Players; Reston Touring Artists Series; Lake Anne-centered events (ex. - Take-a-Break

Summer Concert Series)

Reston Theatre, professional touring artist series

Reston Town Center Events, Taste of Reston

Retirement classes; gaga classes

Room rentals, community events, professional touring artists

see answers to C2

self defense, woodshop, space rental

Senior citizen programs and trips; olli-related courses; plays/concerts

Senior ride program. I am a volunteer driver for this great program. Otherwise, community events and lifelong learning.

Senior socials; senior trips

Shorter, less expensive day trips.

shows at Centerstage and fitness classes

Shows by the RCP, computer classes

space rental

Space rental; community events; CenterStage

Spring/Fall OLLI Concert Series, AARP Safe Driving

Sr. programs. social, health awareness etc. connected to sr. living

STEM for kids, esp. under age 5

Adult evening & weekend classes for working adults

Summer camp, facility rentals for use by local organizations' events/meetins

summer camps and events at Lake Anne

Summer camps for kids

Summer camps for pre-teens. Classes to help care for elder parents. Rental space (use RCC for birthday parties).

Swim

Swim

Community events

Center stage

Swim

OLLI

Swim & arts

Swim and Center Stage

swim classes for kids

swim classes, fitness classes

Swim fitness, land fitness/wellness, trips/tours, touring artist

Swim instruction, wood shop, artistic events, and cooking classes

swim lessons & drop in; arts education

Swim lessons (when kids were little)

Swim lessons for children; lectures; children's camps; trips/tours

Swim lessons for older adults, community events, lifelong learning, trips and tours

Swim lessons for our newborn son

Swim Lessons, Arts education, Lifelong learning, Drop in swim, Trips and Tours

Swim lessons, arts, fitness/wellness, lifelong learning

Swim lessons, community events, CenterStage, fitness classes

Swim lessons, community events, lifelong learning, youth/teen, trips and tours

Swim lessons, drop-in swim, water-based fitness

swim lessons, fitness, social gathering

swim lessons, summer camp offerings

Swim lessons. drop in swim, community events

Swim pool

Swim programs

swim programs, dance programs, arts programs

Swim sessions, cultural/artistic trips and shows

C3- From the list of programs in the previous question (C2), and/or specific examples from Table 1 on the insert, please list the programs you consider the most relevant to you and your household. swim with tots swim, art, center stage Swim, artists swim, arts, space Swim, summer camp swim, tours, outreach swim, water fitness, lifelong learning swim/exercise, community events, trips/tours Swim; art education; professional touring artists Swim; water exercise; Center Stage and other performances; trips and tours Swim; water-based fitness; trips and tours Swimming Swimming swimming Swimming swimming Swimming - drop in and water based fitness yoga flea markets art class Swimming & plays/musicals Swimming + youth-based programs swimming and fitness Swimming and fitness and lifelong learning and artist series (Center Stage) swimming and shops Swimming aquatics swimming classes, fitness classes (yoga/pilates) children's programming swimming lessons Swimming Lessons Swimming lessons and camps for when I have kids Swimming lessons at the aquatics center; swimming in the winter swimming lessons for young children; library/educational prgrams for young children Swimming lessons, aerobics swiming, centerstage performances Swimming lessons, Summer camps – YAT, Pawtopia, Computer (Cannot locate Table 1) Swimming lessons; music class; children's fitness class Swimming pool

swimming pool for laps; fitness classes; Centerstage productions; traveling (local); lecturer with OLLI

Swimming pool, Meeting rooms

Swimming when the kids were younger, music events going forward

swimming, wellness

swimming, art programs, CPR, First Aide, Babysitting

Swimming, camp, workshops, dance, classes for youth, sport activities

Swimming, camps, arts ed, yoga

swimming, classes

Swimming, community hours for teenagers

swimming, dancing, summer teen events

Swimming, farmers market, plays/theatre.

swimming, pool time

Swimming, rental space, Center Stage

Swimming, toddler classes, land-based fitness/wellness exercise.

swimming/pool, and classes for kids

swimming; concerts; art studios

Swimming; theater

Swimming; theater

Table 1 on insert not received

Tae Kwon Do Saturday classes, MLK events, the RCC Orchestra, Yoga, Swim team lessons, youth Chess, Arts performances

Take a break concerts, visual art classes, OLLI classes, touring artists series, multicultural festival, cardboard boat race

take a break series; multi-cultural festival

Take a break, multicultural festival, center stage performances, Lake Anne Art (LARK)

Teen programs; art programs; plays

Teen, swim, going to college planning

The "Take a break" concert series at Lake Anne, summerbration @reston station, SUnday art in the park, Reston Town Center concerts and festivals (Free saturday night concerts!)

The ones circled above

The performing arts series + the REston Comm. Players

fitness + arts classes

The pool! Plus the theater offerings (we love Reston Players)

the swim programs as well as the arts education and lifelong learning.

Theater - dance and music; Arts ed - painting, drawing, other media; trips

C3- From the list of programs in the previous question (C2), and/or specific examples
from Table 1 on the insert, please list the programs you consider the most relevant to
you and your household.
Theater offerings
community events in the great room
the pool when the kids were younger
There is no insert that I could find. N/A
Throw pots at Lake Anne
Tot time; big fun for little ones - youth activities
Touring artist series
Touring artist series
Touring artist series
touring artist series and community events
Touring artist series.
touring Artist
Arts Education
Touring Artist
Partnerships with Osher Lifelong Learning (OLLI) (Classes at Lake Anne Center)
Touring Artist, Reston Community Theater
touring artists
Touring artists
touring artists and events
Touring artists, Lifelong learning - have taken both a cooling and a meditation class.
touring artists; water fitness
Touring, artist series, fitness
Travel to PA to see the flowers in the spring. (illegible) in Tai Chi class.
Trips & tours
Trips & Tours
Trips & Tours
Trips & tours for seniors
Trips & tours; lifelong learning programs
Trips and tours

trips and tours Trips and tours Land-based fitness Touring artists Trips and tours for elderly/disabled and cannot go out except for a bus or group tours to make an arrangement who are interested and have no transportation Trips and Tours Community events Trips and tours continuing education, e.g. computer, finance used the pool several times a week trips and tours, arts education, and professional touring artist series at the CenterStage Trips and tours, CenterStage offerings Trips and tours, community events, professional touring artist series trips and tours, community events, professional touring artist, arts education, lifelong learning Trips and tours, learning English Trips and tours, Lifelong learning Trips and tours, professional touring artists trips and tours; community events; artists series trips and tours; land-based fitness/wellness; community events trips and tours; lifelong learning trips and tours; lifelong learning; g. professional touring artists, etc. trips and tours; water aerobics Trips lifelong learning Trips/Tours, Community events, youth/teen programs, fitness/wellness, Swimming trips/tours, rental, tourig artists Trips; lifelong learning; community events Viniyoga II Professional touring artist series Other over 55 exercise programs Water Aerobics Swim Lessons

Water aerobics, artist series at CenterStage, arts education

water and land based fitness (e.g. yoga, tai chi, etc.)

water based activities, trips and tours

water based fitness

water based fitness and Ind based fitness arts education lifelong learning

C3- From the list of programs in the previous question (C2), and/or specific examp	
from Table 1 on the insert, please list the programs you consider the most relevant	to
you and your household.	
Water based fitness offerings, land based fitness/wellness	
water based fitness offerings; land-based fitness/wellness; lifelong learning	
water based fitness	
art education	
fitness-wellness	
CenterStage	
Outreach	
water based fitness, trips & tours; art education	
Water based fitness. arts education, community events, professional touring artist series	at
center stage	
Water based fitness; land based fitness; trips and tours	
water based fitness; professional touring artists; lifelong learning; land-based fitness and	
wellness	
water based, touring artists, life long learning	
water events; lifelong learning; trips & tours	
water exercise classes	
water fitness, trips, learning	
Water fitness; community festivals; plays and concerts; lectures	
Water/land based fitness; arts education; lifelong learning	
Water-based and land-based fitness; arts/crafts, glass lab, CenterStage.	
Water-based fitness	
Water-based fitness offerings	
Water-based fitness offerings for the disabled	
water-based fitness offerings, community events, lifelong learning, land-based fitness-	
wellness, trips and tours	
water-based fitness offerings, land-based fitness, community events	
water-based fitness, art education	
water-based fitness, community events, trips and tours	
Water-based fitness, land-based fitness, professional touring artist	
Water-based fitness, professional touring artist, Trips and tours	
water-based fitness, theater, lifelong learning, Reston Community Chorus	
Water-based fitness; arts education; lifelong learning; touring artists	
Water-based fitness; community events; professional touring artists; lifelong learning; lar	ıd-
based fitness; trips and tours	
water-based/land based fitness; arts education; artists touring; community events; lifelor	g
learning	5

Watercolor lessons; computer lessons; Reston Players (we are annual subscribers); lifelong learning classes

We do not consider any of those programs most relevant. In fact, we do not consider anything at the RCC relevant and suggest it cease to exist.

We have a one-year-old, so mostly age appropriate activities and programs.

We have most enjoyed the swimming programs (currently waiting for pool renovation) but other programs are important as well.

We like the events, Center Stage, and little kid activities, curently. When the acquatics reopens, we will probably participate.

We like to swim and we love the outdoor concerts

We love the pool and would love a fitness center. We also love plays/dance.

We love the summer entertainment series.

We really don't go to the Reston Community Center. I did attend an art exhibit at RCC several years ago as a friend had a piece of art there.

WE USED THE POOLS WHEN THE KIDS WERE WITH US -- THAT WAS 15 - 20 YEARS AGO.

Wellness and fitness learning -> But I have a JOB

wellness, exercise, learning, art

We're young adults and most of the programs benefit children.

What table1? There wa no insert. Interested in history upcoming election issues, trips, tours, distant learning events (e.g. online topics & things I mention above)

When family was younger! Community events, youth/teen?

Woodshop

woodshop, glass studio

Woodworking (Good Neighbors Group), RCC luncheons/celebrations, SS & movies once a month; financial & tech programs/workshops, AARP Safe Driving & tax aide, center stage productions

Wood-working class potentially.

woodworking classes, cooking classes

Yoga

Yoga class, ceramic class

Yoga, art classes - community events

Yoga, Community Events - Trips & Tours

Yoga, dog training, open markets with local vendors, local live music at Hunter Woods

outside, better arts offerings

Young actors theater

Adaptive swim lessons

Misc. art classes

C3- From the list of programs in the previous question (C2), and/or specific examples from Table 1 on the insert, please list the programs you consider the most relevant to you and your household.

young actors theater professional touring artist series

Youth - visiting grandchildren I am responsible for included as resident.

Youth and teen programs, adult education classes

Youth camps, performances

Youth classes and camps; arts; fitness; day trips; multicultural festival and other community events

youth, community events, land-based fitness

youth/swim/arts/community

youth/teen

Youth/teen activities; learn-to-swim lessons

Youth/teen offerings for our pre-teen; arts/culture for us; fitness of any kind

Youth/teen

learn to swim lessons

youth/teen

lifelong learning

collaboration/outreach

Youth/Teen

Professional Lounge/Artists

Arts Education

youth/teen, lifelong learning, drop-in swim

youth/teen; land-based fitness/wellness

Youth; learn to swim lessons

Zunba; trips to Luray and NYC

1 adults (21+) only pool

1) Help and assistance in a voters registration

2) Program for the elderly

3) Emigration assistance to become residents

A better farmers market at Reston Town Center during the week, If possible.

a classic movie program with commentators

a competition swimming pool

A few more classes on how to use smart phones; more classical and jazz music programs; lecturer (perhaps under OLLI);

A few more films in the evenings, please. So many great talks and films are shown only during the working day.

A fitness center where youth can get instruction/workout after school and during spare time.

A fitness center!

A fitness place that most community centers offer!

A fully equipped home radio station (illegible)

a general fitness center w/elliptical

A gym- to go along with the pool

A gym.

A gym; group fitness; youth swim lessons

A place for the elderly (e.g. one of my parents) to socialize with others of their age & physical restrictions

A program where resident experts (on any topic/field) could teach short mini-classes or seminars in their field to whoever is interested.

adult day-care for elderly and memory impaired

Adult fencing; more language immersion groups in the evening; evening classes

Adult fitness classes on weekends

Adult paint nights; adult theme events/activities

Adult recreation sports leagues (e.g. soccer); adult non-partnered dance classes (jazz, ballet, modern)

adult relationship skills; parenting classes

Adult sewing class

American Sign Language course

Are there any dance or creative movement classes for kids? (Our son is one)

Art and craft show

Art classes for teens

Art classes; music classes for toddlers

Art education during day (see also p.6 & 2) & can't stay awake for 7 & 8 pm classes :-)

Art education program for teen;' more programs for teen

Arts (specifically, acrylic pours)

At Lake Anne Center: chairs and tables like the chairs and tables t Hunters' Woods RCC near the Fire Place. Lake Anne Center is not designed for casual gathering(s) that are small and unscheduled.

authors presentations; poetry readings literature classes, local book festival drop-in computer assistance - previously offered by boyscouts or high school students. senoir living focussed classes balance class volunteer reading with children.

Ballroom dance lessons & weekly socials. You have the perfect space at the Hunters Woods community center.

Ballroom Dancing

Barre Classes

basic sewing

Batik class, additional drop-in exercise classes

Beer festival

Beginner Watercolor

Better advertisement of artist; more cooking

Better quality trips & tours for Seniors. (examples: Trips to DC Art museums, Falling Water, etc.)

Free movies outside Reston Town Center (parking issue)

Bicycle Club

boat rental, nature classes (bird watching, landscape design, native plants)

Book Club

book club; guest lectures; senior golf outing; group walking

Book clubs, volunteer match w/Reston non-TT-or political orgs

Boot camp in evening; Mosaic class in evening; International cooking class in evening

broader selection of music performances

Broadway tour concerts at the Town Center

cannot formulate appropriate response at this time

Can't think of any

Can't think of any

Can't think of any

Carnivals, Wine/Beer Tastings, Pet Adoption Festivals, Summer Movie Evenings

Chair caning, antique related classes.

Chess Course- not just "Drop-In"

child care

children programs- need more

Class taught by lawyer who would help us write living wills and related documents

Classes to help seniors with daily living and decision making.

Community events featuring up and coming authors and artists.

Community Garden Plots

community music ensemble opportunities

Community outreach for homeless/at risk (besides Thanksgiving)

Community Services, volunteer opportunities/events for youths, clean-up for Reston

Competitive adult swim, competitive gym/fitness classes, language classes

Computer education, Budget management, De-cluttering and Downsizing, Social Security and Medicaid decision factors, Wine Tasting tips, Vegetarian cooking.

Continuing education-tech

Cooking classes

cooking for kids

cooking; more "famiy" - parent/child classes

CPR - but the basic life support version not just regular CPR

craft shows, holiday craft/artist shows

dance classes for older kids — my daughter aged out after preschool and we drove to

Herndon Community Center then

Dance lessons for young + old, social events - dinners, more musical events

Dancing

day time cultural events, such as live theater matinees

DC museums; Trips: casino, sporting events, Annapolis MD. beach, St. Michael's, etc.

diverse cultural programs, music, dance

DNK

Do not know since I'm not familiar with every types offered or the cost.

Do not know, as we just moved to Reston and have no participated in any RCC offerings

Does not matter. Will not go. Area is not safe.

dog activities for dog owners

Dog training/obedience

- Don't kno
- dont know
- don't know
- Don't know
- don't know
- don't know

don't know - we use RCC a lot when our daughters was small (swimming classes, summer camps (excellent), etc)

Don't know but the catalogue you mail out is very complicated, hard to derive needs index so one can understand big picture

Don't know now

Don't know what is offered but trips to D.C. highlights during off season would be nice

Don't understand why ALL land-based physical exercise programs, especially for older adults, are held exclusively at RCC - Lake Ann and not at HW

dress rehearsals at Kennedy Center & other theaters (at low cost)- RA or RCC used to offer these.

Drop-in crafting (card making, fiber arts, whatever people are making)

Drop-in swim - better times

DSLR photography classes; science education opportunities; movies on the lawn; community softball league

Due to the aging of RCC members include Daytime center. Stage events. ex: plays. We go into D.C. for daytime stage plays.

Duplicate bridge

Easier access/transportation. Currently do not know enough about amenities available.

Economic literacy; longer pool hours; youth employment; free clinics; free public

arts/entertainment; community civic organizing.

Educational program on recycling, composting and environmental awareness

Educational programming for seniors; more hikes

English Classes (Lake Anne Plaza) Computer Classes (Lake Anne Plaza)

Environmental Impact/Beneficial interaction education & programs

equestrian, archery or fencing

vegan or plant-based cooking

ESL classes for those who aare interested in learning English; other language classes (ex.

Spanish, French, Russian...) for those who would like to learn or hone other language skills.

ESL classes would be nice, though current options may now be available in the senior programs for which we are now eligible.

ESL classes; public library

ESOL classes; mentoring programs for children

Evening cocktail parties with local chefs; more gardening classes; picnics

Events for special needs

Everything is great

Exercise class for rotary cuff and spinal injuries. I cannot stand for more than three minutes.

Exercise/workout [illegible] (weights)

expand hours of the pool

Facility like Oakmarr that is more like a community gym with lounge pool (why don't we have this? We pay Fairfax County Taxer.

farmers market opportunities

fencing

Financial and Tax planning services

fishing programs for kids

Fitness Center

Fitness Center, Gym

Fitness machine in same buildings

Folk Dance; Teen & Adult board games like Cetan

Freestyle dance at LA RCC; teen volunteer/charity opportunities that are also fun.

frequently transportation services

full fitness studio-weight equipment, cardio machines, season long physical activities for school aged kids (gymnastics, ballet, basketball)

fun activities for older adults; game night; board games, movies, cooking demonstrations, book club

Fused glass and mosaic - stained glass. please increase availability of these classes, buy kiln for glass classes

game get-togethers/competition(all types-board/card games, sports, video games)

trips/socials available to people under 55+, gearded towards 20's-30 somethings would be awesome as a safe and fun way to meet new people. please bring back the writer's discussion group, and beginner arabic class! ;)

Game Opportunities!

Senior activities - more classes

gaming nights for adults & teens..e.g. dungeons & dragons

gardening, meditation

Genealogy classes

Get to know Reston - resturant/brewery tour. Volunteer opps w/ local charities. Community clean-up.

Golf Lesson

Great array of choices are offered

Greater variety of activities, including sewing or knitting classes, more language classes (mandarin, Portuguese), gardening and composting, interior decorating, how to use tools for simple home repairs; more plays and outdoor concerts

Group Vacations to Overseas Locations

Horse Riding Lessons

Overnight Cycling Trips

gym of high quality and monthly fee, like the county has.

Gym/fitness classes, dance (multicultural belly dancing lessons), theatre classes

Gymnastics for children

happy with the variety now

Haven't offered Arena Stage trips recently.

Haven't really looked because it's cost prohibitive

Higher level swimming not on the weekend; pottery wheel classes for kids

Hip Hop Dance

History

History of Music, Meditation

Hunting, fishing and shooting (range) clubs

I am open to new experiences but don't have specific ideas

I can not think of a program at this time

I cannot join any more for health rreasons.

I cannot think of anything to add. RCC offerings are of broad interest.

I can't think of any

I don't know

I don't know

l don't know

I would drive for indoor tennis - outreach to N. Reston. Kids are grown so I wouldn't use those programs

I would like to see RCC include more classes just in general (almost like a community college) and would love to see more daily activities towards seniors, specifically for those seniors that do not necessarily have a strong command of the English language.

I would like to see work out rooms added at Hunters Woods with equipment. Also rec rooms that include pool tables and other games.

I'm sure its difficult to manage, but it is difficult to find evening activities for those of us who still work.

improve on what you have

Independent films

Indoor pool in N. Reston.

C4- What programs or facilities would you like to see RCC offer that it does not
currently? List all that you wish to include.
-indoor running/bike track
-indoor tennis courts
-In addition, as an example, it would be good if RCC could offer facilities and programs like
Ida Lee Park Recreation Center in Leesburg, Va.
Indoor Tennis
Indoor tennis
inter development things about Reston
investments; legal topics
kayak rolling, paddling, hiking, CPR, First Aid
kayaking lessons
Kennedy Center
Kids movie nights with pizza/popcorn, long enough for mom and dad to have a "date night"
Krav Magav; adults only martial arts
land-based fitness at Hunters Woods; local artists appearing to perform
Landscape classes to achieve Master Gardening status. Classes in CAD for landscape design.
Italian lessons.
Language and Music lessons
language classes
language classes; food/cooking classes; wine course
Language Education
language learning programs/classes
language learning, woodworking classes, yoga/pilates
language learning; computer programs like Excel
language workshops, gardening instruction
lecture events as determined from RCC poling/listings
Lecture series, more lifelong learning
Life guarding class
fitness center
Life skills (including financial wellness) for homeless and low-income, mentoring for those in
need, etc.
Lifelong Learning, Arts Education
like to learn more about the cellphone
Limited mobility fitness classes after 6 pm - currently all offerings are during the day for retires
line dance classes
List of runs (5K, etc.)
Literature and/or fine arts appreciation as well as more culinary arts
Local beer and wine festival

local musician showcases; unique artists, not cover tune guy playing Marguritaville--period ensembles, original music`

local professional artists

looking forward to the pool reopening, adult barre fitness

low-impact courses for people w/knee replacements

maybe in (illegible word).

metal shop, welding

Note: Pay \$100/month for 24/7 access to the Reston Maker Space - Many other better alternatives in addition to the Maker Space in Northern Virginia

Mommy (or daddy) & me classes - yoga, swim, music and/or crafts

Mommy and Me education-based groups (not just parent and me swim/play classes)

More adult fitness in evenings - water especially

More adults only lap swim time/space (lanes)

more art classes for beginners in a variety of media, please.

More at classes for all levels

More cooing classes for all levels

More exercise options such as Tai Chi

More cancel gymnastic classes like Herndon offers - we actually go there for most of our classes now which is disappointing.

More cardio based fitness classes

more classes for older youth (i.e. dance, yoga, zumba, hip hop) the dance classes offered seem to age out at 6. I have 2 girls (9 & 12) who are non-competitive that would love to take fun classes

cooking classes, art classes for older youth/pre-teen

More community activities for adults - most are focused on children or senior citizens.

more cooking classes and language classes - Italian more IT classes- excel, google (not so iphone apple focused) more lectures, higher level arts programs singles events more w/nature center-highlighting and preserving our uniqueness with green space outdoor

More current or progressive programs

more dancing classes; rock band performances

more dog-friendly events

More educational programs for children that are affordable (programming, robotics, language classes for young kids)

more evening programs and classes

More exercise classes offered at better times. Later at night and on weekends.

more flexibility with scheduling and classes/programs on weekday nights rather than weekends

more for teens, more crafts- needlework

More free programs, lectures and local trips (e.g. to D.C.) FOR IMMIGRANTS

More fun stuff for teens

More tech, computer stuff for kids and pre teens

more gardening & sustainable life style classes

More high quality art shows/exhibitions; social group events; more age balanced wellness programs (eg hip hop dance, chess, classes for all ages, tai chi for all ages, etc.); trips for professionals/singles, etc.

More hobby-related, organized, convenient activities

more infant music classes, infant activity classes. Current ones seem to be 3yrs _, "Mommy & me" classes w/babies would be a huge interest.

More kid centered programming

more land-based fitness programs

more language classes

More language courses (Korean), photo editing classes

More lectures

More like Herndon Comm. CTR- better exercise classes

More local info sharing, i.e. growth of Reston and its zoning.

More Mommy & Me classes on weekends and evenings.

More movie/theatre classes for adults

More music

More music appreciation

more musical and drama performances

More musical plays.

-More of the coordinated classes with Allie

-More focus on courses that teach about other cultures e.g. Iran, Cuba, Turkey

More offerings for children's classes on nights & weekends. Almost everything in which we're interested happens in mornings/afternoons on work days

More offerings for young adults (20's & 30's)

More OLLI Classes

If air conditioning/ventilation were better I'd attend physical activity classes at Lake Anne Center

more plays and lectures

More popular concerts, less riche and diversity - focused genres

More preteen programs. Many are only for either young children or 18 (or over). Most do not include 10-12 range.

More private/semi-private swim lessons

more programs for kids ages 13-17

more senior fitness programs - now get full fast

more senior programs

more senior singles events

More swim lessons available

More technological offerings

more teen programs

more teen programs with [NAME REDACTE]* although I realize that those are tricky.

Introductory Kundalini Yoga trial classes. The two instructors are experts and their classes

alleviate pain. More people would join if they could try the experience.

More theatre for kids, tennis, more youth art/life/executive functioning classes

More things for seniors and those who are handicapped (seniors)

More touring artist

more touring artists; greater variety of artists

More town center community events/concerts

More trip and tour offerings; senior aerobics

More trips and free movies

More trips and tours

more trips via bus service to DC-Smithsonian, Longwood Gardens

More water aerobics classes

more water aerobics classes than are currently scheduled (for fall)

More watercolor classes; studio time to paint with others at Lake Anne; more details about the changes facing Reston (i.e. at the new Metro stop); political and scientific discussion groups.

More yoga varieties; fitness class options for teens

More youth/pre-teen arts/computer classes. Woodworking classes.

motorcycle repair and restoration; choir or choral groups

movie screening

movies (evening) and or for grandparents/grandchildren

Movies festival

movies, senior social or day care events

music instrument lessons, more variety of language courses

Music Lessons, Reading, Playing, etc.

music programs

Spanish lessons

Computer technology classes

musical instrument lessons/clinics (guitar)

My children are grown. I mainly am concerned about Reston maintaining the open space, golf courses, + trees, and more more apartment complexes.

C4- What programs or facilities would you like to see RCC offer that it does not currently? <i>List all that you wish to include</i> .
My wife informed me RCC already offers acting classes! LOL
N.A
N/A
N/A, you have a nice variety
N?A
NA
NA
NA - Rather have my taxes reduced - I'm paying for something I'm not using.
Networking opportunities - meet your neighbors, lifelong learning, land-based
fitness/wellness, trips and tours
no answer
no time-
non water fitness, language
none
None

C4- What programs or facilities would you like to see RCC offer that it does not
currently? List all that you wish to include.
None
none come to mind
none really come to mind.
None that I can think of.
None, It is duplicative
None, I would like to see RCC close down as many programs and facilities as possible to
reduce government expenditures.
Not exactly sure, but feeling like something is 'missing'!
not sure
Not sure ??
not that familiar with all offerings to answer but Spanish for younger kids
Nothing more - but would like to see if some art and fitness could be done at RCC-Hunters
Woods sometimes.
Nothing to add
nutrition for healing
offer more activities at the Lake Anna RCC during the day
offer more fitness and craft programs after work hours
OIL PAINTING CLASS
on site free use gym nature and gardening programs jobs fairs

One on One training on technology for serious layperson, the ones who want to learn but have no skills and the people in class who have some crush the opportunity for them to learn. Like myself. I went but couldn't understand because of talented participants.

Like myself. I went but couldn't understand because of talent

Open water lifeguard training

outdoor concerts

Outdoor trail space, Biker rental?, Holiday Programs

outreach program that connect youth with elders and preschoolers

Painting with acrylics

partnership with Reston Association to provide education & programs to area youth on how to better stewards of the natural settings in Reston (i.e. education in area schools, reducing litter along trails).

Performing arts center

Performing Arts Center

Performing arts center!

Collaborative work space - place dedicated to working/studying

Pet care programs; environmental programs; support wildlife programs

Pet-related events or facilities

photography club; cycling trips

-Photography for adults (seems its always for kids), but not seniors

-Toastmasters

Photography lab to frame prints

Pickleball events - learn how to and leagues

Pilates

pilates

Meditation workshops

ping pong

Ping pong table

Ping-pong table, gyms, clinics, planting area, supermarket near Lake Anne area

Plain entertainment that's not about culture, social welfare, multiculturalism, etc. Nor "high-falutin"

Pleased with current offerings

pottery for older kids - art on weekends not during school day

Produce markets more regularly and cooking lessons.

Professional speaker series, evening music events

Professional theater; Orchastre concerts; independent/cinema arts movies

Programs different than RA and FFX County. Otherwise, aquatics is main program to focus on (too much overlap with Fairfax County and RA and RCC becomes a waste of taxpayer \$)

programs for elderly living; classes aimed at assisting elderly 75+; senior citizen classes not relevant for older elderly

Programs in the evenings or weekends for over 50 folks. I still work but would participate if I could.

Programs- interactive discussions on current. events/elections social gatherings for over 55, lunch series (lunch and learn), dealing with chronic ilness-programs like those offered by stanford university to every county in USA I'd like to seesome of the classes offered streaming online or archived for viewing any time.

Programs targeting 30-60 (approx) year old individuals, especially those without children. A majority of programs focus on families and seniors. Things like book clubs, paint and sip, day trips, social events, etc. for this demographic would be great.

Programs/events for my children

Publicize volunteer activities

racquet ball court

Racquetball would be cool (indoor).

Racquetball; private/group dance for adults

RCC offers programs I'd like to attend, just not *when* I can attend them -- more evening classes, especially for older residents -- dancing, fitness, trips/tours (on weekends!), art education.

real estate classes particularly related to NOVA or Reston, expenses to owning a place in Reston

Real estate statistics, regression, etc.

real life skills for youth and older

Really don't care.

Regular trips to New York City, more classes on history, genealogy, c,ass especially on DNA, fixing household problems—unable to unscrew things, painting

Reserved time for seniors lap swim

Reston CC needs to concentrate on "young retired". More active programs and social gatherings - world travel, cocktail parties, Kennedy Center evening events, game nights, pot luck dinners - more events to interact not just attend

Reston is a multicultural community. We would like to see more diverse cultural activities.

Reston needs a large open space for outdoor programs like a stage and lawn (similar to but smaller than Wolftrap) in a park-like setting

an amphitheatre

Reston needs a major indoor performing arts center and more indoor pools Reston specific adult learning programs that compliment Fairfax County ACE programs

rolling registration so it doesn't depend on our notification or knowledge of exact registration opening times.

Salt water pool (swim) for drop-in swim, and learn to swim

Screen on green events; larger names at Center Stage

Seems that there are many various activities and entertainments!

Shows; concerts; classes

Social events, sr. driving education, how to improve sr. keep mobalised (?) educational.

spanish class

Spanish classes (Lake Anne)

Plays (Lake Anne)

specific seminars on sciencesi

spin classes, gardening, more music (free) concerts

sports (basketball, volleyball, etc.)

Sports events

Sports related fitness (Golf, etc.)

Sports

Sports competition

stand-up paddle board @ the pool

STEM training, and more programs oriented towards the disadvantaged.

Study skills for kids (preteen/teen

-support for cycling related groups and teams

-sponsorship of meetings that impact the Reston Community; transportation, commercial

growth and development, residential issues...VRBO etc

-business networking/career days

-job seeker support

-space for toastmasters and similar clubs

Support groups and/or networking groups

Survey of existing religious/political /etc activities now in Reston. Survey (illegible) existing schools–public and private– in Reston. One week alter—I have recieved Table 1, and have finalized my responses accordingly.

SWAP METGS AND TAG SALES, FARMERS MARKET

Swim - more lap lanes for seniors. Water aerobics take up whole pool

Swimming during winter months

Swimming Saves Lives free swim lessons for public.

Indoor Gardening class.

Swing dancing

Tai Chi, discussion groups, book clubs

Technology classes

Technology classes for kids

tutoring for kids with transportation

Teen trips/outings. Teen creative classes. Teen exercise. Teen = 13-18 so no adults in class. Tennis

Tennis, pickleball

The #1 reason we don't go to RCC Hunters Woods more often is lack of security. That shopping center has too much crime (including 2 recent murders) and no security/police presence. The thing it needs most is safety!

Things targeted towards people in their teens/20s/30s/40s. Most programs target young kids and seniors.

Think you're doing a great job!

town hall discussions on current events

training programs like cooking and cake decorating classes; more evening fitness classes and events

Transport for senior

trips & tours to places like Baltimore or Richmond

Trips to MGM Grand at Nat'l Harbor & Hollywood Casinos, Luray Caverns

Trips to sporting events, eg D.C. United game

Trips to Wolf Trap/more Kennedy Center

Ukrainian language classes

Unknown

unknown

unsure

unsure

Volunteer assistance for refugees and immigrants groups travel to out-of-state state parks

Volunteering

Water aerobics

We don't need the RCC - we have access to other recreational, artistic, and musical activities

We regularly attended the Shenandoah Coffee House when they used to perform and would like to see something like that again.

weekend play groups for elementary ages

Weekly or monthly talk about keeping healthy and concerned towards neighbors who can't listen with poor hearing or can't go out to attend and talk.

Wine and beer tasting

woodworking

Woodworking (bring back classes)

Workout facility - Gym, sports clinics in gym for kids/adults would be nice.

Workout facility (gym), basketball court

work-out fitness on facilities

Workshops for high functioning disabled young adults

Events for high functioning disabled young adults

Work and volunteer for high functioning disabled young adults

Would like more opportunities offering of ex;swing dances (illegible)

Would love a class on floral arrangement! Closest one is in Alexandria. Film appreciation too! Photography with an iPhone? Class on local Fauna/Floral?

Would participate of classes held after work or on weekends - but these fill too quickly

Would very much like to see RCC participate in the procurement and operations of a concert hall/performing arts center in the Town Center

year round indoor swimming

yoga

Yoga classes on weekends; spring (not legible)

Yoga for 55 and older, when it does not interfere with the work day.

Yoga, dog training. Fitness center (gym with equipment and classes, more fitness classes that people who work 9-5 weekdays can take. Open markets with local vendors, outside music and vendor/markets at Hunter Woods on a regular basis.

You do a great job.

Youth basketball(year long) and other children's fitness offerings such as more regular parkour classes

Youth soccer training

youth, teen

lifelong learning

Zumba toning more than 1X/week; more fitness classes on evenings and weekends

- Make programs/classes that are of interest to me

-App/to view programs at RCC is TERRIBLE website

(Due to my disability) I would prefer more activities of physical therapy, to help better health, like muscle and body strengthening

* Just moved here so not very familiar.

1. quit limiting programs to times that parents work-we can't bring our children

2. quit putting an age restriction on 55 + trips-if I as a history teacher have an interest, I

should be able to participate!

A lot of offering cater to retirees and children. There are a lot of single professionals in Reston as well.

A more attractive Lake Ann

activity with mental illness adult

Add more adult classes

Additional musical/concert events

adult classes; more awareness

Advertise and expand programs for young children

Advertise better, promote better

Advertise events via email, have a phone app

Advertise in multi-media

advertise more , more than just one information booklet at the time of purchasing the house.

Advertise on social media

Advertise online (there is a "Today in Reston" feature I think). Posters with schedules in schools and churches and supermarkets, fliers in doctors offices.

advertise their offerings more broadly/often

Advertisement in the community for upcoming events not just in the Reston magazine

advertising/outreach

alerts of events via text or e-mail

Allow family to create online profile and digitally market to our interest.

always have someone at RCC sites during hours of operation to have someone knowledgable about all the offerings or have clear and reliable info who to contact

Am happy now.

Availability of classes are very restricted.

awareness of programs

Be nice.

Become more aware

beetter communication of programs to the community

Better and easier parking

Better and varied performing arts offerings

Better availability - times for classes and space in class - they are always full (smile emoji)

Better clarification on pool schedule

better communication/info access. We receive the magazine with the list of choices but a stronger web presence w/translation capability and more images would be nice,

Better information about what's available in timely fashion.

Better notice, more convenient

better online communication about programs

better outreach programs; "on-(illegible) programs to bring in new households to the org & its programming.

Better prices

Better promotion and marketing i.e. like using library billboards and information center and how about one of those electronic signs out on Colts Neck Road at the openings to shopping center

better publicity for events

Better trip locations

Better/more frequent info about offerings; easy registration

Broader range of offerings and family friendly times for classes/workshopts

Build a facility that has a gym a d pool. Like Claude Moore in Faudan or the Wakefield and Annandale

Build another indoor pool.

Build on RCC near Reston Public Library w/ lap pool and auditorium

build racquet ball court

Can't say

Cant think of anything specific

Card or game parties, continue bridge opportunities

Classes at library?

completion of aquatic project

Concerned about safety in Hunters' woods Parking Lot - shopping center especially at night

Continue - offer an open class so I can hands on see what happens in class.

Add me to a mailing list telling me what (summary) what (one time) shows, trips, community events are coming up.

continue the programs we already are involved (in arts & fitness)

cost

Cost, transportation

create facebook events for event and classes, send more material reminders of events

Create more time in our days. (smile emoji)

Daycare? Some performances during the day instead of evenings.

Daytime dances. Having (illegible) art (illegible) on Sat and on Sun.

Different performing arts programs digital opportunities; easier access to program guide Direct mailing list or e-mail list to notify of programs. direct outreach-mail-pamphlets. More than the registration booklet. DK Does RCC participate in social media to remind about classes? My random work schedule makes commitment hard until the last minute - would be nice to have reminders of open workshops. I do get some emails listing classes for the month. Don't know don't know Don't know Easier registration process online easier to get fee waiver electronic newsletter in email email alerts! Email newsletter directed at my age group; the Reston magazines just seem like they're full of stuff for kids and 55+. Email newsletters about upcoming programs e-mail notifications and explanation of offerings Email offers based on interest vs. Printed schedules Email programs like the mailed book Email reminders of classes that align with our interests. Email updates. Establish a workout program with machines geared to elders or those with physical limitations that provide cardio and resistance workouts-AND not just at Lake Anne exercise/yoga classes after work hours exercize classes at the hunter woods facilities Expand concert series; perf. arts center; workout room expand programming of events. Extend camp hours for working families. Facebook events geared to my interests Factor of leisure time Finish pool renovation for day camps, cater more to working parents University of Virginia

D2c- What could RCC do to enable you or your family to use RCC more?

for single adults who may or may not have children.

determine how efficiently you can see survey answers (illegible word). Also, do more (illegible but might be informal) surveys on line at least two times a year on line - needs change always. Develop/offer programs and activities for all age groups and include more relevant options

Free (lap) swim - dedicated time with no concurrent kids' lessons; water aerobics; swim team practice, especially in winter when RA pools shut down.

Game night for kids

General Marketing of events is poorly lacking.

Get rid of online sign-up system

Get rid of the homeless around RCC.

Guards on duty

Handicap access, good programming

Hard to say. I frequently admire the nature programs, but have a busy schedule and treasure my weekends.

Hardly any classes for kids that aren't 0-5 years.

have a gym, pool, group fitness

Have a weekend show or put a booth on every weekend in Reston Town Center, Lake Anne

have better registration website and offer more classes for working people

have more 1-2 hour classes; provide more lap swimming

Have more for 3-5 year olds at convenient times

Have more mommy anf me programs on weekends.

Have more relevant programs - not just for old people. Also make the surrounding area safe to park and walk from.

Have not made much effort in recent years due to other obligations

Have people sign up or provide smaller books/brochures for kids, adults, teens. All ages — too much info that doesn't apply.

Have programs that interest 25-50 year olds at times we can participate. More modern fitness offerings and facilities. More accessible music. More yoga and dog training classes. Outside local markets and music at Hunter Woods.

have public awareness of events

Health awareness programs, sr. driving, social, etc.

I can't think of anything

I check the catalogue when it arrives for ideas. Maybe more frequent updates would remind me. Also - the trips fill up fast so I have to make an almost immediate decision

I don't know

I guess we need to check it out

I have 3 small kids and work full time. Just don't have time — but plan to do more when kids are older/ I retire

I just need to take the time to become familiar with the current offerings.

I know RCC sends the Magazines with their events but I often read those too late and miss the programs. It would be cool if RCC could create a Google calendar that I could add to my calendar so all the events are automatically added and I just have to check my calendar. For

some of the classes like yoga it would be cool if some of the instructors could do private, inhome lessons - that Way I could make it really fit my schedule

I live alone so going to a activities is not exactly a barrier. I would rather have a group or company to go along.

I need an app or weekly e-mail with classes activities. A promo to get me in the door would help.

I need to work less - I work night shift - hard to match sleep schedule with programs.

I primarily use the pool facilities. Renovation is in process. While I appreciate it, I also feel the work is too little, too late. The facility should have included expansion into the available land behind it. The renovation will not provide additional capacity. This pool cannot meet demand for access.

I think it falls on us to read mailings, etc.

I think it's great!!

I think the new pool will do it! Hunter woods plaza can be semi-sketchy at times. Honestly, I don't like for my wife to travel there alone/with the kids.

I think you do a good job - The booklet sent seasonally is great.

I will when my child gets older

I would like to have some trips scheduled on weekends.

I'd like to see some of the theater offerings, but hard to commit to months in advance. On the holidays are expensive/sell out.

Ida Lee Park Recreation Center like facilities and programs

I'm more than satisfied with the range of offerings,

I'm not sure if Rec's mission but it seems the intended audience is children/retirees?

-improve publicity/ awareness

-innovate, keep programs fresh, interesting, not too "safe"

Improve the quality of programming. In this area you need better versions of what is now programmed.

In general, courses weve taken have been great! Cost is more about our priorities right now and Not that fees are too high.

In the past, we were unable to find private swim lessons and had to go to Herndon Community Center.

Increase Lifelong Learning offer, incorporate Tennis/Pickleball/Golf Programs

increase senior discount

Indoor tennis

Info – but we're on overload already.

It programs fill-up fast, see if you can schedule additional ones.

it's fine

It's not you, it's me!

It's up to me to make more time in my schedule for fitness, performing arts and other RCC offerings

Keep doing what you are with the wide variety of classes

Keep doing what you do and more!

Keep it up! I just registered for Boot Camp. 1st time user. Ballroom classesfull 2 years ago.

Keep parking lot safe.

Kid watching - kid only programs

Knock on doors, text me with a calendar monthly

Knowledge of programs; outside activities to do before groceries; STANDUP COMEDY at Safeway

Larger social media presence - promotion of programs

larger/multiple weekend swim classes for kids

Lower class costs

Lower costs

lower price

Lower prices

Lower prices

Mailings on a regular basis w/ events; Social Media posting of events

Make catalog online and subscribe to feed for only things of interest - don't have time to read/____ (illegible) through the other.

Make classes more convenient times and days. Seem to cater to people who are retired or not working

Make clear what programs are available

make it more accessible

Make it safer. Crime, homeless people, etc. in the area — no security/police

Make pricing more affordable; target programs to people in our age group (15-45)

Make registration and ticket purchasing easier.

Make registration easier. It was cumbersome to get a fitness card.

make sure it's safe and affordable

Make the area safer

Make the pool available

Make the swimming lessons more affordable and have more classes.

Many of the classes are offered during the day on weekdays. I've got a 9-5 pm job.

Map/directions for facilities

market programs more than just quarterly program guide. Coordinating with RA newsletter, county publication, etc.

maybe have a showcase where people can come see a sampling of what's available, an open house. If you have this I'm not aware of it.

D2c- What could RCC do to enable you or your family to use RCC more?	
Maybe set up an emailing list if one does not currently exist. Also you can use:	
meetup.com	
as well, which is an excellent tool for generating awareness of events like what RCC offers.	
Minimize cost or fees	
More activities for kids (smile emoji)	
More advertisement to engage more younger (teens) into programs and crease more intere	est
for them to attend classes.	
Have working classes in HuntersWoods location	
more advertising	
More affordable (able to pay in multiple payments); more information about current	
programs; childcare on site.	
More affordable, or trial class/membership to see if it is worth the investment	
More after school times (though we haven't really looked carefully for upcoming season).	
More afterschool/work courses for kids	
More age-appropriate classes for kids in the middle grades (4th-8th grades)	
More awareness- social media/digital marketing emails reminder it is there	
More Cemaics offerings	
more choices of classes	
-more class options during the week	
-childcare options for adult classes during the week	
more class, camps, and/or activities for kids/families	
More classes for all adults, not just the seniors. Shorter durations in number per class (like a	ı 4-
hr. long class instead of four 1-hr. long classes.)	
More classes offered for preteens and younger children (preschool-k age)	
more classes on evenings and weekends	
More classes right after work and not geared just to families and kids.	
more classes, etc for ages 13-17	
more classes/seminars on interesting things	
More comfortable seats at Center Stage	
More communication	
more convenient times	
more convenient times; activities and programs for whole famiiy	
MORE DAY CLASSES	
More daytime entertainment/shows	
More email notices	
More evening offerings	

	Id RCC do to enable you or your family to use RCC more?
-	veekend times. Advertise closer to event date - don't tell me in July about
	up next January.
	nderless changing areas for swim classes
	sses at Hunters Woods
	sses in the evenings and weekends
more for schoo	-
more for young	
	reminders about programs.
	ent films or film center for films
	nal performance; new artists
	noon rather than evening offerings.
	and/or an app - with Daily / weekly updates
More local prof	
More mainstrea	im performances
More opportun	ities for teens, especially at LA RCC.
more options for	pr youth
more outreach	by mail or email
more outreach	on social media
More pick up a	eas for trips. Reduce cost for trips and classes
More pleasant,	welcoming environment. RCC (HW) smells horriblly when just walking in the
door.	
More programs	at RCC Lake Anne
more programs	for people that work full-time
More programs	/activities for young adults (20's/30's); dog-friendly activities
More promotio	n on cultural events.
More public aw	areness — we receive programs but then forget
More relevance	
More reminder	s - family wife is busy and needs reminders of what is important
more schedule/	extra hours for workshop
More Security of	f Hunters Woods location - day + night. Area sometimes scary, asking for
money etc.	
MORE SENIOR	TRIPS
More targeted	awareness (I don't have children, so I don't need to get a bunch of flyers for
•	t classes, dog stuff, yes!)
more time in 1	
more time! Life	•
	iendly classes on weekends and evenings.
	useum where surface is hard not dirt, wheel chair can't do it

D2c- What could RCC do to enable you or your family to use RCC more?	
More varied schedules	
nore variety in fitness	
nore weekend classes for kids	
More weekend classes vs During the week. not enough choices on weekend classes	
nost is satisfactorily handled.	
nost of the activities seem to be during work hours Monday-Friday, which does not wo	rk for
ny schedule.	
Most things that I am interested in cost too must money for the value they provide to m	ne.
More trips/tours.	
nove child classes on weekends	
My schedule is horrific. It's not you, it's me!	
My work schedule is an impediment to my participation	
N/A	
NA	
Need location updated possibility with closer parking.	
need more time (as in retirement)	
Newsletter required ????? and communication	
Newsletter via email - reminder of events, click button to get and print tickets	
No Rec	
No thoughts	
Not anything I can think of; our limitations on time are due to our work & business sche	dules
not much more any can do. Just an issue of my time.	
Not much, I am recovering from surgery and radiation treatment for cancer, I expect to	
participate more in future, starting this fall.	
Not sure	
Not sure - work full time, part time, and hae a dog - not enough time.	
Not sure at the moment. We did receive the fall brochure in the mail though.	
Not your fault. I am working two jobs and just don't have time	
nothing	
Nothing	

D2c- What could RCC do to enable you or your family to use RCC more?
nothing
Nothing - I just don't have a time at this moment - I used to swim there, I am planning to come back in the future
Nothing - we use and love it!
Nothing for performances. It is based on what we want to see VS our schedule. We do
attend more performance and other events at Reston Town Ctr/more convenient for us.
nothing I can think of
Nothing right now. We are new parents and most of our time is dedicated to raising our son.
However, we hope to engage once he is a little older.
Nothing! It's up to our schedules.
nothing. We just need to find time.
Nothing. I just wish I had more time.
Offer a greater variety of programs. The classes and teachers are often the same from one
year to the next.
Offer a wider variety of courses, conduct a survey that doesn't have inconsistencies and
missing information
offer classes for those who are still working full time.
Offer classes for youth such as basketball and parkour and gymnastics or rock climbing
throughout the year and the summer
Offer classes weekday evenings and weekends.
Offer courses in the evenings or weekends
Offer during hot daytime business hours; for popular classes, offer more since they fill up
offer events with specific info. Use a good microphone and speak clearly and slowly.
offer game rooms and fitness rooms with equipment. Pool and ping pong tables would be
great in game room.
Offer more classes at Lake Anne
offer more classes on weekend
Offer more events targeted to under 40 age group.
offer more fun classes for age group.
Offer more in the Lake Ann Center.
offer more of the most popular classes that fill-up quickly

Offer more programs in early evenings after work hours

Offer more programs on evenings after work and weekends

offer more relevant classes/programs. RCC seem to cater mainly to retired seniors or

infant/preschool aged children. There really is nothing consistent for ages 5-16 or 20-50 yrs.

We have to travel to Herndon and other Fairfax County or Loudon County community centers. Offer multiple languages.

Offer Pop up Classes that don't go on for weeks at a time

offer some arts ed. courses evenings or weekends

open stage for community theater troop productions and local musician showcases, other performance artists (comedy, mime, acrobets, etc).

-Open the pool!!

-convenient online registration program

-economical prices for pool

Open the pool. Offer performances on multiple days. Offer senior programs at night. Many seniors work full-time 9-5 and commute.

Our last child is going to college so we will hopefully have more time to go to performances.

Out reach, for awareness of offerings, to schools and groups

Parking for the Hunters Wood RCC not very convenient if you have a physical disability

Partner with Reston Assoc. Programs

Please evaluate their capability (student) before offering them. Oversmart candidates doesn't allow the new candidates to learn the basic or nothing.

pool availability

possibly add suggested programs

Probably not much; I need to make the effort to attend activities; while I'm working the exercise classes are not practical; I plan to return next year and I'll probably start joining some of the classes then.

Programming more relevant to me.

Programming relevant to us; super-local programming or outreach in my neighborhood - my neighbors' interests are probably more like my own and differ from other areas of Reston with different needs/interests.

Programs, performances, classes of interest. Now seems to be heavily about cultural improvement, social work, multiculturalism, etc vs "just plain fun", e.g. Be 95% about simple fun, not social agenda and "culture". "Culture" "Cultural" "Cultural event" all through here shows the current orientation.

provide more fun activities for older adults; classes are repeated for WILLS, DOWNSIZING, TAXES, MEDICARE, SS, get rid of clutter; BRAIN GAMES, BALANCE. We want some fun stuff. Provide more indie film events at RCC

Provide more specific information about level (if a class), access (if stairs).

provide transportation

D2c- What could RCC do to enable you or your family to use RCC more?
Providing more information
publicize events
Publicize its programs more.
Publicize performances more
Publish more often offerings
push out more info about RCC
Reasonable prices for families
Evening classes, worshops
Recently retired. Hope to have more time to attend events
Redesign cat. with all seniors in one place
Reduce Cost
reduce cost & offer more schedule options
reduce pricing
Registration desk personnel not always informed about the full range of programs.
Remove "all" commercial Real Estate signs on Public\$, Reston Roads. 7 days a week!
Repeat or extend popular lectures
Resolve concerns of D2b
schedule artists we like better
Schedule senior events late pm or evening
scholarships?
See C4
See C4
Send art emails
send e-mails with upcoming events
Send more notifications/raise awareness
send out program registration alerts via e-mail
Send out quarterly schedules - email and USPS
Send/mail information of events.
Single session classes.
Some classes filled fast - hope open multiple sessions with different times ex (illegible)every
on (illegible) weekend.
Some classes/events are scheduled for days/times where I would have to take off work (typical
weekday shift).Offerring Staurday/sunday or evening options for those would help. Also some
seem cost prohibitive, especially if something were too suddenly come up as a conflict where I
have to cancel and am out the money. Some one time events also seem quite pricey and are a
turn off for the younger generations like myself. Something like an under 30 discount could
draw in me and other young people to take part in RCC activities in a way that we can afford
to partizipate.

specialty mailer for children and more events scheduled during weekend days

Stagger class times (particularly fitness) to meet varied work schedules

Still be there when I retire!

Stop charging us extra tax. The rest of Fairfax County covers all the community centers. We are only ones in special tax district and facilities always under construction or swim closed to residents so masters can swim.

Subsidize trips and tours

Suggest a targeted email alert. Maybe you already have one, but I am unaware. The magazines come in the mail and sit on my table. I'd rather tell you my interests and then get relevant email alerts.

Tai Chi practice space when the RCC center space is available. Overall, keep up all the wonderful programs please!

Tell me where it is? Offer better programs.

Thank you for enabling reduced camp tuition for furloughed government workers. Its finally made the camps affordable and our children have greatly benefited. Thank you!

The book is overwhelming and confusing. Maybe breaking it up into sections or age or events. the challenge is generally our schedule and not a RCC problem to fix.

There are many activities we'd love to take our kids to, but they're offered only during the week. With both parents working, week-only events are impossible to attend.

They can not shut down the pool for a year plus.

Think it is more our lifestyle at this time. Not due to lack of reaching out. Also think others benefit from this service.

This region is so expensive we are working professionals and still need side jobs to get by. No time b/c we are always working.

Time (Not in RCC contorl)

Class offerings

Time to be flexible.

Timely /effective communication would probably work

Times/Durations, especially with summer programs

Timing/schedule

Update facility + have (Lake Anne) some good music come there Don't like Hunters Woods area.

Update the interior - more clean and modern feel. Offer classes/workshops that spark interest for my age group (older single millennial with a teenager.)

upgrade website so easier to view and navigate; make check out easier

Use of social media more

Use to think of it as just for families. Become more aware of porgrams for empty nesters.

Variety of activities — change them up

Variety of classes and workshops.

variety of programs; more challenging

walking, shopping

we are happy with RCC

We are newly retired; need to pay more attention to RCC advertising

We are working to be more aware of RCC programs since we now have a one-year-old and would like to engage her in local activities.

We have found it difficult to schedule use of the facilities for events. The process is too confusing to us.

We just need to do it.

We simply have a lot of choices. Overlap with RA occurs too, chocies have to be made.

We use RCC a lot!

We used to live in Reston, then moved out, now moved back and we are still re-aquainting with programs. We're still learning about what's available.

Weekend or evening programming after 6:30/7 for kids

When a watercolor class or other class fills up, offer another, additional class.

When I visited RCC a year ago when we first moved to the area, the fronts desk was not very welcoming, didn't "promote" RCC, and just asked us to check the website. Even after I sign-in on web page, I never received any other emails or updates on new programs

When my husband and I get older we will have time to take full advantage of programming

When planning a trip and it gets full for the 1s5 bus, you need to get a second bus and not keep us on a waiting list.

year-round rolling registration. I know some classes fill early.

You do a good job

You may have an email distro, but I don't receive those communications. That would help keep classes top of mind.

You need convenient space to hold programs in town center or easily accessible space.

E3aHW- What updates or renovations would you like to see done to the Hunters Woods facility?

- More open swim time

- Longer pool hours

-larger facility to increase # class offerings

1. Anxious to see new pool setup! Gravity (no steps) pool are important to us.

2. More sound absorbtion between meeting rooms!

1.) Land based exercise facilities — possibly use Ballet school.

2.) Additional indoor pool options for winter months

3.) I don't know if this is the case but my understanding is the pool renovations will shorten. the length of the lap pool. If this is the case, I find that disappointing and shortsighted and strengthens the case for a need for winter swim options/

A proper competition pool with viewing

Acoustics in great room

Add another pool

add gym room

Add more parking spaces for those with handicapped decal/tags

Add-on indoor and/or outdoor playground for children to burn off energy before or after classes

Appealing decor, cleanliness, air - smells awful

Appreciate ongoing pool upgrade, continue necessary facility maintenance

aquatics

architecturally- dark in lobby desn't feel open/welcoming

auditorium for cincerts; suitable rehearsal venue

Bathrooms; Think both facilities have been maintained; HW had upgrades; Important to keep the in good shape & up-to-date to encourage participation

Be sure the pool has sufficient lap lanes that are long enough; larger restrooms to

accommodate more women. Could you add floors to the facility for more space?

Benches

Better access for handicapped

Better acoustics for music performances

Better large performance venue

Better lighting

Security

better lighting; easier access, security

Better outdoor lighting; more/better outdoor signage

Better parking

Better parking

Better performances venue, ambiance, odors removal

better pool

Better Sinage at the Street

Better ticketing system for center stage; More communication to local community

both facilities are being kept in excellent condition- including updates ie: pool

E3aHW- What updates or renovations would you like to see done to the Hunters Woods facility?

Build a gym with a pool for swimmers (adult). What has happened to our taxes given to Fairfax County for recreation? Tired of R.A. Payments when only part of us pay. We deserve MORE (RA members).

building mtc; landscape updates; facilities

updated

cafe like tables where one can eat or work, with availability. Aesthetic updates to make the space look brighter and cleaner (new carpet).

Center Stage

Center Stage seats are very uncomfortable.

Clean and modern interior. More simple, neutral color scheme for furniture, but with interesting local art on the walls.

cleaner, fresher feeling space, improved WIFI access

Cleanliness of Outdoor areas

Coffee bar

Coffee Shop Addition

Coffee shop; fitness area

Complete aquatics renovation with improved air quality.

Add more plants indoors.

Food/Pantry drives throughout the year (not just holidays).

computer classrooms have older versions of software. Would like to see computer room updated

Consistent cleanliness

continue general upkeep

Continue to keep it fresh and updated. If the building/pool falls apart, no one will want to attend anything.

Continued updates to the pool facility

Continuing renovations to keep facility up to date

Currently not necessary

Devoted glass/mosaic lab and kiln!

difficult parking at hunters woods facility

does not effect us.

Dog facilities! More dog parks

Don't know

DON'T KNOW

Don't know

Don't Know

Don't know

Don't know

Don't know live in Lake Newport area, but if RCC doesn't maintain theses areas Reston as a whole goes downhill!

Don't know; I rarely go there.

facility?	updates or renovations would you like to see done to the Hunters Wood
enlarge bathro	oms
Enlarge pool ca	apacity and hot tub. Less dead space on top floor.
Enlarge woodv	vorking space, especially the wood storage closet. Add visual arts display case
for wood, mos	aic, glass items. Some people do not know a woodshop even exists at RCC
Exercise equip	nent at RCC
Classes at site:	
exercise	
art	
Exercise facility	and complete pool renovation
Exterior needs	a new look.
Face lift makes	the difference. Currently RCC is doing good job - no issues.
Find a way to t our laptops an	ighten cyber security so people can use WIFI with getting "spy warning" from ti-hardware.
-	al with pan handlers - unfortunately (illegible); better resturants - so could do ; seem cramped, but
Finish swimmir	ng pool
Finish the pool	
Finish the pool	!
Fitness room. (l used to live near this one - just moved closer to Lake Anne)
Fitness/exercis	e is all at Lake Anne; Fun activities for older adults.
fix the pool	
Flooring	
For over 65, m	ost of the programs are during the day time. I still work. They need to have
evening hours	for some of the more popular activities
free meeting re	ooms
game room, w	orkout/fitness room, gym, sitting areas, kitchen, outdoor area and deck
General Mainte	enance Facility and Pool
general moder	nization
General upkee	ρ
General upkee	p to maintain
Generations ha	we been paying taxes into these facilities. It would be negligent not to update
them.	
Gym	
Gym equipmer	nt/Gym dance rooms
Gym/work-out	facilities.
Gymnasium; Fi	tness Center; Dance/Fitness Studio; Craft/class studio for kids
Have not been	- didn't Know this existed. N/A
Hope pool ope	ens soon!
I don't care for	the Hunters Woods area. It seems run down. I wouldn't go there
I don't go ther	e but I should. It feels out of the way for me.

E3aHW- What updates or renovations would you like to see done to the Hunters Woods facility?

I have no input since its been a long time since I've been in either of these facilities. I do remember that Lake Anne was particularly chilly (cold) when I attended a class quite awhile ago.

I have not been inside this location, but given homicide near area that happened a few weeks ago, I'd be concerned for building security and parking lot safety.

I just want to see a continuous investment in our community facilities.

I suspect that current work on aquatics facility will not suffice owing to current management priority.

I'm looking forward to the pool reopening.

Important

Improve accessibility for patrons with disabilities

Improve security — gangs hangout outside, especially at night

Improve/clean up Hunter Woods area.

improved parking

In both cases, learn and use Ida Lee Park Recreation Center as a starting point and example to follow.

Indoor exercise room

indoor pool improvements

Infrastructure

Interior is in progress

Need to work on exterior

Too many people loiterers around the RCC. It makes it uncomfortable and unsafe to go alone Interior of facility looks very dated.

Interior update - furniture and carpeting

Is there an exercise room? computer area? game area?

It's just important in general for these spaces to be clean, current, and attractive, or the community won't use them.

Just in general to keep maintaining, perhaps a better outdoor lighting at night

Just in general, keep them in good shape.

Just keep it up. Offer more classes if demand is there.

Just keep them modern and pleasant so we keep having nice neighbors.

Just keeping it cleaned and maintained. Great theater space.

just maintain the facilities to be in good shape.

Keep all up to date.

Keep both in tip-top cleanliness and always spruced- up to a high standard. Continue hiring friendly and professional staff.

Keep everything clean.

Keep facilities updated

More space for classes

Keep it as nice as it is.

keep it from getting shabby

BaHW- What updates or renovations would you like to see done to the Hunters Wood facility?
Keep it in clean, working order— especially restrooms and public spaces
Keep it safer (security and crime is terrible)
keep new/fresh
Keep pool and CenterStage clean and modern
Keep safe and current for both
Keep up to date
keep what they have up-to-date
arger Theater
and fitness classes here also
arger theater
.ighting
obby needs better security. I don't feel my children are safe in lobby area or directly outside
ocker Rooms
ooking forward to aquatics update - not sure how it will turn out (?) lap lanes
looking forward to pool and locker room
add gym or fitness classes
ooking forward to pool reopening. Would be nice to have a larger or additional theater.
Maintain
naintain current; excellent upkeep
Maintain pool area
naintain swimming facility, maintain and improve performance space
Maintenance
Make it more modern looking
Connect it to the shopping Center
Add fitness facility
Yoga Studio
Dog training are for classes and workshops
More outside events and markets
Make the entire space more appealing with brighter lights.
nake the facility more modern. This is particularly important given Reston development.
Make the meeting/class space more modern and sound proofed. Having help HOA meetings
at RCC Hunters Woods, it was impossible to conduct a meeting with noise from the large hal
area.
Maybe advertise more
neetings room
-modern sitting areas
-Better/working vending machines
-Kids play area
Modernize– fixtures, wifi, water distribution (fill station fountains); add table/board game
areas for kids
Modernize internal look and more natural light

E3aHW- What updates or renovations would you like to see done to the Hunters Woods facility?
modify building to include a facility for workout programs (a gym). Better parking.
More art classes held here - better rooms
More cultural theater
more digital photography classes
more exhibition, performance space. Keep the pool clean and available
More hours and better equipment in the woodshop.
More inviting entrance- it's tucked way in weird plaza. I often forget its there. Modern pool for
families
More lockerroom/lockers
Dedicated studio for dance
-More lounge chairs
-quiet area for reading
-game room
-basketball court
-area for parties (for rental)
more parking
More Parking - Closer Parking
more parking
easier access
More performances, more fitness
more reader friendly areas; install sandwich snack, and drink vending machines
More senior workout opportunities being fit in a community like Reston should not require
expensive private memberships not even geared to my age set.
More sewing classes
More space for kids' classes
N/A
N/A
N/A
N/A
N/A My answer above was general in that I believe community facilities should be kept up
N/A - not sure
n/a too new to answers
NA - Live outside
never beenthere
New bathrooms
Newer interior look for interior
Carpet needs replacing and flooring in classrooms
newer/nicer toys for drop in play
better security (incident in June 219 was very troubling)
Nicer garden/exterior
No opinion

lo specific ideas	
No specific Suggestions	
Non-alchoholic space for people to drop in and chat, as they now do at resturants	
ione	
ione	
ione	
lone	
ione	
ione	
none at the moment	
None at this time	
ione needed	
Ione; glad that aquatics facility being upgraded.	
Not much can be done to the long walk from parking to the facility.	
Jpdating pool will be good.	
hope there is a heated spa.	
Add/updated technology for computer courses	
not sure	
iot sure	
lot sure	
not sure	
lot sure	
lot sure	
ot sure of what is needed	
othing different from current maintenance/renovation	
Nothing in particular - but the moment RCC is rundown due to a lack of renovations, it v	will be
problem. Would like to see a bigger lobby are though. And a larger restroom.	
othing in particular, just keep them well maintained	
othing particular in mind	
Nothing Specific	
Nothing specific Staff is very aware and observant	
othing specific, just maintain them	
Nothing specific, just regular maintenance	
Nothing specifically currently. Just wish for area to be in clean and pleasant condition -	
specially pool	
Nothing! Keep Boston Properties out - they ruined the Town Center!	
Offer senior programs	
ok as is	
Dut of date (old)	
Dangerous people hang out outside	
Dutdoor lighting and safety	

E3aHW- What updates or renovations would you like to see done to the Hunters Woo facility?
Outdoor lighting; dedicated parking; new flooring; better acoustics in meeting rooms
overall modernization; looks/feel dated
Overall update to meet demands and keep current.
Paperwork drop off box (when the office has its metal fence down).
Parking
Parking
Parking is too complicated
Perhaps the theater, etc.
Plaza/way from parking areas is uncomfortable at night. Perhaps sheltered walkway would
lead the way undeniable better lighting (without disturbance to neighboring residences)
Pod facilities
Assisted devices for hearing loss, that is, sound systems for telecoils.
Pool
Pool - depressing and creepy - I attend a different pool in the Area
Pool (being done)
-Pool already in progress
-Art rooms are okay
Pool and locker room
Pool improvements
Pool improvements
Updates to rental spaces
pool is dark and (word not legible)
rooms less inviting
Pool renovation that is currently underway, additional fitness options
Pool renovations
Pool reopening, children's theatre, clearer sinage
Pool repairs
Pool update was good
pool; group fitness; gym; kids classes; dance; yoga; karate
Public information on renovations.
Put the diving board back in the HW pool. Why was it removed in the first place?
Fix the whirlpool if that's not been addressed already.
Racquet ball
volley ball
RCC is not a safe place after dark-long walk from parking lot - area dark
Refresh interior space aesthetic design, resolve noise issues

BaHW- What updates or renovations would you like to see done to the Hunters Wood
acility?
egular updates to equipment
Remodeled. It is old and dirty
Remove carpet, update
Renovation
epaint conference room clean and landscape exterrior
Replacing anything broken. Computer skills classes-equipment.
Revised layout to better reflect modern community spaces
oom for land based fitness
outine maintenance
afety for kids
Seating in theater is not comfortable
Security
Security - more outside lights, etc.
Jpdate floors (remove carpets!)
Security near facility
Security of parking as well as facility. See see Dlc response.
See D2c above quality of sound for speaker/music
see remarks in D2c
Seems dated in appearance generally. Overall, good facility.
Some fitness and art classes at HW might be nice to try. Might need to see if increasing pool
ap hours is needed, especially for retired people.
Some visibility from parking area. It's possible to be in the Hunter Woods Center parking lot
and have no idea that RCC is there.
Sorry can't answer these questions I don't go there anymore. Thanks for your concerns, but
till grateful to your efforts to improve the facility. Sincerely yours.
Space for youth active classes: basketball, parkour, gymnastics, rock climbing
wim aerobics
Swim class availability, summer camp availability, adult further education
wim facility; stage auditorium
swim pool
Swim pool renovations
wimming pool
Swimming pool area - which is currently under renovation
The aquatics center to open, zumba classes, activities for seniors 55+
The location of RCC is not in any safe neighborhood. There has been a lot of crime in that
area.
he pool is going to be smaller? There should at least be a decent fitness room.
he RCC should have it's own parking.
t's hidden.
Ticket office

E3aHW- What updates or renovations would you like to see done to the Hunters Woods facility?
Timely updates
A current schedule
Total redo
uncertain
Under renovation now
unknown
Unsure what is being done.
Unsure, enough to keep the facility looking up to date if needed
unsure; make just an overall facelift
Update and keep it relevant. Indoor pool is magnificent and not duplicated by RA.
update auditorium
update common areas and classrooms; modern design
update to facility and programs is being done very well by RCC
Updated pool, expanded art/workshop space
Updated studio space, equipment, and supplies for arts and crafts.
upgrade kitchen; needs more security; too much loitering and homeless; side conference
room too noisy
Upkeep
Variety important, too locked into the usual "activities." Seniors, in particular, need a change
of pace.
very excited to see the pool renovation completed.
We don't want to pay more for RA dues. No updates.
weight room
Whatever is necessary
Whatever the tenants feel necessary
Work out room
Work station rental areas. More outdoor patio space.
Workout facility; performing arts center

E3aLA- What updates or renovations would you like to see done to the Lake Ann facility?
- advertise more
- renovation definitely
- forgotten plaza with great potential (close to water!!!)
Overall update to meet demands and keep current.
(Illegible word) important
regular updates to equipment
1) Maintaining public area. Trash, dog poo. 2) Speeding bikes 3) Visitors tend to not know
about rules
3D media studio needs more (shallow) shelving and lighting
ACC for exercise classes
add auditorium or theater
add gym room
add indoor pool in the area for year-round use.
additional fitness spaces
Art classrooms need to be expanded to have 2 classes at the same time.
Back section - may people don't even know what is there.
Bathroom renovation
Bathroom renovations
Bathrooms could be updated.
better air conditioning
better lecture facilities; lighting screens; projection equipment; sound equipment, chairs, etc
better music equipment for fitness class.
Better parking and update outside look
Better parking, updated facility
Better Parking, Want Stand Up Paddleboard Classes.
Better Signage at the Street
Better sound system. better HVAC system. better wiring.
Bigger space for drop-in classes
both facilities are being kept in excellent condition- including updates ie: pool
building mtc; landscape updates; facilities updated
Check A/C system
Cleaning
clearer sinage
Close too out dated. Parking is limited.
Security concerns
Close it!!!
comfortable temperatures; more inviting entry & reception desk
Consistent cleanliness; bathrooms - remodel; front desk - remodel
continue general upkeep
Continue to upgrade, rental boats, maintain health of Reston lakes

E3aLA- What updates or renovations would you like to see done to the Lake Ann
facility?
Deal with pan handlers - unfortunately (illegible); better resturants - so could do an evening
out; seem cramped, but
Did not know about Lake Anne facility. Don't use it.
-Dismal atmosphere
-Dated
-Exercise rooms have no ventilation!!
Ditto
Does not effect us.
Dog facilities! More dog parks
Don't even know what's in lake Anne. I live very close
Don't go there (direction)
DON'T KNOW
Don't Know
Don't know
Don't know
Don't know live in Lake Newport area, but if RCC doesn't maintain theses areas Reston as a
whole goes downhill!
Don't know this facility
Don't know, don't use
Don't know. It appears that neither facility has room to expand
Don't know; I rarely go there.
Ease of Access
Exercise room/play room, treadmill, ping-pong table
exercise rooms are too small for class sizes and therefore hot & humid when exercising
Exercise rooms too small for number of attendees.
expand parking availability
expansion
Expansion
Fairly sterile and uncomfortable meeting rooms. They should be updated.
Fitness room
Fitness space that is not so completely open
Flooring
free meeting rooms
general modernization
General upkeep
Gym
Gym
Gymnasium; fitness center, dance studio, art studio for kids
Have a room available for small community meetups
Have not used

E3aLA- What updates or renovations would you like to see done to the Lake Ann facility?

I Do not visit the facility at lake anne, the parking is too tight.

l don't know

I don't know this facility well at all. Same, keep the building fresh and updated.

I have no input since its been a long time since I've been in either of these facilities. I do remember that Lake Anne was particularly chilly (cold) when I attended a class quite awhile ago.

I like the additional program and the updates made several years ago.

I would like the class room a little larger.

I would like to see their area updated

Improve accessibility for patrons with disabilities

improved parking

Improvement of parking lot

In both cases, learn and use Ida Lee Park Recreation Center as a starting point and example to follow.

Indoor Pool, Indoor Gym/Basketball court

inprove parking lot at Lake Anne Increase space for exercise class such as HiLo & Tai Chi larger space for proforming arts.

Isn't a lot of class space

Too much open, unused space

It's just important in general for these spaces to be clean, current, and attractive, or the community won't use them.

Jewelry casting equipment

Just in general to keep maintaining, perhaps better outdoor lighting at night

just keep facilities fresh and technologically current

Just keep the facility clean

Just keep them modern and pleasant so we keep having nice neighbors.

Keep all up to date.

Keep Boston Properties out - they ruined the Town Center!

Keep both in tip-top cleanliness and always spruced-up to a high standard. Continue hiring friendly and professional staff.

keep from getting shabby

Keep it clean and fresh looking.

keep new/fresh

Keep safe and current for both

Keep the art studio and building as nice as it is.

keep them as nice as they are now!

Keep up to date

keep up with current technologies & equipment

keep clean

keep safe (no tripping hazards, etc.)

E3aLA- What updates or renovations would you like to see done to the Lake Ann
facility?
Lake Anne is too narrow, maybe have more things to do.
I would like to see more landscaping.
Lake Anne needs to expand space
Lake Anne Plaza, which is not the facility's responsibility, but the overall plaza is rather beaten.
Parking lot, especially.
large fitness room
larger classrooms, additional craft classes
larger clay facility
-Larger facilities for more classes
Larger facility - needs to be more than a "pocket facility" and needs a good catering kitchen.
Larger LA facility with a teen center or something that will be attractive and attract teens.
Lighting
Locker Rooms
Chorale Room
Lots.
Maintain - the rooms are very nice
maintain current; excellent upkeep
Maintenance
Maintenance
Make entrance larger, more welcoming - less of a hallway.
meeting room/classroom space
Meets needs. Replace items when broken.
Minor updates to fitness rooms - mirror, space
Modernize lake Anna area.
Modernize– see < (above)
modernize; keep fresh; renovate/invest
more area to socialize with classmates after classes like they do at HW
More attractive surroundings; modernization; high end resturants.
More classes in evening; more space in class.
more classrooms
More curses
Additional space
More events classes
more exhibition, performance, classroom space with more state of the art technology.
more large spaces for rental; better kitchen
More modern face lift
more parking
more parking
More parking or access
more restaurant

E3aLA- What updates or renovations would you like to see done to the Lake Ann
facility?
More space (I know it's limited)
More space for kids' classes
more space for the sculpture studio and students' work (separate from ceramics studio
student work)
More space, bigger classroom,
More variety of offerings
MPGrade building/space
N/A
N/A My answer above was general in that I believe community facilities should be kept up
N/A - not sure
N/A (never been there)
n/a too new
NA - Live outside
Need more spacetoo crowded
Parking is a program (problem) if another event is happening on your class date
Needs a freshen up
NEVER SEEN IT
New bathrooms
New expanded physical facility overdue
New paint; new carpet; bathrooms updated
no info
No more dues. No updates.
No opinion
No sure
non (except more parking!!)
Non-alchoholic space for people to drop in and chat, as they now do at resturants.
none
none at the moment
None at this time

E3aLA- What updates or renovations would you like to see done to the Lake Ann facility?
none needed
none to suggest. Just want to make sure it is a clean welcoming place.
not familiar with Lake Anne
Not familiar with Lake Anne facilitiy
Not site specific - Need additional indoor pools for Reston, for H.S.
not sure
not sure of what is needed
Not sure since I don't visit this facility
Not that familiar
not used
nothing different from current renovation
Nothing Specific
Nothing specific Staff is very aware and observant
nothing specific
continue to maintain the facility
Nothing specific, just regular maintenance
Offer senior programs
ok as is
Ok as is.
ore space for yoga
Out of date area
Community space is nice
More stuff for (pre teens)
overall modernization. Looks/feels dated
Parking
parking
parking
Parking
Parking can be an issue at Lake Anne.
Pasttime is seeing art displays
Please do it in walking distance for us. Great help if u do.
pottery wheel classes for kids
rarely go to that side of town
Registration System
rejuvenation overall

renovation	s; cleanliness (illegible)
Restrooms	
Revised lay	out to better reflect modern community spaces
	akefront property. Athestic.
	generally well suited for purposes. Definitely a maze!
routine ma	
safer childr	en's playground near community center (instead of concrete pyramid)
Same	
Same answ	ver as previous
Same as ab	
Security - n	nore lights outside, etc.
•	e for classes
security ne	ar facility
See C4 con	nment
Somewhat	important
Space for y	outh active classes: basketball, parkour, gymnastics, rock climbing
Space shou	Ild be expanded including time for events to be extended.
Spiffing up	the women's restroom would be nice. Bigger classrooms for drop-in fitness. Could
	por to the building for more space?
temp contr	ol
Temperatu	re Control, Sound System
The same a	as for Hunter Woods facility
There is no	t a significant facility at Lake Anne at all. Hah-hah.
There's a La	ake Anna Facility?
There's a La	ake Anne Facility?
Things/eve	nts/programs should be held there.! There should be a visible sign at the entrance.
uncertain	
unknown	
unsure; doi	n't use this facility – unfamiliar with it
update bat	hrooms, bound of events
Updated fit	tness space and updated studio space, equipment, and supplies for arts and crafts.
upkeep and	d as neeeded
Wash yoga	blankets & bolster covers
We used to	be able to rent small rooms there.
Well desigr	ned and supplied classroom
whatever is	s necessary
Works well	for what is there.
Would be r	nice if outdoor concerts (take-a-break) could be held on rainy days, but I don't
think that's	doable.
Would like	more available space

1. Return \$ to taxpayers or lower fees

2. rainy day fund

3. capital maintenance

a little of everything above (See listing)

a mixture

add game room, deck/outdoor space, add gym

Add more evening classes on various nights

All of the above!

Already said - indoor tennis/pickleball orfacility in N. Reston

Apply funds to maintenance (near-term and long-term.)

Ask less. RCC should return the rest

audio quality

Become self-funding as an independent, not for profit entity.

bias question. excess tax collections should be refunded and the tax rate lowered.

both #'a 1 and 2

build a centerpiece facility

build another additional facility

Close down - Return tax money

closely examine long-term fiscal investment

combination 1 & 2, add 2 new types of programs. Plus offer financial aid for select programs combine 1 & 3

Comedy

Consider diversifying ???? to the village centers e.g South lake

consider lowering tax

Create a performance/arts center similar to the Barns at Wolf Trapp

Create fund to maintain and better plan for upgrades

Cut features/programs and lower taxes.

Decrease my RCC tax burden! I think it's unfair that others who live in Reston but outside of the Tax District reap the benefits of my increased tax burden while I have to work more in order to afford to live here. I would propose to increase the size of the Tax District's boundaries if it is proposed to proceed with this new development.

boundaries if it is proposed to proceed with this new development.

determine exactly what the community needs/wants and provide it.

Do nothing

donate to local charities that help the homeless

Don't like (illegible) taxes even more. Resting already very expensive.

Don't raise taxes

Don't want STD#5 to go up.

Don't want to increase revenue- furious at disparity between condo prop taxes and commerical prop taxes. Compare taxes from 2009 to 2019 for tax map numbers a) 0172 07 000633 b) 0172 31 1625 or even RCC's at Lake Anne: c) 0172 31 1591A

ensure maintenance of facilities and staff well paid

Facility maintenance/upgrades

fill the everyday life in Reston with art. No need to continue it into buildings.

Gain funding from Fairfax County as other rec centers/facilites do without special district tax

get people/programs with a higher profile (which am assuming is more expensive) 2) create a nicer venue

give back to taxpayers

give to RA for another use

gym

Have all owners of property in Reston pay to support RCC

Have more than 1 or a larger venue for theater and musical entertainment

Have open market and music at Hunter Woods, Like Lake Ann does.

help low income students take classes

Hold. We are doing well.

I'm not sure ever heard of you guys

improve existing facilities

Improve maintenance of existing facilities, not add. Fees are already low enough.

Improve the quality of programs. In light of the many hundreds of dollars in taxes that my neighbors and I pay and our willingness to pay for tickets, the existing quality is unacceptable.

increase class sizes so more people can participate with fewer full-class barriers

Increase fitness room size

increase quality

Increase security

Increase the quality of programming with highly recognized performances/speakers

increased outreach/ads

invest in preserving open space

Just don't do anything stupid with the money.

Large performance venue

Leave it alone

low for Reston members, higher for non-reston

Lower costs to district 5 members for stage

lower rates

Lower RCC tax rate

Lower tax rate - In the 17 years we've lived here, the taxes have skyrocketed! In real dollars if not %.

Lower taxes so I don't have to pay for a community center that mainly focuses on families and seniors

lower taxes, do not expand the programs

Lower the tax rate

Lower the tax rate

Lower the Tax rate for residential properties

Lower the taxes!!

MAINTAIN TRAILS AND PATHS

Make sure there's money available to help lower income residents attend programming. I know you already do a great job of this!

Make the Indoor Pool bigger or add another Lap Pool

maybe update Center Stage

Modernize

NO

No increase

Offer basketball, parkour, gymnastics for youth

Offer free educational programs for underprivileged children during the school year

Partner with RA to gain overhead savings

preserve green space; limit development

programs with broad, very general appeal, not "art", "cultural", etc.

provide access to the less advantaged

quality better than quality

Rebate all resident owners

Rebate fund, back

Reduce and eliminate the tax.

Reduce assessment- return to homeowners

reduce cost

reduce rate!

Reduce Reston Association Annual Fees

Reduce swim pool fees

Reduce tax rate!

Reduce taxes

reduce taxes

Reduce taxes on property

Reduce the 4.7% tax rate. The small District Tax Rate should be canceled. It was never intended to be forever.

reduce the tax

Reduce the tax rate

Reduce the tax rate.

reduction in taxes

Refund the tax revenue to taxpayers

Return funds to tax payers

return the money

Rip off that Reston is penalized while giving to all other areas of NoVa

RTC Performing arts center!

Run on a fiduciary and sound financial basis

Same programming, more choices of schedule to avoid selling out too quickly.

Save and invest – program accordingly

save funds for maintenance

save some \$

space for teenagers to hang out without a charge

Stay out of our financials

stay the same

Stop over spending just because more money comes in — How about reducing taxes.

STOP TAKING TAX MONEY AND CLOSE DOWN or be sold.

Support most critical needs and also save some of the surplus for emergency or if revenue raised declines.

There should be statistics to support this from polls or community feedback.

Use money efficiently

We need other things; more roads, schools

E11_6_TEXT: RCC provides a fee waiver program to help people with limited economic means still participate in RCC programming. Qualifying for fee waiver status is based on income levels. Those participants pay a nominal fee to enroll or purchase tickets or passes. Qualified fee waiver patrons with children may enroll them in as many summer camp programs as desired (paying a nominal fee per offering). To what extent do you favor continuing this type of program to provide economic accessibility to RCC? "Depends (please specify)"

As long as ability to pay is thoroughly assessed

depends on the truthfulness and thoroughness of investigation of "limited economic means".

don't think that Reston is __ under any income restriction as the community is quite affluent. elderly perhaps

I probably am over the threshold but I am at my limit to spend more on programs - every program adds so I can only choose one, i.e. exercise. I only swim , but I would like to do other exercise classes, too.

If participants are citizens and who will be paying for it!

I'll support fee waiver for activities for children but not for for adults.

Illegal immigrants should not qualify.

income/property values should be much higher for (illegible)

Is oversight done on a regular basis so that we know that people who need this are getting it and others that can pay are doing so?

Is there a cap on the number of participants in this program?

Keeping balance with a certain percentage of available places reserved for nominal fee applicants.

Let"s just not get carried away with handouts. In moderation please.

Needs modified

Never space available for all the children who want summer camp programs so we are taxed anyway even if our grandchildren can't get in.

Often people abuse this program. Please abolish this so that they STOP bragging in the community for paying less or not paying at all.

on public assistance should get free RCC camp for working families.

on what other subsidies they receive from Fairfax County

on whether the RCC as an entity continues to operate. If so, all prices should be reduced to provide more equitable participation

Some residents take advantage by registering outsiders as family members

somewhat because I believe a better auditing of those applying needs to happen. I know people who take advantage and manipulate income to qualify.

The fee waiver is great and we are beneficiares as I was a furloughed government employee and was able to enroll my 3 children in 3 different camps for \$10 each! To me, that nominal fee is too low, its basically free. I would support raising it and/or having a sliding scale so that families such as ours might also benefit.

what are the details of the program? What is the limted access even? What is the nominal fee in actual dollars and cents hw can you support something you know nothing about???? where do they live?

Activities target y	oung and elderly - need more for middle (30's-40's)
activities we desi	re are never offered by RCC
Also just moved	heresettling into our routines.
	e for what they offer
Caring for elderly	/ husband
Chronic illness	
Condo is second	home - not here full time
Crime in RCC Are	a
Diagnosed with s	tage IV cancer
Don't care	
don't get out mu	ch, traffic is crazy
Don't know when	
Due to health	
everything we do	o is not in Reston
geared towards of	older people
Had a baby	
had a sick husba	nd
have been on a v	vaiting list
Have not made t	he effort to determine all offerings for those times that I might be available.
	on what's offered; wasn't comfortable with the one program I attended.
Haven't taken the	e time to read the catalogue
health	
hearing deficiend	y make attending difficult
I get the brochur	e, but mostly throw it away because it takes up space.
I live at Lake Ann	e Plaza; I provide the space RCC uses for festivals, as well as insurance, etc.
and staff and cle	an up!
I tend to stay nea	ar Lake Anne
I was living abroa	d
illness	
I'm a teacher and	l don't want to spend my time off with students/parents.
I'm in my early 5	Ds, not old enough for 55+ programs but too old/not interested in many of
the programs for	younger people
Interested in clas	ses, but I need one or two, not multiple (illegible) week commitments due to
travel.	
It feels like these	are for retired people.
language barrier	
Last time I signed	up, a woman questioned whether I was a Reston Assoc member + was
doing detective v	vork on internet to make this assertion. Creepy! Big Brother and lack of trust
-	nformation from RA. If RCC and Ra talked this would not have occurred.
	to lack of familiarity

C1c_11_TEXT: Why have you and/or your household not attended a class, workshop, or event at RCC or an RCC-sponsored event in the past 12 months? "Other"

Lots of overlap of facilities and programs offered already elsewhere in Reston. For example, Reston Association (RA) has aquatics, camps, tennis! So does the YMCA. Lots of gyms around. Wolftrap has shows and concerts. I just go to RCC to vote now. Used it when kids were young much more frequently.

moved out and moved in recently.

My interest flutuates

My youngest is autistic and no special programs for him.

Not a safe area

Not abel to get into the one(s) I wanted (filled too quickly)

not substantive

Old age - 94 years

Out of town for winter months

performances too much about culture vs simple entertainment

personal challenges prevent my attendance at this time

pool closed

pool is closed-no water classes

potential for crime

SCHEDULED SELF-DEFENSE CLASS ONCE BUT IT WAS CANCELLED

seems like info is reviewed long before event and I typically don't make plans very far out.

Tennis is my primary activity and you don't have

The RA offers plenty of programs (see their quarterly magazine)

This has been a down time for us, but look forward to getting more involved.

Too many performing arts are repeated year after year. Does RCC do an annual analysis of all programming and drop offerings that have little or no draw?

travel

Tried, but staff was not helpful

Wanted to take wood shop class but location + timing didn't work. Very inaccessable.

We enjoy programs when we go, just haven;t done so recently. Would like to attend more.

We plan to enroll child in Swimming lessons soon

Weather too hot, too cold, waiting outside

Working, and may activities for older people are in the day.

D2a_6_TEXT: Specifically, what kinds of programs or activities would you like to
participate in or attend more? "Other"
a good local grown farmers market
Adult education
Adults only (21+) pool day
Art show
Arts and craft
Basketball/Parkour for youth
Bicycle Club
Bicycle related activities, events, talks
Bride
Bring back bingo!
Coffeehouse nights
Community events
concerts
CPR, First Aid
Current affairs and modern technology.
Day time Stage performances
drop-in swim
drop-in swim
Earlier swimming
entertainment
fitness
Fitness
fitness
Fitness (Zumba, yoga)
Fitness facility
Fitness Programs
Fitness/swim
gallery exhibit
games; lego fair & displays
gym; group fitness
Health reason
Hobby related
Horseback Riding Lessons, Overnight cycle trips
How to use different spices class
If fitness rooms were added I would use them.
I'm open and I study program guides
Independent films
International based activities. such as dance, music etc
Kayak lessons
Kids related activities

D2a_6_TEXT: Specifically, what kinds of programs or activities would you like to participate in or attend more? "Other"
Language Learning
Leagues
lectures, arts, cooking,fitness
Live music
Local news and info
more art classes; Gardening/Photography
More social (illegible) for seniors (illegible) book club
more swimming
movies, health workshops
open lap swim
Open markets and music outside Hunter Woods
outdoor skills; hiking, survival
Over 55 classes not during the work day. Many of us are NOT retired!
Painting classes during the day
please see answer to c3 and c4
Pool
lood
Pool
poor
Programs that will promote minority artists & authors
real indoor pool for adult swimmin and masters swimming
shorter less costly day trips
Similar to Ida Lee Park Recreation Center/Leesburg
sports activities for seniors
sports/rec leagues for adults
Storytime for kids
swim
swim
swimming
swimming and concerts and events in Reston Town Center (Bazaars)
Things for my kids
Trips
Volunteering
waiting for pool to finish
Water-based fitness for the elderly
We have health club membership. Indoor tennis - water class maybe

D2a_6_TEXT: Specifically, what kinds of programs or activities would you like to participate in or attend more? "Other"

wide variety for older adults

Woodworking

Youth program

E4_11_TEXT- Which of the following types of art content do you or other members of your household like? "Something Else"
"Fun" not "art" or "cultural"
"Indie Art" - artometiz (not completely legible)
All would be fine.
American folk/jazz
Anything!
Architecture; Local Knowledge; current development event
Art history
author presentations
Ballet
band & dance
Bluegrass
Bluegrass music, rock, local and cheaper bands
Blues
Bring good comedians!
CHILDREN'S PERFORMANCES (SHOWS FOR KIDS)
Children's performances/shows/events
children's theater
children's theatre
Choral music
Choral music
Choral music, community theater
Civic input/organizing
classes related to history and politics of other countries; add'l lifelong learning events.
Classic movie night
Classic movies with real stories
country/western music
Culinary based events
cultural food fest
Dance
Daytime events
DON'T KNOW
Don't know
Don't support spending on a new facility
Don't use
dramas, musicals, art to support local talent
Dramas/plays/musicals
Feature films
Film w/ orchestra (little wolftrap)
Hard to answer this question
indoor concert venue

E4_11_TEXT- Which of the following types of art content do you or other members of
your household like? "Something Else"
international culinary events/activites
Interview of Indian directors and writers
Karaoke
kids entertainers
Live podcast events
Live theater
local art and street art
Local artists, theater or dance performance (?) groups
local musicians
Local School/ University Presentations
local talent show
more musicals (plays)
more programs by groups like Reston Community Players
Museums such as Smithsonian/historical photography
music: classical concerts
musical performances
Must be of very high quality.
Non political
None
none
None
none
None of the above
None. A new center is not (illegible).
Not interested in anything from Boston Properties. They're only going to screw things up like
they did with the Reston Town Center.
not interested, thank you!
Not really interested in this.
not sure
Orchestral performances, string quartets
Players and musicals
Plays
Plays
plays and concerts
Political lectures
popular music, classical music
Scene shop for theatre-? studio, classes in film production and editing, television studio
Scientific Lecture
Singing
Story District

E4_11_TEXT- Which of the following types of art content do you or other members of your household like? "Something Else"

street art

Street-Style performance

Talks from folks like Neil DeGrasse Tyson

Ted talks type of interview

Ukelele performances

F1_10_TEXT- What types of media do you use on a regular basis? "Something else"		
audio books		
blogs		
blogs		
Brochures and mailings sent to me		
Brochures at RCC		
Community fliers		
Del. Plan (illegible) Newsletters		
Don't use media regularly		
email		
e-mail		
email notifications		
e-mail notifications		
email updates		
flyers & brochures		
friends		
google		
internet search		
Internet Searches		
Internet, Condo bldg.		
internet/websites		
Kennedy Center membership		
Leisure/culture - whose?		
LinkedIn		
LinkedIn		
LinkedIn		
Magazines, direct mail		
Mail		
mail box		
meetup.com		
News website like Reston Patch		
Newspapers		
Patch		

F1_10_TEXT- What types of media do you use on a regular basis? "Something else"
PBS 22,26,32
podcast
Podcast
Podcasts
Podcasts, Emailed Newsletters
programs (illegible - maybe "repeated " or "reported") at meetings
RCC brochure
RCC Catalogue
Reddit
Reston Community Ctr Program Guides
Searching on line
Signage and the various publications from Reston itself
Signs in Reston town center/lake Anne
Sirius XM Satellite radio
Snapchat for News
specifically "Next Door" from above*
Streaming music / podcasts
suprised survey oesn't ask about YOUTUBE, Bitchute; Minos.com, GAB.ai, etc. SHORTWAVE
U. S. mail
various computer generated programs
Whatever I can find
word of mouth
word of mouth
word of mouth from my neighbors and friends.
Word of mouth, RCC publications
YOUTUBE

F2_6_TEXT- Which of the following local broadcast TV stations do you regularly watch?
"TV Station not listed"
10N
20-3
22, 24, 26, 32, 50
240 Net Flex
26, WETA, PBS
26.1; 26.2
7.3 WJLA CMT; Grit 14.3; 20.2 movies, 20.3 HErOS, 22.1 MPT; 24.4 NHK, 26.1 WETA, 26.4 WETA,
44.2 XITOS, 49.1 MBC. 66.1 ION
A+E, Fox, CNN, TBS, TNT, Food, Comedy, ESPN
Asian T.V., Indian
BBC
BBC News; PBS News
BRAVO; CNN; E!; HBO
cable
cable news
ch. 22 and 26
ch. 26, ch. 50
channel 26 PBS
Channel 26, PBS
channel 8
CNBC
CNN
CNN - MSNBC
CNN (occasional); MSNBC
CNN, MSNBC

F2_6_TEXT- Which of the following local broadcast TV stations do you regular	ly watch?
"TV Station not listed" CNN, MSNBC	
CNN, MSNBC	
CNN, PBS	
CNN/Washington Post Online	
CNN; CNBC	
CNN; MSNBC	
CNN; MSNBC	
CNN; WETA	
CSPAN, CNN, MSNBC	
Discovery, HGTV, TNT, Travel channel	
DO?? (illegible), BBC	
ESPN; MASN; NAT GEO; DISCOVERY	
Food network	
Fox network-promotes Pres Trump	
Fox News	
Fox News	
Fox News	
FOX news/One American News	
Hallmark Channel	
Hallmark, TCM, Food (?)	
HGTV	
HGTV, TLC, Discovery, DIY	
Hulu, Netflix, Amazon Prime, HGTV	
international news	
ION	
Just PBS	
MASN	
MASN - Sports	
MASN & MASN2	
ME TV	
MLB	
MNBC	
MPT	
MPT BBC	
MSMBC	
MSNBC	
MSNBC	
MSNBC	

F2_6_TEXT- Which of the following local broadcast TV stations do you regularly watch? "TV Station not listed"	
MSNBC	
MSNBC, BBC World News	
MSNBC, CNN	
MSNBC, CNN	
MSNBC, CNN	
MSNBC, CNN, HGTV	
MSNBC/CNN/PBS	
MSNBC; CNN; BBC	
MSNBC; CNN; PBS; NPR	
MSNBC; PBS	
none	
NPR/PBS	
NVCC / GMU / FX16	
PBS	

F2_6_TEXT- Which of the following local broadcast TV stations do you regularly v	watch?
'TV Station not listed"	
PBS	
PBS 22-26-32-474	
PBS - 26	
PBS - 26, 22, 32, 265	
PBS - Ch. 26	
PBS - WETA	
PBS 22	
PBS 22, 26, 32	
PBS 22, 26, 32	
PBS 22, 26, 32, 38, 51, 52, 50, 53	
PBS 26	
PBS 26	
PBS 26, 22, 32	
PBS BBC	
PBS CH 26	
PBS Channels 26 & 22	
PBS Station	
PBS WETA 26 on 22	
PBS, Channels 22 & 26	
PBS, Discovery, History	
PBS, Golf Channel, NHK	
PBS, Tennis and sports, British mysteries	
PBS, WETA, NAT GEO, CW, MSNBC, HISTORY, ETC	
PBS,HBO, SHOWTIME, TMC	
PBS; 26; 32; 22	
PBS; WETA	
PBS-26	
Public TV	
Rarely watch - depends on time of programming	
Talk BB	
Felemundo, national geographic	
JSA	

F2_6_TEXT- Which of the following local broadcast TV stations do you regularly watch? "TV Station not listed"	
USA	
Varies	
various cable stations	
WDVM	
WETA	
WETA - BBC	
WETA (PBS)	
WETA (PBS)	
WETA 20	
WETA 25	
WETA 26	
WETA 26	
WETA 26	
WETA 526	
WETA MSNBC CNN	
WETA PBS	
WETA streaming	
WETA WHUT ION ME TV COZI TV ANT TV	
WETA, MPT	
WETA, MPT	
WETA, MPT	
WETA, WETA UK	
WETA, WMPT	
WETA, WMPT	
WETA/PBS	
WETA/PBS stations	

F2_6_TEXT- Which of the following local broadcast TV stations do you regularly watch?"TV Station not listed"WETA-26WETA-26; WETA-UK 474WETA-PBSWETA-Public TelevisionWPFW 89.3

F3_10_TEXT- Which of the following local news outlets and magazines (online or in print) do you regularly read? "Local news outlets/magazines not listed" blogs Bloomberg Businessweek; Scientific American; Smithsonian Magazine; AARP; National Geographic Dulles Moms or something like that - it compiles a list for what's happening in the area. Golden Gazette Golden Gazette Google local news Greater Greater Washington N.Y. Times, Post, Arel Daily News No. Va. Magazine Northern Virginia Magazine Northern Virginia Magazine NPR online news channels and news organizations Patch online Post **RA Newsletter RA Weekly Newsletter Reston Assoc Quarterly Pub** Reston Community Center Seasonal Guide **Reston Community course offerings Reston Times Reston Times?** Restonian blog Restonian.org The Restonian The Washington Post There is a daily online news feature that I regularly open, but I don't remember the name. Probably one of the above. Tyson Reston Lifestyles Washington Times Washington Times Washington Times (why not listed here?!) Washingtonian Washingtonian Washingtonian magazine Washingtonian; Northern VA Magazine WETS 91.9; WTOP 103.5; Reston Community Center Quarterly Review Whatever I can find WTOP

F3_10_TEXT- Which of the following local news outlets and magazines (online or in print) do you regularly read? "Local news outlets/magazines not listed" WTOP

WTOP online

WTOP radio

F4_12_TEXT- When you listen to local radio stations (including via satellite radio), which of the following stations do you typically listen to? "Radio stations not listed"
(illegible) Satellite radio - classical
101
101.0 ;101.9
101.1
101.1
101.1
101.1
101.1
101.1
101.1
101.1
101.1
101.1
101.1 92.5
101.1 (DC 101)
101.1 WWDC
101.1, 106.5
101.1, 107.3, 99.1
104.1
104.7 (the Drive)
105.1 (WAVA), 91.9 (WGTS)
105.1 (WAVA); 91.9 (WQTS)
106.7, 100.3, 99.9
107.3
107.3 91.9
107.3, 101.1
107.3. 97.1. 101.9(Baltimore)
107.3; 91.9
107.7
162.9
89.3
89.3 WPBF, 96.3 WHUR
89.3 WPFW
89.3 WPFW
90.1
90.1 CSPAN
90.1 WBJC
90.1; CSPAN
91.5
91.5

F4_12_TEXT- When you listen to local radio stations (including via satellite radio), which
of the following stations do you typically listen to? "Radio stations not listed"
91.9
91.9
91.9
91.9
91.9
91.9 (religious station)
91.9 (WGTS)
91.9 , 105
91.9, 104.1
91.9, 107.3,
91.9; 74 1160/1260
91.9WGTS
92.5
92.5 WINC
92.5; 101.1
92.5; 97.1; 102.7; 101.5
93.9
96.5 Radio adventista
960 AM. 630 AM
97.1
97.1
97.1
97.1
97.1
97.1
97.1
97.1
97.1
97.1
97.1
97.1 WASH
97.1,101.3, 101.1 (Elliot in the morning)
9701. 92.5
99.1
99.1
99.1
99.1
99.1, 107.5
99.1, 91.9
99.1; Bloomberg Radio

F4_12_TEXT- When you listen to local radio stations (including via satellite radio), which
of the following stations do you typically listen to? "Radio stations not listed"
any radio with nice music
BBC WORLD
Bloomberg
Bloomberg 99.1
Classical Baltimore
CNN
CSPAN (90.1) 91.9; 107.3 (Christian Rock); 92.5 (POP)
CSPAN radio
C-SPAN Radio
DC 101
DC 101, 101.1
DC 101, 92.5 (W/NC)
DC 101, 97.9
DC 101.1
DC 101.1
DC lol
DC101
DC101, 102.3
ESPN - 980 AM
ESPN 980
Family Radio
Mostly listen to satelitte/SPA Channel/Coffee Hse/News/sports Programs
NGTS 91.9; WAVA 105.1; WPRS 104.1
None
NPR
NPR
NPR
NPR
salillite (maybe means satellite, although not a station iv)
Satellite - Broadway NPR Now, 60's, 90's
Satellite- 80s, 90s, 1st Wave, Hair Nation
Satellite Sirius XM
Serious XM stations
Siris xm
SIRIUS
SIRIUS

F4_12_TEXT- When you listen to local radio stations (including via satellite radio), which of the following stations do you typically listen to? "Radio stations not listed"

Sirius
Sirius 16 66
Sirius Bluegrass Junction
Sirius radio
Sirius Satellite, Fox News
Sirius XM
Sirius XM
Sirius XM
Sirius XM 36
Sirius XM channels
Sirius XM Radio; music channels
Sirius XM weather/traffic for DC
Sirius: classical-Opera-MSNBC
SiriusXm, DC101
WAMLL
WASH 97.1
WASH 97.1 during holiday
WASH FM
WASH FM 97.1
WASH-FM (97.1)
WAVA (iv note that's 105.1 fm)
WBJC
WBJC
WBJC (Baltimore)
WBJZ Baltimore
WCSP FM -CSPAN
WETA/ PBS podcasts
WGTS
WGTS
WGTS
WGTS 91.9
WHOR MAGIC
WHUR
WHUR(HOWARD UNIV)
WHUR, WKYS, Classical Music Stations
WMMJ

F4_12_TEXT- When you listen to local radio stations (including via satellite radio), which
of the following stations do you typically listen to? "Radio stations not listed"WNYC - FMWPFWWPFWWPFWWPFW; 89.3WWDC (DC 101.1)XMXM SatelliteXM SIRIUSXMSirius, MSNBC, CNN, Broadway

F5_14_TEXT- How do you find out about RCC programs and activities? "Other"
A local (illegible word) compilation email.
apartment events calendar
Bulletin boards in the building I live in.
Catalogue
Fellowship Square
Google Internet Search
Google search when I"m interested or have free time.
I come to R.C.C.
I get mailed but I don't read them
I read the magazines and program guides too late :(
I would search online
I'm on the Plaza near RCC- 50 yards away. Plus attend to condo commericial member
meetings. RCC is a commercial tenant here.
in person
In person "p/r"osters
Junk mail
Next Door
Next door
OLLI
only when I look for something
onsite visits
Patch
Preschool
RCC is about 30 meters nearby us.
RCC Program Guide
Reston Connection
Reston Magazine
Searching Reston activities on Google
signs around town
Signs in RTC or lake Anne
U. S. mail items
Walk/driving around, special emails
We stop over at RCC occasionally and check.
word of mouth
Word of mouth

F6_10_TEXT- Outside of RCC programs, how do you find out about leisure-time activity
options generally? "Other"
ACC/Ladan County Public School Programs
ads
Any mailers coming to home
better and clearer branding of RCC programs and events
Brochure and mailings about programs of interest
Church bulletin
Direct mail from theaters
Dulles moms website
Dullesmoms blog
Facebook
Facebook souls be easiest
Flyer from RCC
flyers & brochures
flyers/mag in mail/e-mail
Friends or on email (illegible)
Goldstar
Google
google search for "things to do Reston"
hardcopy mailed brochures
I look for what I'm interested in such as jewelry classes, flamenco classes, indoor skydiving.
I search them out.
Join animal, wildlife, environmental orgs
Kennedy Center/ Shakespeare Theater mailings; mailings from other groups
library
Life time fitness
LOCAL MAGAZINE/PRINT RECEIVED VIA MAIL
Mailers
Mailers
Mailers; Flyers; Postings on Boards
mailings
Mailings
mailings from Wolf Trap, Kennedy Center et al.
meetings
Meetup
Memberships/subscriptions - Arena Stage, Phillips Gallery, Kennedy Center
Neighbors
New York Times, Washington Post
Notice when driving by an event or see sign advertisements days before event
offerings mailed seasonally
Organization Mailings/Schedules

F6_10_TEXT- Outside of RCC programs, how do you find out about leisure-time activity options generally? "Other"
Osher Lifelong Learning Inst. (OLLI)
People
Post
Posters on public transit
Printed mailers
Program Guide magazine or book.
RCC Camp Expo
Reston Association Website
Reston magazine
Reston Magazine
Reston Town Center newsletter, Patch, Reston Now
Same as F5
Season subscription to Kennedy Center, Shakespeare Theater, Hylton Center
Washington Mag
Washington Post
Washington Post
Washington Post
Washington Post

G4_3_TEXT- Do you own your home or rent it? "Other"	
Condominium	
no	
Rent in Reston, But own elsewhere	
rent in Reston, home elsewhere in Virginia(illegible) in RTC	
Rent to own	
Roommate owns	
Trustee	

G8_9_TEXT- Which of the following [work statuses] best describes you? "Other"

Cancer Survivor

Caring for grandchildren

currently off contract

housewife

medical leave

Part time work on and off

Retired but looking to work

retired from first job now school bus driver.

Retired; do part-time volunteer work

semi retired self employed

Volunteer

volunteer half-time in Reston

G8a_4_TEXT- Is your job located in Reston? "Other"
All over the US and some in Middle East
Border of Reston/Herndon
Clients throughout DC area
Consultant that works from Reston
Fairfax cnty
HERNDON
Herndon
I both telecommute and drive to the office
In Reston for 1 year then job moved to McLean
In Reston, I not
it was not in Reston, but I could telecommute often
my client are all over the metro area
None of the above
Northern VA
part-time in Reston; part-time in Gaithersburg
Sterling
telecommute 50%
telecommute/work in Ashburn
Work out of house
yes, but work at client's site

Afrikaansand SpanishArabicArabicArabicChinaChineseChin	G11a – What language is primarily spoken in your household?
ArabicArabicArabicArabicArabicChinaChineseChineseChineseChineseChineseChineseChineseChineseChineseChineseChineseChineseChineseChineseChineseChineseChineseChineseChinese and EnglishChinese and EnglishChinese and EnglishChinese languageDarishEspanishFarsiFrench and ArmenianGermanHebrewHindiHindi (national language of India)KoreanKrioMalayalamMarathi (Indian language)persian (Farsi)Portuguese as wellRomanianRussian/SpanishRussian/SpanishRussian/SpanishRussian/SpanishRussian/SpanishRussian/SpanishRussian/SpanishRussian/SpanishRussian/SpanishRussian/SpanishRussian/SpanishRussian/SpanishRussian/Spanish	
Arabic Arabic China Chinese Semain Ferch French	and Spanish
Arabic China Chinese Sepanish French and Armenian	Arabic
ChinaChineseChineseChineseChineseChineseChineseChineseChineseChineseChineseChineseChinese and EnglishChinese and EnglishEspanishFrench	Arabic
ChineseChineseChineseChineseChineseChineseChineseChinesechinesechinesechinese and EnglishChinese and EnglishEspanishFenchFrenchFrenchFrench and ArmenianGermanHebrewHindiHindi (national language of India)KoreanKrioKrioMarathi (Indian language)persian (Farsi)PolishPortuguese as wellRomanianRussianRussianRussianRussianRussianRussianRussianRussianRussian/Ukranian	Arabic
ChineseChineseChineseChineseChineseChinesechinesechineseChinese and EnglishChinese and EnglishFrenchFarsiFrench and ArmenianGermanHebrewHindiHindi (national language of India)KoreanKrioKrioMalayalamMatayalamMarathi (Indian language)persian (Farsi)PolishPortuguese as wellRomanianRussian/SpanishRussian/SpanishRussian/SpanishRussian/Ukranian	China
ChineseChineseChineseChinesechinesechineseChinese and EnglishChinese and EnglishFransiFranchFrenchFrench and ArmenianGermanHebrewHindi (national language of India)KoreanKrioMalayalamMatathi (Indian language)persian (Farsi)PolishPortuguese as wellRomanianRussianRussianRussianRussian/SpanishRussian/SpanishRussian/Ukranian	Chinese
Chinese Chinese Chinese Chinese Chinese Chinese Chinese Chinese Chinese and English Espanish Espanish Farsi Franch French French French French Hindi Hindi (national language of India) Korean Krio Krio Malayalam Marathi (Indian language) persian (Farsi) Portuguese as well Romanian Russian Russian/Ukranian	Chinese
Chinese and English Chinese and English Chinese language Danish Espanish Farsi Espanish Farsi Finnish French French and Armenian German Hebrew Hindi (national language of India) Korean Krio Krio Malayalam Marathi (Indian language) persian (Farsi) Poltish Portuguese as well Romanian Russian Rus	Chinese
Chinese chinese chinese Chinese and English Chinese and English Chinese and English Chinese language Danish Espanish Farsi Farsi Finnish French French French and Armenian German Hebrew Hindi (national language of India) Korean Krio Krio Malayalam Marathi (Indian language) persian (Farsi) Polish Portuguese as well Romanian Russian Ru	Chinese
chinesechineseChinese and EnglishChinese languageDanishEspanishFarsiFinnishFrenchFrench and ArmenianGermanHebrewHindiHindi (national language of India)KoreanKrioKrioMalayalamMarathi (Indian language)persian (Farsi)PolishPortuguese as wellRussianRussianRussianRussianRussian/SpanishRussian/SpanishRussian/Ukranian	Chinese
chineseChinese and EnglishChinese languageDanishEspanishFarsiFinnishFrenchFrench and ArmenianGermanHebrewHindiHindi (national language of India)KoreanKrioMalayalamMarathi (Indian language)persian (Farsi)PolishPortuguese as wellRussianRussianRussianRussianRussian/SpanishRussian/Ukranian	Chinese
Chinese and English Chinese language Danish Espanish Farsi Finnish French French and Armenian German Hebrew Hindi (national language of India) Korean Krio Krio Malayalam Marathi (Indian language) persian (Farsi) Polish Portuguese as well Romanian Russian Russian	chinese
Chinese languageDanishEspanishFarsiFinnishFrenchFrench and ArmenianGermanHebrewHindiHindi (national language of India)KoreanKrioMalayalamMarathi (Indian language)persian (Farsi)PoltshPoltshRomanianRussianRussian/SpanishRussian/UkranianRussian/Ukranian	chinese
Chinese languageDanishEspanishFarsiFinnishFrenchFrench and ArmenianGermanHebrewHindiHindi (national language of India)KoreanKrioMalayalamMarathi (Indian language)persian (Farsi)PolishPolishRomanianRussianRussianRussian/UkranianRussian/Ukranian	Chinese and English
DanishEspanishEspanishFarsiFinnishFrenchFrench and ArmenianGermanHebrewHindi (national language of India)KoreanKrioKrioMalayalamMarathi (Indian language)persian (Farsi)PolishPolishRomanianRussianRussianRussian/UkranianRussian/Ukranian	
FarsiFinnishFrenchFrench and ArmenianGermanHebrewHindiHindi (national language of India)KoreanKrioMalayalamMarathi (Indian language)persian (Farsi)Portuguese as wellRomanianRussianRussianRussian/UkranianRussian/Ukranian	
FarsiFinnishFrenchFrench and ArmenianGermanHebrewHindiHindi (national language of India)KoreanKrioMalayalamMarathi (Indian language)persian (Farsi)Portuguese as wellRomanianRussianRussianRussian/UkranianRussian/Ukranian	Espanish
FrenchFrench and ArmenianGermanHebrewHindiHindi (national language of India)KoreanKrioKrioMalayalamMarathi (Indian language)persian (Farsi)PolishPortuguese as wellRomanianRussianRussianRussianRussianRussian/SpanishRussian/Ukranian	
French and ArmenianGermanHebrewHindiHindi (national language of India)KoreanKrioKrioMalayalamMarathi (Indian language)persian (Farsi)PolishPortuguese as wellRomanianRussianRussianRussianRussian/SpanishRussian/Ukranian	Finnish
GermanHebrewHindiHindi (national language of India)KoreanKrioKrioMalayalamMarathi (Indian language)persian (Farsi)PolishPortuguese as wellRomanianRussianRussianRussianRussian/SpanishRussian/Ukranian	French
HebrewHindiHindi (national language of India)KoreanKrioKrioMalayalamMarathi (Indian language)persian (Farsi)PolishPortuguese as wellRomanianRussianRussianRussianRussian/SpanishRussian/Ukranian	French and Armenian
HindiHindi (national language of India)KoreanKrioKrioMalayalamMarathi (Indian language)persian (Farsi)PolishPortuguese as wellRomanianRussianRussianRussianRussianRussian/SpanishRussian/Ukranian	German
Hindi (national language of India)KoreanKrioKrioMalayalamMarathi (Indian language)persian (Farsi)PolishPortuguese as wellRomanianRussianRussianRussianRussianRussianRussian/SpanishRussian/Ukranian	Hebrew
KoreanKrioKrioMalayalamMarathi (Indian language)persian (Farsi)PolishPortuguese as wellRomanianRussianRussianRussianRussianRussianRussian/SpanishRussian/Ukranian	Hindi
KoreanKrioKrioMalayalamMarathi (Indian language)persian (Farsi)PolishPortuguese as wellRomanianRussianRussianRussianRussianRussianRussian/SpanishRussian/Ukranian	Hindi (national language of India)
KrioMalayalamMarathi (Indian language)persian (Farsi)PolishPortuguese as wellRomanianRussianRussianRussianRussianRussianRussian/SpanishRussian/Ukranian	
MalayalamMarathi (Indian language)persian (Farsi)PolishPortuguese as wellRomanianRussianRussianRussianRussianRussianRussian/SpanishRussian/Ukranian	Krio
Marathi (Indian language) persian (Farsi) Polish Portuguese as well Romanian Russian Russian Russian Russian Russian/Spanish Russian/Ukranian	Krio
Marathi (Indian language) persian (Farsi) Polish Portuguese as well Romanian Russian Russian Russian Russian Russian/Spanish Russian/Ukranian	Malayalam
persian (Farsi) Polish Portuguese as well Romanian Russian Russian Russian Russian/Spanish Russian/Ukranian	
Portuguese as well Romanian Russian Russian Russian Russian/Spanish Russian/Ukranian	
RomanianRussianRussianRussianRussian/SpanishRussian/Ukranian	Polish
RomanianRussianRussianRussianRussian/SpanishRussian/Ukranian	Portuguese as well
Russian Russian Russian/Spanish Russian/Ukranian	
Russian Russian Russian/Spanish Russian/Ukranian	Russian
Russian/Spanish Russian/Ukranian	Russian
Russian/Spanish Russian/Ukranian	
Russian/Ukranian	
	Spanish

Spanish
Spanish
panish
agalog, Ilocano
JRDU
Jrdu
/ietnamese
Ve speak Spanish as well

"Category not listed"
African
African American + Latin
African-Asian
American (US)
Brazilian
European American
European American
Filipino, chinese
Hispanic
hispanic
Human
human
Human
I DON'T
Irish
Italian "Latin"
Latin
mixed
mixture of several ethnic groups
two or more races
We are all God's children
West Indies - mixed

G13_7_TEXT- With which of the following racial or ethnic categories do you identify?

Appendix G:

Non-probability Open-ended Responses

The open-ended responses have had identifying information redacted to protect the privacy of respondents and RCC personnel. Otherwise, responses have been left untouched, with the respondent's original spelling, grammar, capitalization, and spacing retained.

CSR thematically coded the open-ended responses for all questions that contained a text response. When the same open-ended response was reported by multiple respondents to a given question, a new category was created to capture that repeated answer. For questions C1c, E4, E10, F1, F2, F3, F4, and F6, additional categories were added and can be viewed in the frequency tables and cross-tabulations found in Appendices A and B. The results of the thematic coding of questions C3, C4, D2c, E3aHW, and E3aLA are discussed in the narrative report.

C3- From the list of programs in the previous question (C2), and/or specific examples
from Table 1 on the insert, please list the programs you consider the most relevant to
you and your household.
+55 Gentle Yoga at 10:30, Monday & Wednesday, for many years
1. lifelong learning; 2. Trips and Tours.
1. Rental of space for Reston individuals, organizations (not available for commercial use
2. Community events
3. Professional touring artist series at the CenterStage
4. Water-based fitness offerings
5. Youth/teen
6. Lifelong learning
All of them that were checked off.
All of them. The programs offered by RCC are so diverse and of such a high quality it's
extremely difficult to choose a program.
Aqua Fitness, Reston Chorale
Aquatic fitness, lifelong learning, touring artist series
Aquatics
Aquatics
Aquatics - deep water aerobics
Aquatics all, performing artists, adult classes, tours and hobby classes.
aquatics and exercise classes
space rental
Aquatics classes for fitness, touring artist series and trips and tours
Aquatics programs of all sorts and CenterStage productions
Aquatics, Concerts and Educational programs
aquatics, lifelong learning
Aquatics, Reston Soundstage performances, summer camps, art, wellness, workshops of
different genres
Art
Art
art and fitness for seniors
Art classes at Lake Anne RCC. Swimming at Hunter Woods RCC. Multicultural festival. Yoga
classes.
art classes like stained glass making, woodshop, pottery, and mosaics
Art classes
Trips
Performances
Art classes, center stage, concerts off site, community events
Art classes, drop in events (Bookends)
art classes, exercise classes, trips, CenterStage, partnered programs
Art classes, fitness, performances, trips
art ed; comm. events, life long learning, trips and tours
art education

you and your nousehold.
Art education, drop-in swim, community events
art events, trips and tours, lifelong learning
Art programs and educational discussions
Art session for the family.
Art theater lectures lifelong learners
Art, woodworking, travel
Artist Series
Artist series
Artist series at Center Stage
Artist series, community events
Artist Series, Reston Players at CenterStage
Artistic programs, Girl Scout programs & space rental
Arts
Arts
Arts
Arts
Arts & education
Community events
Collaboration and outreach
Arts and community chorus programs
Arts and crafts
Arts and entertainment
Arts and Fitness/Swim
Arts classes
Arts education
Arts education and continuing education
Arts education and water-based fitness
arts education classes, reston chorale
Arts Education, Community Events, Outdoor Summer Concert Series, Center Stage, Lifelong
Learning,Olli
Arts education, Community events, Professional touring artist series at the CenterStage,
Lifelong learning, Land-based fitness/wellness,
Arts Education, FitnessRoom
Arts education, land-based fitness/wellness, trips and tours, CenterStage

Arts education, land-based fitness/wellness, trips and tours, CenterStage

Arts education, lifelong learning, center stage, trips and tours

Arts Education, Trips, Rental Space,

arts education; community events

Arts programs

Arts programs - both shows and instruction. Also interested in fitness programs, but haven't them advantage much.

Arts, community programs, drop in swim

Arts, community, lifelong learning, tours

Arts, fitness

arts, fitness, lifelong learning

Arts, kids programs, food festivals

Arts, Reston Community Players, swimming

Arts, sports, programs for kids

arts. lifelong learning, community activities

At present time, trips & tours, &/fitness/swim

Bookends, exercise classes, Touring Artists, lifelong learning, tripd and tours

bridge, fitness

camps

camps and swimming

Camps for spring break and summer

Can't think of any

Center Stage

Center stage and aquatics

Center Stage and swimming

Center stage events

Center Stage programs

Center stage

Trips and tours

Art classes, etc.

Center Stage, Acquatics, Trips

Center Stage, Festivals, Land-based fitness, concerts in different places around the community Center Stage, plays RCP, RCOrchestra, Recitals, Classes, Mosaics, Art. MLK

center stage, pool

Center Stage, public/civic info sessions

Center Stage, Take a Break Concerts, & any outside events at Lake Anne

Center stage; community events; water-based fitness

Center Stager; Lifelong learning; Fitness/Wellness

CenterStage

Centerstage

Centerstage performances

CenterStage, Woodshop, displayed arts and crafts, trips and tours

Ceramic studio, outdoor concert series, multi-cultural festival, Center Stage

ceramics studio, visual arts classes

Chess club

Chess Club, French Conversation, Community Orchestra

CHild activities, sports, child programs

Child swimming classes, comedians, plays/local theater. Unfortunately, I see many of the offerings being for a very niche artsy category of people... less appealing to the general population of Reston.

Children & adult programming

children related programming/swim

Children/youth activities and camps (summer and spring break), family trips to beach / other destinations, educational classes

Children's activities, swim lessons

Choir and theater

Class

Classes

Classes and community events

Comm. events, swimming pool, arts education.

Community Center and Reston Association

programs and trips.

Community events

Community Events

community events

Community Events

Community events

Community events

Community Events community events community events Community Events

community events

community events

Community events community events

Community events

COMMUNITY EVENTS CLASSES OR PROGRAMS FOR 55PLUS

C3- From the list of programs in the previous question (C2), and/or specific examp	
from Table 1 on the insert, please list the programs you consider the most relevant	
you and your household.	
Community events	
Arts education	
Community events and lifelong learning.	
community events and swimming	
Community events	
Art's education	
Rental space	
community events, artist series, lifetime learning	
community events, arts education, professional touring artist series	
community events, Center Stage, Life-long Learning	
Community events, drop in swim, Professional touring artist series at Center Stage, lifelo	ng
earning, partnered outreach programs	-
Community events, fitness/wellness programs, touring artist series	
Community events, lifelong learning, events we can bring grandchildren to	
Community events, Lifelong learning, Pro touring artists	
Community events, lifelong learning, trips and tours and land based fitness.	
Community Events, Professional Touring artist, and rental of space	
Community events, water fitness	
Community events, Youth/teen	
Community Events; Lifelong Learning	
Community talks, Center Stage, Adult learning, Crafts, Trips	
Concerts, arts, community events	
Concerts, festivals, lectures, art lessons	
concerts, lectures	
Concerts, lifelong learning	
Concerts, theater	
Concerts,plays,water aerobics,trips,tours,everything!	
Continued learning classes	
Continuing education for adults: arts, crafts, language, cooking, other life-enhancement	style
classes.	-
Covert and theatre series	
Creative Hands Ceamics and exercise optional classes.	
Cultural events and performances. Lifelong learning events.hi	
Cultural, Artist Touring, Rental Space	
Current events	
Current events	
Yoga	
Currently, only occasionally attend community events. When I retire, I may try arts/craft	s,
educational, or fitness classes.	
Drop in and learn to swim potentially	

Drop in swim

Drop in swim Drop in swim, fitness

drop in swimming, music concerts, children's art activities

Drop-in Swim

drop-in swim

Drop-in swim

Drop-in swim, learn-to-swim lessons, youth/teen

Drop-in swimming

Drop-in swimming

Drop-in swimming and community events/theater shows. With two young kids, we would be interested in classes/arts education but have not found the information easy to find/navigate.

educational and arts

Enrichment classes

entertainment

Entertainment, shows

Educational events, speakers

Events, arts education, performing arts

Exercis - Fitness - Trips - Tours

exercise and community related

exercise and wellness classes, arts programs/concerts

Exercise classes, shows and trips.

Exercise, community meetings, art programs, things of interest to seniors.

Exercise, lectures

Exercise, music and educational events, festivals, swimming

Family activity

Festivals are great!

Festivals, performing arts programs

Field trips, fitness classes

films and performances

Fitness and art.

Fitness and touring artist series

Fitness and trips/tours

Fitness and Wellness

Trips and Tours

Professional Touring Artist series

Fitness and wellness classes (particularly yoga), language classes, and in the future, other lifelong learning programs (in addition to language classes) and trips/tours.

C3- From the list of programs in the previous question (C2), and/or specific examples
from Table 1 on the insert, please list the programs you consider the most relevant to
you and your household.
Fitness and wellness
Art classes
Performing arts
fitness classes
Fitness classes and performing arts programs
Fitness classes during the day, classes for kids that are shorter or one time classes
Fitness classes like Fitness Fusion and deep water aerobics
fitness classes, lectures and musical events (lifelong learning and touring artists), community
theatre shows, swimming
Fitness classes, OLLI, trips, drop in classes
Fitness performance entertainment and technology
Fitness programming
Fitness programs
Fitness programs, learning programs (social security informational programs) & community
events
Fitness
Community events
Fitness
Pottery
Center Stage
fitness, arts ed, cultural events (touring artist series, plays)
Fitness, arts education
Fitness, centerstage, swim
fitness, community events, CenterStage
Fitness, lifelong learning, artist series
Fitness, senior trips,concerts
Fitness/ wellness and youth/teen programs
Fitness/Wellness
Fitness/Wellness
Fitness/Wellness and Community Events
Fitness/wellness, enrichment
Fitness/wellness-land based. Community events.
Foreign language and arts.
French, swimming, live theatre
From an organization perspective, I would say the collaboration piece, and using space
Drive;Craft, Social, Enrichment classes, workshops and events; OLLI classes; Learning programs;
Trip and tours

Gallery exhibits;

visual arts classes, ceramics studio, Outdoor summer concert series

Sunday Art in the

Park with Shenandoah Conservatory); Reston

Multicultural Festival; Reston Dr. Martin

Luther King Jr. Celebration; Thanksgiving

Food Drive, Craft, Social, Enrichment classes, workshops

and events

Harvest impact ministries international

health and wellness

Holiday Events, Kids Programs or Classes

Horse trading 101

I am interested in good programs at Center Stage. I do not believe that RCC brings high quality shows here.

I currently sing with the Reston Chorale. When my kids are a little older, I'm interested in participating in some of the activities for children.

I don't have any specific example. I think the RCC staff does a great job of selecting programs

I have participated in lifelong learning programs. I do like the day trips into DC.

I like to attend participating artists programs, the lifelong learning, and one fitness class, perhaps more later. Also the chorale.

I love the classes!!

I think all the over 55 programs will be important in a couple years when I am in that age range. My son is now 24 and out of the house but he enrolled in all age related programs from 5 - 16 years of age. RCC was the biggest bright spot in raising our son in Reston.

in the future, probably performances and activities for 60 and over

Indoor swim in the winter months, LOVE the kids dance lessons and LARK art programs both at Colts Neck and Lake Anne.

Kids activities and fitness

Kids programs

Kids swim and activities, fitness classes

Land based exercise and studio arts

Land based fitness

Land Based Fitness, Community Theater Events

Land based fitness. Trips and tours Professional touring artist

land based fitness; water aerobics, trips & tours, lifelong learning

Land based fitness-wellness, community events (Music, art, performances, speakers), and professional information such as estate planning, adult driver, etc/

Land-based fitness

Land-based fitness & wellness

Trips and tours

Land-based fitness programs

Rental space for meetings

Trips & tours

Land-based fitness/wellness

Land-based fitness/wellness, art education and life long learning

Land-based fitness/wellness, CenterStage

Land-based fitness/wellness, community events

Land-based fitness/wellness. We take multiple fitness classes each term.

Land-Based Wellness; Community Events

LARK Art Program, Woodworking, Adult Art Programs

Learn to swim

Learn to swim

Learn to swim - Lifeguarding class, Water Safety Instructor class

Art classes, Shows

learn to swim lessons

learn to swim lessons, community events, collaboration and outreach, professional touring artists, youth/teen

Learn to swim, land based fitness, and community events

Learn to swim. Youth/Teen

Learn to swim; CenterStage performances

Learning and entertainment

Learning programs

learning programs - I particularly appreciated the classes re Social Security.

Learning to swim individual

learning, exercise, aqua classes, language, concerts

learning, fitness, tours

Learn-to-swim lessons, Arts Education, Youth/Teen

Learn-to-swim lessons, Good Times on the Road summer camp, Saturday Community Coffee, Babysitting class

Life long fitness

life long learning physical fitness

Lifelong Learning

Lifelong Learning

Lifelong learning

Lifelong Learning

lifelong learning

life-long learning classes, swimming, fitness, community events

Lifelong learning, arts, professional touring group, recreation.

Lifelong learning, community events, musical presentations

Life-Long Learning, Fitness, Trip's & Tours, Performing Arts

Lifelong learning, fitness/wellness and trips/travel.

Lifelong learning, land-base fitness/wellness, professional touring artists

Lifelong learning, trips and tours

Lifelong learning, trips and tours

Lifelong learning, trips and tours, collaboration and outreach.

Lifelong learning, trips and tours, drop in swim, community events

Lifelong learning. But I would go first to any of the many community colleges or online for courses. Reston's courses just aren't interesting enough. The other is swimming since I'm an avid lap swimmer.

Lifelong Learning; land based fitness; water based fitness

LOVE the cache and convenience of a community theater that offers affordable, high quality programming. And though I'm not quite there yet, I am looking forward to becoming more involved in RCC's programming for older adults - especially the lifelong learning activities and crafting classes.

Medicare 101

Meet me at the movies; trips

Meet the Artist series, Reston Chorale concerts,

Member of Reston Chorale, which rents space. Swim laps. Go to theater downtown. Attend classes/lectures, for example on hearing aids, attend plays, attend French speaking group.

Memoir workshop. Field trips.

MLK weekend, Multi-Cultural Festival, N. Va, Fine Arts Festival, Concerts at Lake Anne and Town Center

Center Stage performances and Reston Community Players

Mommy and me, big kid ballet

Morning or afternoon classes. Language.

movies, plays, reasonably priced drop in swim, classes

Multicultural Festival

Multicultural Festival, Summer Learning Expo and other community and schools-based events. Rented the Main Stage and attended events there. Lifelong learning classes. Funded

programs and partnerships that reflect the needs and diverse interests of the community. music

Music and dance performances.

Music class for children at lake Anne location

Music instrumental and choral

Music, Bridge, fitness

music, theater, bridge games

My family would enjoy drop-in swim if the staff and lap swimmers are more open to it. We pay for this facility but the perceived attitude is if you're not there to lap swim, you're not welcome.

na

C3- From the list of programs in the previous question (C2), and/or specific exam from Table 1 on the insert, please list the programs you consider the most releva	
you and your household.	
No sure. Very involved with aging parents currently.	
NONE	
Not	
Not sure	
offerings of therapeutic water aerobic classes; every day Spanish for non-Spanish spea	aking
adults;	
older adult education	
OLLI, watercolor art classes, seminars, and tours	
Outdoor concert programs	
Over 55 tours/trips	
Performance	
Performances	
Performances at Center Stage	
Performances of choral groups and theater.	
Performances.fitness, swimming	
Performances;water fitness	
Performing Arts Performances/Concerts/Lectures both at RCC locations and off-site lo	ocations
Walker Nature Center, Lake Anne Plaza)	
Performing arts, camps	
Performing touring artists, fitness, lifelong learning.	
Plays and senior exercise programs	
pool olli community events	
pool activities, trips, continuing ed (computer)	
Pool	
Pottery	
Pool, arts	
Possible adult programs in the future	
Pottery painting for kids (turkey handprint plates and others), Nutcracker by Conserva	itorv
Ballet, holiday social programs (Breakfast with Frosty, Springtime Tea, etc.)	
Presently: Arts education, Professional touring artists, community events, land-based f	fitness
ifelong learning, youth/teen	
At various times in the past: Rental of space for individuals (important to have low-cos	st simple
option)	. j. , .
Professional touring artist	

Professional touring artist series at the

CenterStage

Professional Touring Artist Series, Visual Arts, Performing Arts, Community Events,

Multicultural Festival

Professional touring artists at Center Stage

Lifelong learning

Trips and tours

Professional Touring company and swimming

professional touring, lifelong learning

Professional Touring, Lifelong Learning

MLK weekend

PTAS

Multicultural Festival

Founde's Day

PTAS, fitness, concerts and events

RCC is a dump.

RCC IS A WASTE OF TAX PAYER MONEY

RCC Visual Arts classes are the most important to me and my family. Unfortunately the quality and diversity of teachers has dwindled to the point that we no longer participate. This opinion is felt among a great number of my Reston artist friends as well.

Rec center swimming and classes

Rental (arts org performances); community events

Rental facilities

Rental facilities

Rental of space

rental of space

Rental of space for arts presentations, fitness classes, trips

rental of space for Reston organizations; Center Stage and community performances; Lifetime learning; trips and tours

Rental of space, arts education, community events, CenterStage, collaboration and outreach Rental of space, collaboration and outreach

Rental of Space, Community Events

rental space for organization; mission to serve 55+

rental space

community events

touring artists

rental space, arts, artist series, trips/tours, collaborative

rental space, specifically if pet friendly.

lifelong learning

Rental spaces, kids camps and classes.

rental use of space, arts education

Rental, arts programming

Rental, community events, professional touring artist

Reston chorale

Reston Chorale

Reston Chorale. Center Stage. OLLI concerts on Thursdays at 2:15pm. Used to be summer camps but my teens have now outgrown those. My kids learned to swim in your pool.

Reston Chorale; Reston Community Players

Reston Community Orchestra, Reston Chorale, Lifelong learning, Professional touring artist series, Community events

Reston Community Players productions in Center Stage

Reston Community Players season, prof. touring artists, NVRides volunteering, art exhibits, lifelong learning

Reston Community Players, CenterStage, Art Classes

Reston Community Players; OLLI Classes; NV Rids and other 55+ programs

Reston Players

Reston Players, the Monday morning senior movies, and organized shows.

Seminars on Supreme Court Cases, Authors like C.S. Lewis - program was offered previously,

senior trips, social programs

Small-group rental space, children's arts classes, seasonal/festivals, off-site events

Social events, programs.

Some of the touring acts could be interesting. Something like 5 have piqued my interest in the 18 years I've lived in Reston.

Space rentals, community events

Speakers

Special arts performances

Sports classes for children and teenagers

Do it yourself courses for children and adults

Language courses

Sr exercise, wood working, art

Stage performances, both indoors and outdoors

Summer camp. Health and wellness activities. Financial and retirement seminars

Summer camps

Summer camps and acquatics

Summer camps and fitness

summer camps for kids, arts education, youth teen, community events

Summer camps for kids, Center Stage

Summer camps

Winter camps

Spring camps

you and your household.
Fitness
Enrichment
Summer camps, and adult classes.
Summer camps, enrichment
Sunday concerts in the park
Swim
Swim
Swim
Swim
Swim activities and performances
swim classes
swim classes, community events, lifelong learning.
Swim lessons
Swim lessons
Swim lessons
Swim lessons and off season pool use
Swim lessons and winter swim
Swim lessons, arts education and community events.
Swim lessons, camp, centerstage, tae kwon do
Swim lessons, theater programs, summer camps
swim, centerstage programs
swim, community events, stage, fitness
swim, exercise classes, camps
swim, lifelong learning, cooking, and centerstage
Swim, Water-based fitness, Arts education, Lifelong learning
swimming
Swimming training
Land based fitness/wellness

C3- From the list of programs in the previous question (C2), and/or specific examp	
from Table 1 on the insert, please list the programs you consider the most relevant you and your household.	το
Swimming	
Exercise	
Swimming and exercise	
Swimming and lifelong learning classes	
Swimming and some performing arts classes. Lifelong learning ESL, others.	
Swimming especially for the kids including lessons, development clinics and swim team.	
Swimming facility, Arts education	
Swimming lessons	
Swimming lessons	
Swimming lessons	
Swimming lessons, arts activities and instruction, dance lessons for kids	
Swimming lessons, ballet class, basic cooking classes, zumba	
swimming lessons, ballet class, basic cooking classes, zumba	
Swimming pool	
51	
swimming pool, programs for seniors, ESL, trips	
swimming training and trips	
Swimming Art classes	
Performances	
Swimming	
Arts	
swimming, art classes	
swimming, art, et	
Swimming, artist series, lifelong learning, land based fitness	
Swimming, Arts 🏶 events - free helps!	
Swimming, including the associated hot tub. A steam room, if one existed. Water-based	a
exercise, when we are older.	.//
Swimming, older adult fitness, baby/toddler programs, multigenerational programs, free	e/IOW
cost programs	
Swimming, rental spaces	
Swimming, shows, festivals, woodworking, fitness programs	
Swimming, summer camps, art classes for children	
Swimming, swimming lessons	
Swimming, Tae kwon do, tot time	
Swimming, would love to have access to a gym	
Swimming/water safety	
Taekwondo and swim	•
tai chi class; Center Stage performances; MLK Day talk & lunch; art exhibits; Reston Histo	oric
Trust presentations; community meetings	
Tai Chi, exercise	

Technology, Enrichment, Music, Center Stage, Trips and Tours

Teen, fitness, centerstage

TEST

The opportunity to see concerts in a small venue like Center Stage.

The pool drop in swim and aquatic fitness classes.

The pool is the unique offering during most of the year. Eagerly awaiting re-opening.

The Reston Chorale

The Reston Chorale

The Reston Chorale and The RCC Theater

The Reston Community Players Productions at RCC

The summer camps, swim lessons, lap swim, Center stage, and community events.

The theater programs: plays and guest artists. The aquatics programs. Lectures, trips. I also appreciate it when they include residents in decisions.

The woodshop and art courses, the pottery studio.

Theater

Theater and performance events

Theater events, family festival / holiday events (such as Halloween, lake Anne plaza events).

Theatre

Theatre

Theatre and dance

theatre, performing arts, kids-triathelon, multicultural

There aren't any

Those affordable to residents with only disability income, dog agility and training, free dress rehearsal tickets for low income, low cost swim lessons

touring artist series

Touring artist series

touring artist series

acting and arts classes

trips

Touring Artists Series

Touring artists, classes

touring events, community events

Touring programs

trip/tours, learning less like computers and telephones, Reston Plays, other special events such as guests

trips

Trips

trips

Trips and tours

Trips and tours

Trips and Tours

Trips and tours

Trips and tours + lifelong learning programs + community events

Trips and tours

Classesj

Trips and tours, arts education, water-based fitness, land-based fitness/wellness.

Trips and tours.

trips center concerts and Tuesday Bridge

Trips of educational nature and history related.

Trips to Tangier Island, Kennedy Center Practice sessions, Minor league baseball games w/lunch

trips to theater events, lifelong learning, arts education

Trips tours

trips, arts, and fitness

Trips, Center Stage, community events

Trips, especially live performances, woodworking, glass classes, and scarf making.

Trips, outreach learning

Trips, shows, classes, swimming

trips, tours, senior activities

Trips; community events

Until the pool was shut down we went there regularly and attended a slew of other fitness programs (Zumba, Body sculpting). Now we joined the YMCA and are no longer interested in these RCC programs ⁽²⁾

Upcoming Urban Planning lecture

use of space for community programs

Used to swim laps at RCC pool until it became much too limited (even before construction) and much too busy with limited lap lanes provided. I now swim at the Herndon Community Center full time.

Various swim events. We previously attempted to sign up for swim lessons but were unable to secure space.

very few are directly relevant

Visual Art Classes

Visual arts

Visual arts classes

Visual arts classes

Visual Arts classes

Festivals

Professional Touring Artist series at CenterStage

volunteer program. My son will be interesting in it

Water aerobics

Water aerobics

water aerobics

Water aerobics and Yoga

WATER AEROBICS!, Professional Touring Shows

Water aerobics, holiday events for kids

Water Aerobics, Swimming

Arts

Water based fitness, art education, professional touring artist series, community events, trips and tours.

water based fitness, center stage, land based fitness, trips and tours, art classes

water based offerings

water fitness and trips/tours

Water fitness, land fitness, center stage, arts education, trips

Water fitness, Swimming, Cultural programming

Water programs continuing ed computer training

Water-based fitness, swim lessons

Watercolor art work shops. Smithsonian trips. Vineyard trips. Waterford fair. Retirement seminars.

We have mostly made use of classes, and highly encourage our friends and neighbors to look at the classes as well. Both fitness and arts classes interest us. We are also looking into facility rental for an upcoming project.

We love the arts and wwe are most interested in theater performances and guest visitors.

When my kids were small, I used to take them to all sorts of RCC activities: swim lessons, YAT (both summer camp and after school programs), the kids' flea market (once). Once we rented space at RCC for a birthday party.

When my kids were young we came to Tot Time over the course of 3-4 yrs. Also did 3-4 different fitness programs. Lots of little kid programs. Love all the activities at Lake Anne Plaza.

Wood shop

Woodshop

Art Classes

Swimming possibly

Woodworking

YAT- You g Actors Theather Camp

Yoga

Yoga

Yoga

yoga and music

YOGA trips classes

Yoga, art classes, OLLI partnership courses, trips, courses about elder living issues.

Yoga, youth cooking, LARK/art, dance

Yoga, Zumba gold, art classes, mindfulness classes, OLLIE seminars.

Yoga, Fitness Specific one time ed programs, continue trips and tours, art, ollie classes etc.

Young Actors Theater

Young Actors Theatre

Youth an Teen

Arts

Swim

Youth Camps youth programs

Youth programs, swim lessons

Youth/Family, Arts education youth, Competetive swimming/diving

Youth/teen; professional artists

Youth/teens

Zumba Fitness and Zumba Gold

Zumba, yoga, music friends

C4- What programs or facilities would you like to see RCC offer that it does not currently? *List all that you wish to include.*

A fitness center with state-of-the-art equipment. The lack of one at RCC is a huge disappointment.

A good evening bridge game. Classical music concerts.

A gym where families could stay fit regardless of wheather conditions. I seeHerndon, Burke and many centers that encourage and facilitate family fitness...RCC only offers the pool.

A large, Accoustically fine performance center for The Reston Chorale. The present multipurpose room is inadequate.

A larger performance venue! More fiber craft classes (knitting, crochet).

A more varied selection of visual art classes and instructors would be most welcome. The art program has suffered greatly since the departure of [NAME REDACTED].

I would happily pay more to take classes taught by professional artists who bring their talent and fresh, new ideas to the arts program.

I have not taken any classes in the past two years because the same classes taught by the same artists are repeated each season.

A new and larger performing arts venue

A nice fitness center with child care that could replace our gym memberships. Many other community centers have a more inclusive and higher quality swimming facility with fitness center.

A North Reston indoor pool; an outdoor movie venue, maybe Brown's Chapel area; kids' bird walks

A true performing arts center

A workout facility/gym; activities for tweens and teens (more than the after school activity at LHMS); activities for adults under 55; more offerings at Hunters Woods

Additional fitness programs on weekends; Pilates program with different instructors; drop in yoga

Additional yoga classes

Adult beginner dance classes

Adult Dance

Adult swimming lessons.

Aerobics classes, lifelong learning

After school fitness and crafts for kids.

Example: parkour, historic swordsmanship, origami

Afterschool with transportation/pickup from nearby schools such as Hunters Woods Elementary.

aikido classes

Another swim facility/CC outside of Hunterswoods Shopping Center

Arts related

Autism/twice exception work program or camps.

More we'll known productions for YAT (include live musicians for an instrument camp)

Personal trainers for those of us who hate gyms

Babysitting training class

C4- What programs or facilities would yo	u like to see RCC offer that it does not	
currently? List all that you wish to include.		
Barre class, yoga, Pilates		
Barre classes; vinyasa yoga; oil painting for	peginners; DSLR hands-on photography classes	
Belly dancing		
Preschool yoga		
Better concert venue		
Better indoor fitness spaces and offerings.	Spaces in LA and Hunter Woods Center are	
outdated and/or small. Don't feel these are	comparable to county-wide recreation centers.	
Better quality dance and gymnastics instruc	tions and facilities (eg replace a wall in the dance	
studio with windows). Herndon has a pheno	menal program rivaling private businesses while	
at RCC the ballet instructor wears sneakers!	Also, there is little programming for preschool	
ages.		
better quality Spanish speaking lessons		
Black box theatre for smaller productions.		
Boot camp		
Broader dance or other enrichment classes	for Elementary school aged children	
Camps for teen from age 14-16		
Can't think of any.		
Canasta club, knitting/crocheting classes		
Cannot think of any-other than re-vitalization	on of the Lake Anne Plaza which falls out of their	
span of control I expect.		
Can't say		
Can't think of anything.		
Cheaper swim lessons		
Chess lessons only for adults		
Choral/singing classes for kids, STEM classe	s kids	
Cinema presentations, ie, film festivals.		
Classic/foreign/art film screenings		
Classical		
Music Concerts		
Clean up your campus		
Coding, business skills for kids and adults		
Comedians/events which cater to millennial	s who are increasingly living/working in Reston	
community yard sale, community organization	on expo	
computer use classes		
Concert hall / performing arts venue design	ed for musical performances	
Continue as you do		
Continue to expand the community center	offerings "beyond the walls." Focus additional	
support and leadership in convening partne	rs and efforts to link resources, programs	
throughout Reston. Additional school-base	d and child wellbeing work.	
Cooking, computer for storing and organizi	ng photos	

C4- What programs or facilities would you like to see RCC offer that it does not currently? *List all that you wish to include*.

Dance Class or gymnastics for girls ages 5-12. Also classes for Autistic or Special needs individuals/kids

Dance classes and cooking classes

dance lessons for older children

Daytime Spanish and other languages

Discounted room rental for multiday rentals for outside continuing education programs

Dog agility

Free tickets to watch dress rehearsals

dog training, animal enrichment activities (group walks, nose games, agility), disability programs (exercise or enrichment for the physically disabled)

Don't know

Don't know

drop in fitness room with equipment

Duplicate bridge games

Eastern Swing Dances or Rock and Roll Dances

Elephant sales for fun and profit

English and Arabic classes for my kids at Lake Anne

English as a Second Language classes for Reston residents needing that service

Enlarge ceramics studio

Environmental awareness programs and opportunities.

Even 5 years ago there were more trips and tours of interest, but those offerings have declined significantly. I wish there were more.

Evening sports

Events which seriously interest seniors.

Exercise classes for older/slightly disable community members. The only ones I have seen occur during the day, which rules out anyone who works standard hours. (Haven't looked in the last few years, but I've been in Reston for a very long time and use to check regularly, never saw a time I could take a class.)

Exercise classes such as Kickboxing, HITT, BodyPump at early AM times like 5:00AM and 6:00AM

Exercise classes that I can do while seated.

Exercise like tai chi in the Hunters Woods Center.

Exercise machines.

Pingpong tables.

Wall for tennis practice.

extended before and after care for summer camp. Lots of families in Reston commute to DC, Arlington, Alexandria and can't get here before 6:30. You'd be more competitive with other camps in the area.

extended senior Tai Chi programs

Film Festival

Fitness center

Fitness center later like Oak Marr or Spring Hill

Fitness center with equipment and classes like cycling, pilates, and yoga during times that working people can take them. Also, dog training classes.

Fitness Classes at Hunters Woods, cheaper prices to use the pools, and work out rooms

Fitness classes that are more "modern" geared for millennials i.e. barre, HIIT, pilates, cycling. I saw that there is a paddle board fitness class at the pool and thought it was really cool. Also community cook outs or potlucks will be great.

Fitness classes that meet levels and scheduling for younger, working participants (25-55). Fitness equipment (ellipticals, weights, etc.)

Food/wine events and or classes

Foreign Language Classes (ex. Spanish), Music Lessons (drum, bass, guitar)

Free events or food, wine or beer-related events

free meeting and/or practice space for Reston residents to use

Free Rentals for civic organizations

Game nights or bridge clubs and fitness drop in classes

Games other than Bridge and mah john

gardening resources other than plots

Given the richness of the population, would love to see some kind of monthly program where local Reston residents give presentations about topics upon which they can provide unique perspective, depth, or insight. Sort of a mini-TEDTalk xReston? Also, the RCC stage at Hunters Woods seems to experience a lot of down-time ... is there any way we could stage more performances? South Lakes HS jazz band concerts, one-act play festivals, and/or choral events, for instance? Mini-performances by Reston Chorale, Reston orchestra, or local dance groups? Perhaps offer the stage to other local acting companies?

glass kiln fusion

Golf

More Woodshop

Gym

Gym facilities, particularly a weight training room/programs.

Gym....more theater

gymnastics

Handmade craft and arts fair/bazaar; silversmithing class

High qualified swimming poor.

Higher quality concert performers, more famous names

Homeschool arts education (fine and/or performing), Youth/homeschool foreign language (Spanish). Vast improvements and updates needed to both community centers and locations ensuring safety of visitors with recurring crime incidents nearby current facilities. Aquatic facility suitable for competitive swimming and diving practices and competitions.

horticulture; landscape design; floral arrangement classes; etiquette/social skills classes for teens

I am more interested in spending my little bit of free time with family and friends

I believe you offer some of these programs, however, I want to emphasize programs that target our youth and seniors giving them meaningful opportunities to be engaged in productive activities that allow them to feel connected to others in the Greater Reston Community. I also want to emphasize the need for meeting space within the community that allows programs and organization to engage with community members and to keep them engaged in civic opportunities.

I can't think of anything

I can't think of anything.

I don't know if how RCC is organized and run is relevant anymore. Seems to be stuck in the 1970's, or more of an offshoot of the senior center nearby.

I like the current blend of events and offerings.

I like the programs, but it would be helpful if the schedule for those programs for 55+ be offered at times other than the middle of the day. Many 55+ in Reston still work full time, but could benefit from sine of the classes.

I love that you offer a lot of yoga classes but I wish more of them were available in the afternoon for those of us who work but don't want to do an evening class. Also wish there were more instructors so we'd have more choices, especially for yoga.

I love the events at the RCC

i personally as very interested in as many water aerobics classes as possible. also, it would be nice if there were some weight lifting machines that i could use regularly without having to join a gym.

I think the community center could be updated to be a very vibrant, center of Reston. Right now, it is not that inviting, dated, very quiet, with people kind of lingering around outside and in the lobby,

I think the current offerings are great.

I think there is good variety now

I think they do a pretty comprehensive job. Competition for swimming time at the indoor pool is fierce, the could benefit from another indoor pool.

I think you have a comprehensive list in all areas except adult learning. Would like to see more lectures on timely topics; with all the qualified

Folks in DC area this would be more attractive.

I unwittingly bought a punch card for the pool that EXPIRED after I had used it only once or twice. wish there was a non-time limited punch card when the pool re-opens.

I wish programs for senior adults were held sometimes in the evenings. We still work so can't attend things that are at 10 in the morning or 2 in the afternoon. Would love more events at a later time.

I wish there was better pricing for camps. I pay twice as much bc I don't live in Reston but Herndon where I live is on border and my kids will go to South Lakes and kids play in Reston league. Especially the YAT camp. It's good solid camp but expensive for me to pay for two kids

I would like to see maybe some more drop in style crafts or art classes offered for people who can't commit to larger time frames.

I would like to see more trips to the Kennedy center and outside the wdc area. More for adults as they seem focus more on children nowadays.

I would like to see RCC close up and my taxes refunded

I would like to see the artist series get back to what it was when [Name Redacted] was running it. Performances then were much more interesting, high quality and of a greater variety.

I'd like to see more art classes. Several of the art teachers have left. They need to be replace. More variety is needed in the art programs.

Also, the line dancing teacher left years ago and was never replaced. That was a very popular program.

More variety in the trips would also be nice.

l'm good

Individual learn to swim

Instrumental lessons??

italic calligraphy, more arts, meditation.

does a good job w senior issues but anything else related would be good, gym workout

Kennedy Center practices and minor league baseball were popular but no long seem to be available. A sad omission.

Kickboxing

Indoor tennis

Sewing

KidRealm Youth Camps

Kids yoga, Kids Zumba.

Knitting and crochet. Current events discussion. Yoga and meditation.

language camps, good variety of after school programs (cooking, sewing, life skills, woodworking, etc.)

Larger auditorium (concert, theater, dance space)

Larger concert hall

Larger concert venue appropriate for Reston Chorale and Reston Community Orchestra.

The Community Room has terrible acoustics and seating, and the Center Stage auditorium has to small of a stage to fit either group.

Learn to ride a bike for older children and adults

Lecture series on historical subjects

Lecture series similar to Olli (which is too expensive). There are some fascinating people living in Reston who could give classes for a reasonable fee or as volunteers.

Local History programs and tours, Science and Technology activities

local trips where you must go as a group, cannot go as an individual

tours of local ethic groceries and less familiar religious institutions

tours of places of public services as recycle, electricity, etc

talks from authors, exceptionally accomplished Reston residents, professors from local universities as GMU who offers MANY to the community free, more afternoon events

tours of places that provide pubic services as recycle, electricity,etc

Low impact exercise for adults, swim exercise, infant/toddler groups, reading circles, craft circles, sewing circles, social support networks

Maker's workshop

Many hobby courses, such as Learning to Play Bridge, are only offered on weekdays. Because I work full time, I'd like to see some of these classes offered evenings or weekends.

Many of the "senior" events take place during the work day and limit participation for those that are still working.

Maybe a rock climbing gym

Maybe if you made programs free to those of us that have lived on Reston for years having to pay extremely high small tax fee I might go . I can. barely afford to live here and RCC makes it harder.

Maybe more general education/discussion groups - current events, particularly with an election year coming up.

Modern dance

monthly bingo game

More « green » programs: gardening with native plants, composting, collecting rain water, bike sharing south of the toll road, etc.

More adult dance and fitness classes: example - dance/hip hop/modern, more free-weight classes

more and current technology classes

More aquatic fitness programs

more art education

More arts programming

more card games

more Celtic music

More child activities on weekends such as dance, yoga, preschool sports, classes for under 5 age

More children's sports, fitness, dance, other arts programs especially on weekends for working parents

More classes at Lake Ann and less at the Hunters Woods facility.

More classes for teens

More classical music events like the ones on Sunday at RTC

More community events, like yard sale, fruit markets, more sport activities offered (not only tennis and swimming), more art classes

More community Outreach & Community Education

more cooking

more day and extended trips

More daytime art classes

More day-time arts and crafts. More fitness programs for under 55yrs.

More diverse non-aquatic offerings at Hunters Woods

more drop in classes, especially land and water fitness.

More drop in fitness classes

More efforts in promoting recycling, composting, things like Buy-Nothing-Reston (Facebook groups) do

More evening open pottery studios

Evening pool classes

More exercise classes at Hunters Woods. When we first moved to Reston about 15 years ago, I participated in a weekly aerobics/fitness type class and loved it. Convenient, affordable. Now, I only see them offered at Lake Anne and they are always sold out the day that the class opens.

More exercise for seniors, pilates, tai chi and chi gong,

More fitness at the Hunters woods center

More fitness classes

More fitness classes for kids (toddlers) on weekends. Art classes for kids (toddlers) on weekends. More adult art classes evenings and weekends.

More fitness programs and facilities at RCC HW for all ages. Programs meant for tween and teen set.

More food-related events

More frequent yoga, events specifically for older singles

More Interesting Artist is residence that appeal to young adults & teens. Hip hop dance, and contemporary pop music, also paint nights, Zumba with a lively/energetic instructor that dances well,

More kids cooking classes.. after school?

More swim lessons for kids and adults

Language class for kids (German, French..)

More kids plays

more language classes

More Language Immersion and conversation groups for kids learning languages locally (Spanish and French) Continued dance, multicultural and nature events.

More lifetime learning

More local performing arts organization utilizing the theater

More mommy and me or classes that include infants for working moms

More musical events other than high school noise "music"

More musical guests

More of everything you already do! Expanding accessibility from an equity perspective-

partnering with other community groups like Public Art Reston, doing an occasional

performance art piece like the one done on Lake Anne years ago.

More OLLI classes

More OLLI courses would be great. They cover a lot of interests. I think there are companies in greater Reston who have speakers on issues, and they might be worth inviting. Compass Rose Healthplan and other regional organizations might have experts who could talk on topics.

More options for infant swim classes

More painting classes

more partnering with 55+ organizations

More programs for kids under 7. There is basically nothing for them.

More programs for seniors

more senior trips and tours at lower prices

More shows

More socials for seniors

More speakers, More music

More special needs programming and adapted fitness programming

More sport trips. I know you have done the Nats. What about Capitals, Wizards, Mystics, and arena football...Valor

More stand up comedy at CenterStage.

more summer and winter water fitness, theater, more space for pottery, more night exercise classes

More summer camps geared towards tweens and teen; more art education and land-based fitness programs that meet the timing needs to working adults.

more summer camps that are day long

More swim and fitness opportunities for kids and adults in the evening and weekends. Add safety courses to first aid train residents. Advanced yoga classes in a heated room.

More theater

More theatre (drama not musicals), greater variety of language classes, more OLLI offerings

more tours, overnight bus trips, budget friendly activities, exercise classes at Hunters Woods facility due to terrible traffic to get to Lake Anne.

More trips and classes for seniors who still work, and cannot attend the M-F 8-5 classes and events

more trips for kids

more trips,

more variety for seniors

More weekend classes and activities for children to accommodate working parents, more classes and activities for 6-16 year olds.

More woodworking hours

more yoga - always sold out

More yoga classes and a fitness center. More free outdoor programs, like they do at Lake Ann and Reston Town Center, I'd like to have a market and outdoor music at Hunters Woods too. more youth art, more youth cooking, more yoga for youth, more engineering for youth more youth arts education

C4- What programs or facilities would you like to see RCC offer that it does not currently? <i>List all that you wish to include</i> .
movie night
Movies
music instrumental education, larger performing arts facility
music/ instruments play
n/a
n/a
N/A
n/a
Na
na
nature/ecology related programs, environmental programs - especially programs related to climate change and extinction
Need a larger venue/symphony hall
Need a real gym.
No suggestions
No suggestions
Non political speakers.
None
None come to mind. I would like to see Fairfax County contribute to a Reston rec center since we pay Fairfax County taxes and the county provides and funds these kinds of amenities in many other areas of county. My understanding is that Fairfax County doesn't provide these extra amenities in Reston because we already have so many provided through RCC. So we are paying double taxesto both RCC and Fairfax County. I would be okay with less RCC services in exchange for lower Reston taxes. Hopefully, Fairfax County will eventually try to provide parity of services to our area if we don't have another entity competing with their offerings.
None that I can think of
None.
Close it down
Not sure
Not sure
not sure
not sure
Not sure.

Not sure. I haven't looked at the program.

noteworthy speakers possibly. The Reston library is good at this, but it's space is more limited than yours, so you'd be able to accommodate a larger crowd size. We've attended educational events at the National Cathedral also with key note speakers and panels, that were also quite well attended. Just an idea.

Nothing comes readily to mind.

Nothing. The programs and facilities are phenomenal.

NR

OK as is

OLLIE classes on das other than Wednesday

Olympic 50 meter indoor pool

Other indoor athletic activities

Over night trips

over night trips...ex NYC

Paddleboard class

Performing Arts Center

performing arts center

Performing arts center! The lack of space for performing arts, concerts, and other large size entertainments is a major lacking amenity to the local community! Reston is growing and the community center should grow to reflect the new community!

Photography classes, parkour for kids

Ping pong! There should be tables available for play and open play time. This is great for all ages.

Also please bring back Crayon Batik classes. Open art studio would be good, too.

How about improv theater for teens? And pls continue the forays into storytelling, writing, etc. The multigenerational workshops with GRACE have been great, when at reasonable cost. More one-time workshops in general would be good, for those who can't manage a longterm class. Also nice use of Centrestage to show films of interest at different times; diverse film series are a good and inexpensive offering, and can go with an educational lecture if relevant. McLean CC has silent films with live accompaniment--that's also a great idea.

Please change your water twice a year to reduce the risk of urine-triggered allergy attacks. This is a serious health risk and a current problem with the once-a-year water-change policy of RCC Acquatics. Please see: https://asthma.net/living/swimming-pools-triggers/ to understand the seriousness of this risk to your seniors and asthma-afflicted youth and adults. Please offer positive reinforcement based dog training classes for ongoing learning!

For example: nosework, CGC prep, tricks training, and rally-o are all classes people could take with their pets with any level of prior expertise. Good for beginners but also good for experienced owners to brush up or learning something new. Even a single class with a rotating assortment of topics would be good.

C4- What programs or facilities would you like to see RCC offer that it does not currently? List all that you wish to include. As a local example, C&C Pals has partnered with the city of Falls Church to offer high dog training classes in the past. Could Reston similarly partner with a local CCPDT certified trainer? There is a severe lack of group dog training classes in Reston proper--residents must drive to other jurisdictions to find decent options. Perhaps RCC could help fill the void. Poetry readings, speaker programs Political discussions political speakers Pottery and Clay Sculpting Pride festival, holiday festival Programa offer to seniors on weekdays should also be availability on weekends because some seniors are still working. Programming for school age children and teens More frequent movie nights for kids programs for grandkids Programs related to managing increased heat related to global warming; eg, managing internal house temperature with retractable shades. Programs that focus on people meeting people and making friends therein whether directly or via an activity that holds mutual interest by its participants. Provide a variety of days for Ollie classes not just Wed., how about Tues. Provide Table Tennis Table for Seniors' activity Qi Gong wellness classes, workshop on downsizing and moving, herb gardening, landscape

planning Quilting

quilting, embroidery

RCC covers everything for my family and me.

RCC needs to attract better quality art instructors. Good teachers leave RCC because the pay is so low. They go teach at Glen Echo, VisArts, or to Alexandria and Loudoun Co. offerings. Restonians are missing out as a result.

Regular themed film programs

Reiki, stress management classes, sandwich generation issues, mental health & wellness classes, social media etiquette.

Reston needs a major performing arts center; also work station rental spaces and increased aquatics facilities

Right now I can't think of one.

Rooms for fitness classes are too small. I would like to go to classes but they are so crowded people are on top of each other.

Science programs for early elementary kids (there are toddler ones and programs for older kids but not much in between). A theater class for elementary ages would be great.

scrapbooking crops; free rooms to reserve for events like book club (current prices are too high and library rooms go fast); more educational classes like Hamilton: The Man and the

Musical held on 10/28/2017; more educational classes/speakers on current events and public affairs issues that allow people to learn and discuss topics such as immigration reform, gerrymandering, recent Supreme court cases, etc; venue to watch the Democratic presidential candidate debates and eventual US Presidential and Vice Presidential debates and discuss afterwards; speed dating for people in their 40s and 50s;

senior trips all year round; more sight seeing tours for Reston and friends

Sign Language

Silversmithing Class

Handmade Crafts Fair

Soccer

Something with clean restrooms and clean individuals.

Sowing

stand up comedy?

Steam room and/or sauna.

stretching and gentle body work outs other than Yoga for seniors with back, shoulder, and leg issues. Many of us have sat at commuters for decades along with driving long distances. We need qualified teachers to help us become more flexible. I do not wish to have the religious aspect of Yoga; which no one can really deny!

Summer Camp

Supreme Court discussions (OLLIE), park ranger tall's.

Swim facilities to be upgraded to compete with YMCA offerings. Towels, lockers with codes to lock, steam room etc.,

Swimming - indoor racquet sports (racquetball, squash)

Tai Chi at RCC in the evening

Tap dance lessons for 5 y/o, community open mic nights, all-ages talent show

Teach cursive writing

Tech updates: iPhone, Facebook, Twitter

Making a media presentation

In depth international relations presentations

Tennis

tennis

Tennis bubble, outdoor concert series

The arts program needs to have more variety in courses and in teachers. Four or more painting teachers have left the RCC in recent years which has made the program more weighted to the remaining instructors. Abstract Painting, Drawing, Oil and Acrylic Painting, Batik, and Collage from a different perspective would be good.

The Reston Community Players who perform at RCC are very important to us.

Theater. Dance troupes.

things that help the environment

THIS IS A TEST

time for fitness program conflicts with my work schedule so maybe fitness at later in the evening?

Tours of meadowlark gardens for adults/seniors not just for children during the day.

Visual arts classes for seniors at Lake Anne

Walking groups, more social groups for seniors other than bridge

watercolor painting class

We have been trying to rent Center stage for many years and it is not made available to residence. I seriously believe that I am not getting worth of the tax dollars that I pay towards this facility. It has become more of a power-grab by the board organization. It is a pity for such a great community.

weekend times for yoga classes

Weight room/ gym

welding amd more wood shop with reasonable projects that can be completed.

With more performance RCC could offer more cultural programs.

Women exclusive swim and fitness program

Wood shop, 3D printing,

woodworking

Would like to have theater discussion classes

Would like to see at least some of the exercise classes and lifetime learning classes offered at the Hunters Woods center. Some people have trouble getting to Lake Anne for these classes.

Writing a blog class. Adult acting classes. Fairfax County should purchase the former Ballet Conservatory to provide additional performing arts space for its YAT and other programs.

yoga

Yoga at Hunters. woods

Yoga or fitness classes

You've covered most everything

Zumba

A broader range of lectures, more cooking classes,

a bus to take seniors to and from evening activities.

Add an art studio to your hunters woods location!

Add more handicap parking spaces out front. Two is not enough!

Add more hours in the day?

Add more time to the day, or add more hours to a day

advertise more

Affordable prices

As a 50+ I don't want to do things just with other older people, especially ones who have been doing the same thing for 10 years. I get tired of hearing the "We do it this way in Reston..." stuff. It's not very inviting to people who have only recently moved here or who have 'aged into' the 55+ programs.

basketball court

Be more accessible to those who live in Reston who are not in the geriatric or toddler set.

Be more relevent

Beef up offering and have a web program that is easy to use. Have an engaging social media account

before, classes 55+ were provided for free. pls resume this practice.

Being able to register and get a class or event directly over the phone. One some events you have to wait and be told at a later time whether you are in a class or event. Makes it more difficult to plan.

Better advertising of offerings

Better advertising of programs.

Better communication of programs and opportunities - especially for kid activities.

Better facilities, especially for performing arts

Better instructors for a few of the classes

Better manage loitering population

Better quality of programming. More up-to-date offerings: skills that could be used in today's economy.

Better scheduling. Sibling/multiple family member enrollee discount.

Better social media advertising. I don't have much awareness of offerings

Better times for events and less cost

Better/easier way of knowing of events (social media) and having more people my age (27) attend

Bigger space for fitness classes

bring more program and arts performance.

Build a performing arts center!

By the programming of exciting, unique event offerings.

Cater more to young family/millennial population which is an increasing size of local community.

Change the program schedule to an electronic format

Children's classes in the afternoon vs morning

Classes at later times during the day.

Consider revamping the pay structure for art classes. I speak for myself and a host of others who would happily pay more to take quality art classes in Reston.

Content of programs

Continue to send us the newsletter.

Create a vibrant, inviting place to visit that is welcoming to all ages

Currently I can drive myself to Hunters Woods RCC and Lake Anne RRC

Cut down on the length of breaks between sessions; they have been getting significantly longer, and it's difficult to maintain a decent level of conditioning (and avoid injuries) if there are month-long gaps between yoga sessions, in some cases.

Develop an actual recreation center on the town center side of the toll road

Develop more classes, social activities for active seniors, not just for elderly.

Don't know yet.

Dont harass with cyber stalking upon registration - trying to figure your RA status. Big detraction

Don't know

Don't know

Ease of register

Easier registration

Either offer more of the same class or accept more students into the class. More classes during daylight hours.

Email flyers distribution

Email notifications and links to register

Email reminders or reminders via social media of events

Enhance the security of Hunters Woods center with constant police officer presence. This one thing would make a difference for a lot of people.

Ensure variety and perhaps ask people who are interested in a certain class about convenient times

Expand age ranges for kid programs. There are several for which mixed ages would be totally appropriate, and that would make it easier for families with multiple kids to attend. Example: last year Turkey Handprint Plates fell on a day off for FCPS. My kindergartener was sad to go to the program with his 3 year-old brother and not participate. Then the teacher let us pay for him and let him do it, which was great, but it would have been so much better if I could have just registered him to begin with.

Expand enrollment and/or number of available classes for arts/crafts classes.

Expand the facilities

Facilities look run down & are always full

Figure out a way to incorporate younger cub scouts in the woodshop area. They want to build their derby cars, etc., not just watch the parents do it.

find way to "pull me in" and let me know about the programs you offer. Right now, I throw away your mailings and course offering catalog because it gets bundled into the junk mail

bundle. Also, I don't want to be barraged with emails so I don't offer my email to you. I'll make it a point to check out your social media more.

Finish the pool, which you are and have water aerobics not too early in the day

Fix the pool. Have FCPS build pools in the high schools so RCC is only used by swim teams for emergencies.

For the popular classes like learn to swim on the weekends, offer more classes. Add more fitness classes for kids under 5 years and at times that are not during the work week. For the adults, add more specialty and advanced fitness courses.

Free classes

Free fun classes at variety of times

Get the pool open!

Greater variety of programming; responsive to the growing diversity of Reston. Intergenerational program opportunities

Have a more streamlined process for registering. The website is old and clunky

Have a printed or pdf summary instead of just searching through Webtrac. Offer afterschool programming with school pickup.

have appropriate water aerobics classes in warmer water on a drop in basis.

Have classes during school hours for adults, explain drop in classes a bit better and how that works for the pool (do we need a separate pool pass?), and locate more classes in North Reston or at other facilities

Have kids programming and fitness classes for after work

Have later class times. Keeping the pool facility clean.

Have more classes and trips for seniors on evenings and weekends

Have more meaningful events/classes directed to all ages. Also, as a family who lives in Small Tax District 5, I feel our money is being wasted. We receive very little in return. There should be a three tiered system of pay: those who live in Reston, those who work in Reston, and those who live/work outside of Reston. It's time to have the facilities for the community-- not small segments of the community. Also, more classes need to be held Hunters Woods. Too many fitness classes are at Lake Anne.

Have more police around Hunter Woods village center. I don't feel safe there and have been harassed by people in the parking lot and sitting on benches. I don't want my kids there.

Have more programs and activities geared to singles.

Have more programs that attract a younger crowd -- ie people in their 20's-40's.

Have more trips

Have more variety in games

Having some pool space available when swim team meets.

Higher quality offers and relevant offers

Hire new artists to teach new and varied classes.

I am physically disabled and unable to work. I receive Social Security disability payments, but you don't offer a discount for people on disability to attend classes. It's frustrating to see you offer discounts for seniors who had their whole life to save for the day they would be on a fixed income, but you offer nothing to people who were disabled early in their life and have to

live on a fixed income with huge medical bills. At a minimum, I'd think you could offer the same discount to disabled people as you do to seniors. It would be easy to check because people receiving Social Security disability get Medicare regardless of their age, so a Medicare card could be the requirement to qualify for the discount.

I don't take senior exercise classes because Silver Sneakers is covered under my insurance and I don't have to pay when I go to the YMCA. Can you make a similar deal with Silver Sneakers and/or insurance programs? I and a lot of my friends have AARP/United supplemental insurance which covers this..

I don't want to take classes that end late at night in the winter. I'd like more daytime or early evening classes - especially art classes

I get info about Reston Choral events because I go to them. It would be nice if, because I have been to choral events there, I also received info about other performances so I don't have to search them out.

I have been singing with the Reston Chorale for [redact years] but live in [redact address]. Our ages and distance make it hard to fully engage in activities. We come to festivals, concerts, theater and a few other events. Can't think of anything else to get us there more often.

I prefer to take classes at either the Lake Anne or Hunters Woods facility. I don't like to travel to other parts of Reston to attend classes.

I really don't know. It's already very good. Thank you!

I still work part-time and although there are wonderful classes offered, a lot of them are in the morning. I would love to see at least a handful of early afternoon classes. I would love to take more yoga classes but so many of them are taught by the same instructor and if you're not a fan of his teaching style, it doesn't leave many other options.

I will walk-in, I'm better face-to-face!

If more than one theater company wished to make use of the RCC stage, we would definitely patronize additional performances throughout the year! Besides that, though we're not there yet, one of the reasons my husband and I will be remaining in Reston after retirement is because of the availability of programming through RCC. Please don't reduce your programming in this area before we have a chance to avail ourselves of it!

If the cost for using the pool was cheaper and there were fitness activities for adults and teenagers at RCC Hunters Woods. Also different types of dance lessons at RCC Hunter Woods

I'm not sure, but I have observed that it seems to be an under-utilized resource in Reston. Personally, I don't find it convenient to travel to Lake Anne RCC for art programs, etc., because of heavy traffic between here & there. All the reston town center & metro stations have choked access for Restonites from north to south, more like 2 distinct communities. It is easier for us to go to Oakmarr than RTC or north Reston. BUT I do not think there is anything that RCC can do @ these issues.

Improve roads from north to south side of Reston. Sometimes it can take almost an hour to get from the lake anne area to RCC for the pool and center stage.

Improve the facilities including the safety of location(s). Offer better (more options and higher quality) programming.

Increase the pay for instructors slightly to make teaching at the RCC more attractive and competitive.

Indoor fields, gym.

It does not seem welcoming, it's too institutional. Lighten with things like outdoor festivals, flee markets, etc. Have more security in the parking areas.

It is a time and interest problem for me but I don't have an answer. Once I stop working, price will become more important

It's less what you can do than what I need to do to make it work for me.

Just good to know RCC is here in Reston!

Just retired so more time finally--more senior fitness classes would be great. I've been told that the classes at RCC-LA are very full.

just so busy with 3 kids. We live performances and camps except for the lack of before care for camps. That's a big issue.

Keep doing what you do

Kids classes shouldn't be primarily a day-time offering; working families can't attend events before 6p, and we are happy to be active on weeknights.

Knowing what is offered. We don't know a whole lot about RCC and have lived in Reston for 12 years.

Larger concert venue/auditorium space

Let people have open stage time/ or acting classes so actors can hangout

longer hours for open ceramics studio, more glaze colors and styles available there

Lower costs

lower costs

Lower fees; I already pay the RCC tax, that should be enough!

Lower prices for non-residents. Better concert facilities.

Lower the prices

Make Hunters Woods more safe!

Have a big facility in N. Reston.

Have more conventional performing acts. Not many are family-friendly.

Make it available

make it cost less; set timing of class better

Make it easier to discover available programs.

Make it easier to register/enroll in classes by month rather than semester

Make more cost effective

Make more performing times available.

Make RCC website and registration process easier. Tried to register for a class but could not get past the on-line registration.

Make Registration Process easier, more user friendly. Current system is faulty.

Make swimming available again sooner: add indoor racquet sports

More access and on site programming.

More accommodating to my pagan lifestyle

more activities for mature singles, not everyone over the age of sixty is sedentary

2c- What could RCC do to enable you or your family to use RCC more?	
Iore art wkshops with good teachers	
Iore at Hunters Woods, do not raise prices if possible	
Iore availability	
Nore awareness of activities, more advertisements to remind me of the fun offerings	
1ore bingo	
nore camp options and time slots	
nore choices after regular business hours. It would be great to have programs after worl	k for
dults.	
Iore choices of days/times of classes. More on the weekend for me!	
1ore classes	
nore classes at after school times (or better awareness of those that exist).	
lore classes for children on weekends. The classes for younger (under 15) classes on	
veekends always fill up first. Even as a resident I have to mark registration times on my	
alendar to get in right away.	
lore classes.	
1ore classical - show tunes - music - choirs - popular standards music	
Iore good very successful broadway plays	
ore day-time arts and crafts classes and more day-time fitness classes for all, now it's ju	ust
lasses for 55yrs and older.	
lore daytime offerings at Hunters Woods as opposed to Lake Anne.	
fore diversity in programs. Especially for young adults without a family.	
1ore emails	
Iore evening fitness classes	
fore evening options for seniors since some of us still work. For example good tech offe	erings
ut only in the day for some of these.	-
lore events at Lake Anne, or Brown's Chapel	
fore family events of a wider variety.	
Iore flexibility in schedules	
nore flexible class schedules. A specific class may be scheduled in the same time slot in	the
ame day for years and years.	
fore funny English classes.	
fore group walks on black paths with education about our role in keeping a healthy	
nvironment. Include the Audubon Society more. Teach more gardening and landscape	е
kills.	
fore intellectual classes	
Iore kids cycling lessons!!!	
fore of a discount for senior and Reston resident	
fore on us then on the opportunities. Sometimes classes are full (YAT, etc.)	
fore outreach with flyers, emails, social media	
fore performance options	
fore plaza area and green space areas around centers would be good; the Lake Anne C	enter
s very poor and uninviting.	

More programming on weekends, expand child activities and programs.

more prominent advertising across mainstream publications like the Washington Post and USA Today.

More publicity

More reaching out to citizens wit sandwich-boards, banners, bulletins

More schedules in evening

More security presence around the building.

More swim lanes for those of us who want to/need to swim regularly for exercise.

More tennis for kids

more times for swim lessons, more of popular camps

More times for working parents

More trips; movies

More user friendly site to sign up for kids activities and more times offered.

More variety of classes/workshops. For example, I'd love to see more home improvement type workshops (eg how to tile, how to do light carpentry, etc.)

More variety of programs. More evening programs.

More weekend classes

More weeknight/After school programs

Music performance venue

Music.

My difficulties are with my work schedule, so there is nothing RCC can do about that.

My schedule is the biggest barrier. That's out of RCC's control.

N/a

N/A

need to expand physical facilites due to anticipated growth in Reston

Need to know more about what is offered - I think I receive one booklet a year and no other communication. Limited awareness of what is offered and no reason to look it up.

New programs and advertise on facebook

No idea

No suggestions

None

not much at this point; we both work two jobs and our time is limited. we love reston and participate whenever we can in community-based activities.

Not much, I would say lower costs, but I know they are what keeps RCC able to offer the great opportunities that it does, and I fully support that. I just can't often afford them. Perhaps raffled swimming passes or fitness passes as prizes at the holiday events or in association with the library reading program. Or even a volunteer-in-exchange-for-credits discount program on passes. I am generally able to afford the classes I want to have my daughter take, but I'm always coming up short when it comes to my own recreation. I would happily scrub bathrooms or fold pamphlets for a few hours to earn a discounted drop-in fitness pass. not sure

nothing

nothing Nothing

nothing, it's a personal scheduling thing.

Offer a nice fitness center with a sauna, hot tub, and gym with classes to workout. I do not need plays and musical acts I have never heard of, there is enough of that in DC already. I would like a fitness center though.

Offer a state-of-the-art fitness center.

Offer different courses. It's often the same selection of courses and teachers from year to year. How about a bit of variety?

Offer free or almost free stuff for low income. South Reston had way too many low income residents

Offer more after noon and afternoon technology classes

offer more art classes more frequently

Offer more classes (fitness - during the evening and weekend time) Most classes are either in the middle of the day - during work time.

Offer more classes and seminars.

Offer more classes at both locations. Offer classes for youth 11 - 14

Offer more convenient class times for working parents

Offer more relevant (to us) programs.

Offer more relevant courses and amenities. Or, we don't really need the arts in our area anymore, there are plenty of places to see cultural and art events. What we need is the preservation of open and public space, better transportation planning, and sports fields for kids.

Offer more unique classes and seminars. Lots for youth and 55+; not as many offerings of interest for teens to age 50.

Offer programs that take into account working people, single people, and come up with more convenient times.

Offer registration online. Current one is not helpful and doesn't work most of the time. Also allow financial assistance.

Offer Reston resident rate to all Fairfax County residents

Offer senior events in the evening.

offer transportation to the kids who participate in the camps

OK as is!

Ok as is.

Open pool

Open pool again... better registration, free, secure WiFi

Overlapping times is a problem, don't know how to tell you to fix it

Playing Mah Jongg at Lake Anne year round

Please add the classes I mentioned above and consider adding different instructors for the visual arts and ceramics. I love the charcoal and oil pastel portrait classes, which [Name redacted] excels at, but he is not a great instructor for the other media/styles in my view. Plus, the trips need a new vendor. I took one trip to Canada years ago with RCC's current

contractor and it was not great for a number of reasons. The person leading the trip had very personalized opinions for what aspects of a trip make a good trip, and it felt like he catered this particular trip to meet his own needs/interests. It was very pricey for the quality of the experience.

Please offer dog training classes.

pool available into late evening. non-time limited punch card for pool drop in.

prices have increased dramatically in recent years, especially for art type and cooking classes program more activities for seniors

Propose activities/schedules to attract more young professionals/families with young children. I believe most of the activities offered are for people who are retired

Provide (or at least communicate) more ways to interact. I don't know how many channels RCC has for communicating, don't know what's available. I just walk across the street to my center every once in a while and see what's new on the wall or in the classes/program schedule.

Provide a ping pong table at the Hunter's Woods Reston Community Center

Provide additional after school programming or weekend programming for kids. Get new instructors (fresh faces) for some of your ongoing classes and offer new, interesting programming for kids and adults. So many of your programs and camps have the same people teaching year after year and these folks are just teaching the same stuff. Half the time, the program descriptions don't match the programming which is frustrating.

Provide classes/courses for residents, particularly seniors. Various kinds of music lessons would be great for all. Also, the prices for performances should be lowered, especially for kids, low income residents and those on a fixed income.

Publish quarterly e-mails with RCC offerings.

Reflect modern life. Connect with other Reston organizations, Reston Little League, or Reston Soccer for example and not just to rent out rooms but so they can use the RCC for some sort of activities.

Reopen the pool! Not a criticism, just to let you know how much I miss it!

reopen the pool, more trips,

Reopen the pool. :)

Run a shuttle between community centers

Safety of Hunter Woods shopping center is a serious concern.

Same as I said above. More shows and trips for adults. And more trips outside of the wdc area.

Schedule more classes in the evenings

Schedule more family and kids programs on weekends

schedule more performances in the afternoon, rather than at night

Schedule someclassesllaterinday

See earlier answer on Tai Chi

see previous comment

See previous response. Also, emails for special events would be great.

see suggestions above

Send email reminders or put events on RestonNow/Patch calendars. Offer discounts close to dates if not sold out.

some seniors still work! Please consider scheduling some senior activities/classes in the evenings or weekends

Sponsorship

Standing member ships for woodshop. Comparable Makerspaces (NOVA Lab & Makersmiths) charge 50 per month.

Stop assuming all over-55s are retired!

Tailor more classes and programs to adults <50 and for children.

Take away the automatic tax on residences and make the RCC a pay as you go organization. If it can't survive, it's not a problem becasue there are many other services available in the area. The only other thing that will make me use it more is retirement when I'll have more time. Also, if I have the choice now, I go to Loudoun for many of the benefits RCC provides. Loudoun is less crowded and their facilities are nicer.

Tell South Lakes to give less homework! :) Have some great one-time workshops that are not too expensive. Have drop-in activities like Ping-Pong, available at a couple of different times each week for different sets of users. Make the OLLI lectures a little bit earlier. Have more matinees for professional series. (I didn't check above that times are inconvenient because many times are perfect. But some times are not. I can mostly do things during the (school) day, and evenings are harder, even on the weekends, because we get worn out.)

The drop-in classes are too crowded to enjoy. The breaks between sessions are often too long. The smaller room at Lake Anne is awful, crowded, poor lighting; I stopped taking a class there bc I didn't like the room. Ambiance/aesthetics matter.

There should be a sliding scale fee for reston residents. For example, some families don't qualify for the scholarship but don't have the money to send their kids to camp and programs because it's cost prohibitive at full price. We need to help hardworking middle class families Whose income is considered too high for financial aid and not high enough compared to the 6 figure double income earners. The families in the 50k- 99 k income range, kids really suffer so their participation is limited. Its all or nothing. Either be on welfare and get everything for free or make above 6 figures so you have no problem paying for everything.

Time is an issue. Weekend classes in pottery and clay sculpting would be good. I would like to take an oil painting class, but music and clay are priority interests at the moment.

Transportation picking up elderly and taking home.

Upgrade your catalogs/signups to modern standards. The current system is unwieldy and not user-friendly.

vary class schedules

Vary timing of popular programs

We are looking forward to the pool opening again

We need better choices for classes and programs with good .prices. Current classes are not good and have high costs.

We use it so much!

We want more information about programs and classes

We were very active RCC fitnesses programs users until you closed the pool for renovation and we had to join the Y. We don't think we will be back, we like it there. As for other programs, I don't know.

Week end classes

What RCC is offering is commendable

When celebration a party let the DJ bring all his equipment. I don't like to use the speakers that Reston community provide.

Workshops of interest are usually on days and times I do volunteer work (not your problem). Swim fitness classes usually in early morning - an issue for me.

Would like more drop in fitness classes

You're doing a great job!

24/7 police presence!! Or at least when the facility is open. This one change will make a HUGE difference in people using the facility.

A bigger performing arts stage.

a gym added, the kitchen updated, and more seating seating areas with tables for talking with friends while enjoying coffee and reading. A high top seating area with charging station

a gym area with some weight lifting machines. also, some additional art facilities such as labs for jewelry making classes.

A kitchen/breakroom with hot water/coffee, etc. for staff that can be used throughout the day regardless of cooking classes that are scheduled.

A room with workout equipment. A yoga studio with wellness-related classes, a spin (cycle) studio, nice showers, and locker rooms, sauna, hot tub, lap pool, and a juice bar with healthy baked good and nice seating area. Also, an area for indoor dog training classes with agility equipment. And more outside events with open markets for farmers and articents and maybe food. And outside music and entertainment like they have at Lake Ann and Reton Town Center.

A salt water pool

A total remake of the shopping center. Make front door of center more handicap friendly.

A workout facility; an indoor basketball court; remove the open spaces; improve utilization of current space. Most people in this area pay for a gym membership. If RCC HW had a gym facility (not in some windowless basement), more people may use it. Think like the county rec centers, which we don't have because we have RCC. We pay into this but we receive very little in return.

Acoustical sound of the performance hall

Acoustics Acoustics

Add a fitness center. Please!

Add a playground.

Add more handicap spaces out front

Add space to do cooking classes and renovate the pool area but I know that's being done. Have a nicer space to just hang out and read or meet others

additional class room space

Additional outside lighting

An indoor track somewhere would be great.

an updated/expanded kitchen so cooking class could allow us to actually cook

Aquatics renovation is a welcome change

Art and clay studios

art studio space; more comfortable space to sit and relax with friends

As stated please add an art studio (painting) to hunters woods!

Barrier between the open area and the smaller meeting rooms on the side. The noise from people in other parts of the community center is very distracting when there is a performance or presentation in the open area.

Better acoustics for concerts in Great Room!

Better acoustics for musical performances

Better acoustics in Community Room

A better way to segment off the Community Room to make it more private when private functions are being held

Better acoustics in general room

Better concert venue

Better cooking classes!

Better lighting in shopping center sidewalk to/from; security guards on patrol

Better lighting, easier walkways, and general sprucing.

Better noise control when music is in the main area and meeting are in the rooms

Better performance space for the Reston Chorale

Better registration process

Better sound acoustics in ballroom

Better sound in large room

Better sound management in the large area. Too much sound deadening creates poor acoustics

bigger kitchen. The cooking classes for kids were always very crowded. Can't wait to see the new pool!

Bigger theatre? Then share it with SLHS or Langston Hughes MS which all have theatres that are too small.

Brighter dance studio, warmer pool

Brighter lighting, more modern decor and furniture, offer a coffee/cafe area.

Bring it up to date, it does not seem welcoming.

Continue availability of community space, aquatics,

Convert space to support athletic programs, better control / security at the entrance

Covered walkway to street for car pickup.

Create a space for Ping Pong table

create cardio fitness room in place or large open common space upstairs

Don't know

Don't know

Don't know

Don't know - glad the pool was just done.

Availability of chairs/ screens and equipment with meeting room rentals

Don't know, haven't looked at it recently

Enlarge pool , more meeting rooms. Turn RCC into a Fairfax county rec center since dranesville district has none.

Exercise classes

exercise equipment or at least classes

Exercise room

expand programs entailing wood shop more

expand senior programs

expand size to include indoor basketball and tennis simply too small should be similar in size and facilites to other county community centers

Expand theater to allow large group such as Reston Chorale to sing on stage there in the theater.

Expanded hours, exercise equipment, sauna

figure out the parking problem, but options seem limited.

Finish fixing the pool.

Build a real gym (physical fitness...like Herndon's)

Finish the pool and keep the facility in good shape!

finish the swimming pool and locker rooms. Will there be a sauna in the new locker rooms? Finishing the pool.

fitness center

Furniture update

General updates, new carpet, new paint, etc.

Get a plexiglass cage to enclose drummers at Center Stage events with full kit drums. This will give the audio tech much more control over sound levels.

Get it out of Hunters Woods. I don't feel comfortable with my wife taking my girls to swim practice after dark.

Get out of Hunters Woods or get real about the problems of the area it's in. The crime and perception of crime is a huge deterrent to participation. It doesn't matter how fancy the pool renovation is if people don't feel safe to use the facility.

Glad pool is being updated. Might like security outside there given recent incidents.

Gym equipment at either facility.

gym facility

Happy to see the pool renovated - and hoping that it will include a more kid-friendly space as well as a warmer environment overall, as the previous pool was always very chilly. Overall, more of a reason to come more often, like a fitness center or more kid/family activities that are communicated and advertised. Any improvements related to safety would make it more likely for us to visit, as the area has become more dangerous in recent years.

Have less open, wasted space which could be better utilized for classes and workout facilities. Increase the size of the auditorium/CenterStage space, as it is small and has limited seating.

Haven't participated recently

Hnters Woods is okay

Honestly, it could be completely renovated, would love a full gym with fitness capabilities, similar to Cub Run Recenter

Hurry with the pool!

I am happy to see the pool renovations and trust they will be of high quality and welcoming to lap swimmers.

I appreciate the pool renovation that is underway.

I can't wait for the pool renovation to be done. I don't know of anything else that desperately needs done.

I like it now

I love the Hunterswoods facility

I think these should be driven by demand and wear and tear.

I will be happy when the pools are finished.

I wish the parking were closer to the building. The CenterStage is very nice.

I would like to see it operational. The pool was closed for too long

I'm not oriented to that facility and seldom go there.

I'd like an update to the structure; removal of RCC from Reston and incorporation into FFX County's other facilities.

I'd like to see some of the fitness programs move back to Hunters Woods

I'm excited about the renovations to the pool

I'm excited for the pool renovations. I'd like to see a quiet study room with comfy arm chair and tables and chairs for people to work in silence.

Improved restrooms, more fitness space, more dressing room space.

Incorporate more green construction. Gardens/green space. Security.

Increase handicapped parking space.

indoor track

Interior refresh, it's showing its age

Is there work out equipment?

It needs a make-over. It just feels old and dusty. What's with the dance floor in the middle? I never understood that.

I've experienced some HVAC & lighting issues in some of the meeting rooms in the past.

Just don't let things (maintenance and upgrades) get beyond you or it will become too expensive. Keep up with everything.

Just keep it functioning. I'm not aware of problems, but I usually go to Lake Anne RCC except for shows. We don't really use the pool, so I wouldn't know about that. The main space is wonderful. We keep meaning to go to the ballroom dancing, but haven't had a chance. Maybe someday.

Just keep the place looking good! Also, if it could be done without adding to the facility's footprint, adding more meeting spaces would probably be appreciated by the local community. Meeting space in Reston is scarce!

Keep it nice.

Keep the building functional

Land-based exercise options

larger auditorium

Larger Concert venue

larger main space

Larger Performance space

Larger performance venue to accommodate more types of performing artists!

Larger performing arts theatre. Less outside programming so local groups could have more access.

larger rooms for exercise classes

Larger rooms for musical groups to practice and perform.

Lighting and security

Looking forward to reopening pool

looking forward to the lap swimming and drop in pool class situation when it re-opens.

Looking forward to using the new pool

Make better use of the grounds--especially in back.

Make outside area cleaner and safer.

Make surroundings safer

make the area safer!! I hesitate to sign up for evening classes at that facility because I don't always feel comfortable walking back to my car alone.

make the big Community Room not so wide open to folks transiting it to reach other areas of the building. It is VERY distracting during performances, for example.

Make the seating (chairs, legroom) larger in the auditorium

Making the area feel safer.

Modernization of Center Stage

modernize lobby

More areas for displaying art and better lighting there. There is always a glare so you have to move a bit to see the artwork clearly.

More art studio

More arts classes

more bathroom space, especially for women. Perhaps some classroom space for exercise. Do NOT change the theatre. It's a nice size for music and theatrical events and for lectures.

More bathrooms, add dance classes (swing dance)

More classrooms, bigger kitchen, better safety. Dance classes for children & woodworking are not de conflicted; lack of safety at backdoor - adults leave it open sometimes - very dangerous. Layout in area near woodworking is labyrinthine & not conducive to ease of

movement.

More comfortable seating in the performance area.

More drainage

More fitness equipment & classes

More group event space

More rooms for childrens classes

More security

More security guards around the perimeter

The whole facility feels dated.

More stores! I do miss the Dairy Queen.

More swim lanes. Hot tub. Sauna.

More technology updates and modern conveniences

More welcoming front - behind a shopping center? Build a fitness center

E3aHW- What updates or renovations would you like to see done to the Hunters Woods facility?
Music equipment.needs improvement.the staff doesn't know how to operate when we ask
them they don't know what to do.
n/a
N/A
N/A
N/A
na
Need better space for Reston Chorale concerts
Needs to be more flexible to allow for ease of community use, multiple small events at the
same time, concessions, etc.
New mural on history of RCC in lobby. Better lighting in public spaces.
New pool updated rest
new risers for choir
No suggestions. I just recognize that this type of facility is important to provide low cost
options to residents.
No way to expand in current space
None
None
none
none
None currently- unless you want to take a look at some of the original wood beams outside to
the right of the entrance.
None that I am able to suggest.
none that I can think of
none that i can think of at the moment
Not as dark and old looking, more modern, more inviting spaces, less people milling around outside and in the lobby. When small children are there for camps, that was a concern of ours.
Not sure
Not sure
Not sure.
Nothing specific. Just keeping up with maintenance and adding environmental features to
save energy, etc.
Outside evaluator to assess the property so that we can be intentional about making sure the
facilities are around in the future.
Parking
Parking
Parking
parking is a bit of a hassle, but it is what it is, you're bound by the facility and its location.
Parking!
Parking, more art classes for adults, more water fitness classes for adults, water running.

3aHW- What updates or renovations would you like to see done to the Hunters V acility?	Woods
hysical therapy bars in the pool	
icnic area; flower garden	
ool	
ool	
ool	
ool and locker rooms	
ool locker rooms	
ool made nicer and more fitness studios made available	
ut water bottle fillers on all water fountains especially the ones near doors so runners	can
op in.	
ool renovation about to be completed	
ool, Fitness Facility, more parking, updated state Of the art event space	
retty good the way it is. Clean. Good restrooms. Usually sufficient seating capacity fo	r when
e attend. Biggest problem we have had is occassional "SOLD OUT" and last minute se	
ot available and have to leave. Fortunately this doesn't happen too often. It's often pr	
ull, but we do get seats.	,
ut an actual workout center in there so people won't have to go all over Reston just to)
vorkout	
ut in a weight room!	
edo indoor pool	
egular Maintenance.	
emove some of the sound baffles in the performing space, the 'dead air' and lack of	
coustics ruins any music performances!	
eopening the back parking lot (after pool renovations are done) and reserving as many	/
paces as possible for class/event participants	
estrooms not adequate hot water. The faucets put out a spray of water that takes q	uite a
hile to heat. It suggests that the water pressure is lacking.	
oller skating nights.	
afety - several incidents where police involved in front of community center makes cor	ncern
or parents of small children attending camps in summer	
afety measures —- more security guards walking around. Doesn't feel safe.	
afety of the shopping center - concern to leave children there for camps with increase	d
rime. Was concerned by homeless that saw coming into RCC same time as kids camps	5
ecurity	
ecurity cameras and more police. Hunters woods is scary	
ecurity in and around the building	
eems like we just went through a renovation.	
omehow some way make it a shorter, warmer less icy walk to and from the pool to the	è
arking lot in the winter.	
ometimes when all of the rooms are rented out, too many people are in a small room	
pace for exercise classes	

Speakers in the rental rooms

Swim facility update is really appreciated

Swimmig Pool

Swimming finished sooner

Swimming poor.

Tear the whole thing down, and start with something that can offer more for the community. The air conditioning/heating units make it difficult to hear in the meeting rooms. Quieter or

silent systems would be ideal.

The center room is acoustically very difficult for musical performances. A room like at Lake Anne is better, but both are too small. Better acoustics needed and/or larger performance spaces.

The CenterStage is too small and frequently booked very far in advance.

The continued upkeep of facilities is good- I would hate to see it lessen...

The pool

The pool is a great start.

The pool is a great update! Looking forward to it! It would be nice if RCC had some outdoor recreation areas/green space...parkour, perhaps?

The time and money spent on the pool renovations really yielded very little improvements to the facility. Reston and the Hunters Woods District (and SLHS) still lacks a competitive swimming and diving facility. Parking is inconvenient. Safety, in dark hours especially, is a great concern. Facility is lacking adequate space and is old/outdated.

The wood floors in main area need to be refinished.

New non fabric furniture chairs.

Get rid of carpet areas and have tiled floors.

They just completed the pool renovation which was needed

This facility is dark and dated. Recreation facilities now are light filled and airy, this one seems closed off and segmented. The elevator scares my kids because it is small and old.

Those in current plan.

To offer more classes there and organise more events. Most of the events are located at Lake Anne.

TRAILS and LIGHTING!!!

undecided

Unk

unsure

Updated (currently in the works, I understand) and expanded (less important than murals. I understand) pool facilities.

Updated aquatics class offerings with instructors

Use it so infrequently that I can't answer

Very difficult to get small room reservations, despite signing up the first day opened..

waitng for the pool

Water bottle filling stations at each water fountain

Better acoustics in the community room

water fountains that can also be used to fill water bottles

Weekly

whenever I drop my son to swim, I like to have a quite study area to reading or work on my computer. The wifi is not very efficient.

Wish it was larger.

Wish you could take down the sound buffers in the multipurpose room because it makes singing in it awful. I realize the need for sound control for large parties.

Work station rental spaces; better outside patio areas and park space; handicap car drop off access for those with friends who have mobility issues; digital sign on Colts Neck to alert people to events and activities; a green mall area on the Hunters Wood shopping center, more trees and more visible security.

Would be great to have a larger stage, more seating, and a nicer ambient look and feel for the Reston Chorale and other live production performances.

Would like to see fitness programs offered at Hunters Woods and not just at Lake Anne

Yes, but I dont want this to cost us more on the fees or HOA cost.

E3aLA- What updates or renovations would you like to see done to the Lake Ann facility?

...more parking?????

A bit of a facelift, kind of stuck in the 70s:)

A green room space available for performers,

a lounge area to sit with friends

A room with workout equipment. A yoga studio with wellness-related classes, a spin (cycle) studio, nice showers, and locker rooms, sauna, hot tub, lap pool, and a juice bar with healthy baked good and nice seating area. Also, an area for indoor dog training classes with agility equipment.

Acoustics and space

Acoustics in the main room

Add a pool.

Add more handicap spaces.

Art studio

Art studio: better lighting, screen, tables

Bathroom updates

Being able to swim in the lake will be great

Better equipment for certain classes

better lighting, more room, video monitors with computers to help in the display of presentations and online content

Better soundproofing in the rooms for exercise classes could be nice when you have a peaceful class like yoga in the room next to an active loud class like zumba.

better temperature control in fitness rooms; secure the ceiling fan so that it doesn't wobble Better temperature controls for yoga classes. Often too cold or too hot.

Bigger classroom

Bigger rooms for fitness.

buildings definitely need refreshing

Cannot think of any

Cleaned up! Power wash everything! Make space beautiful. Fix sidewalks. Garden area. Its drab and dirty.

Conduct more drop/in classes at Lake Anne I.e. Mah Jongg

Continue availability of community space

Continue to put money into the quality supplies for all the art rooms.

Control roof leaks

Cooking classes!

Daytime dance parties for parents and kids.

Dimmer switches on lights in fitness studios, more reliable speakers for music, easier registration process.

ditto

Ditto

Do not have an opinion on Lake Anne facility

do not know

E3aLA- What updates or renovations would you like to see done to the Lake Ann facility?

Don't know

Don't know

Don't know - never been there, since we live a few blocks from the Hunter Woods facility. Don't know

Don't know

Dunno

enlarge Lake Ann facility

Enlarge pottery studio

Exercise equipment

Exercise space

expand ceramics studio, offer more glaze colors and types

Expand into store next door to add classrooms. Partner with companies in region who have underused meeting and conference room space.

Expand to larger room if adjacent space becomes available.

First of all, I wish that the governing board of the RCC would more heavily consult with the arts administrators before any big changes to the physical plant are made. There are visual and artistic concerns that have been overlooked when decisions have been made by those who do not necessarily have a strong visual arts background. An example of this is in the decision to remove all the extra doors on one side of the JoAnn Rose Gallery in order to replace those openings with a wall and TVs. While to some, that might seem a practical decision, to artists using the gallery, it has changed the visual access to the gallery from the hallway, closed in the space, and made the demeanor of the space to that of a meeting room first, art gallery second.

Secondly, the physical plant of the Lake Anne RCC should be checked for mold issues. There have been occasional leaks in the building which has resulted in a sweet musty odor. Artwork hanging in the gallery for a month comes home with a strong moldy odor. The JoAnn Rose Gallery is maintained very nicely from a visual sense. This mold issue is a problem with the building itself and may need outside professional care from a mold company.

Fix potholes in parking lot!

Fix the a/c, heating and overhead fan in the yoga room. It's either too hot or too cold. The fan usually will go on for a few minutes and then stop completely.

Free weights added for a strength training class

Get rid of the roaches

glass fusion lab

Good maintenance!

Have a 2nd floor big performing arts auditorium

Have only been once to see my friend's art

Haven't been there in awhile.

Haven't been there recently.

Haven't been there yet, want to take yoga

E3aLA- What updates or renovations would you like to see done to the Lake Ann
facility?
I do not go o Lake Anne as often so I can't really say I don't even know what they offer there.
I don't go there. Hunter woods is right behind my house
I don't regularly go there
I don't know
I don't know
I don't know of anything.
I have not been in the facility in years and it's on the other side of Reston.
I know very little about the LA facility.
I like the Lake Anne facility
I think these should be driven by demand and wear and tear.
I'd like an update to the structure; removal of RCC from Reston and incorporation into FFX County's other facilities.
I'd like to see a quiet study room with comfy arm chair and tables and chairs for people to
work in silence.
i'm not really familiar with the lake anne facility.
Improve restrooms
Increased ceramics space. Add glass kiln and art space.
Indoor tennis
It is difficult to hear in the large Lake Anne RCC meeting room when the air
conditioning/heating units
are on. Quieter or silent systems would be ideal.
It is gloomy inside
It would be nice if it had more space, but I understand that it's limited in the plaza.
It's needs to be cleaned, new walkways, and maybe some nicer landscaping. It looks a bit tired though the architecture is great.
It's a great facility and location.
Its very small and the work-out spaces are inadequate.
I've been in the facility, but haven't attended anything there, so hard to say.
l've only been in there once, so I can't say.
Just don't let things (maintenance and upgrades) get beyond you or it will become too expensive. Keep up with everything.
Keep art rooms up to date.
Keep equipment clean
Keep it nice.
Keep the building functional
Lake Ann seems fine
Lake Anne desperately needs renovation. But residents nearby stop it every time.
Lake Anne is a bit worn but it's fine for what it offers. If the Lake Anne area itself gets
upgraded, that will be the time to upgrade the RCC facility there as well.

E3aLA- What updates or renovations would you like to see done to the Lake Ann facility?
Lake Anne needs more of a presence at the entrance. For a first time participant, it's difficult
finding the facility. The classrooms are dark with low ceilings and no natural light. There is no
pool so we only have hunter woods for indoor swim lessons.
Lake Anne space is just right
Larger ceramics facility
Larger fitness class rooms
Larger fitness rooms. Better ventilation.
Larger performance rooms
Larger space
Larger space and kitchen
Larger spaces
Larger studios
larger studios
Larger work out rooms for classes with high participation (Zumba, as an example).
Less drainage
maintain existing facilities
Maintenance on area outside the center. It is not a great use of space. The pottery classes are
really crowded. Small classrooms are not flexible.
Make the kitchen an option for cooking classes. Modernize
Moe rooms for meetings an classes. More art classes for adults
More art studio and space for people to do drop kin art
More arts classes
More classrooms, dance space,
More concerts and evening events.
more exhibition space for 3 dimensional art
More frequent laundering of yoga blankets.
More meeting rooms and art class rooms and exercise rooms.
More parking
More room for aerobics classes
More space for fine arts classes! Dedicated parking? New businesses make parking very
difficult for going to classes in the dark!
More space for yoga
More space, indoor swimming pool, plays and concerts at the lake Anne facility
More space. Maybe a room with some exercise equipment?
More storage for student art
More technology updates
N/A
N/A

E3aLA- What updates or renovations would you like to see done to the Lake Ann
facility?
N/A
N/A.
NA
na
needs to be in concert with overall redevelopment of Lake Ann
never been to Lake Anne facility
Never been to Lake Anne facility.
No carpet do all tiled floors, it's cleaner.
Clean the exercise rooms more regularly, wipe down equipment and provide anti back wipes.
No comment
No familiar with the Lake Anne facility.
No suggestions
no updates needed
none
None - Lake Anne is the best!
None that I am able to suggest.
none that I can think of
none that i can think of at the moment
Not as familiar with that facility - sorry!
Not as familiar with this space.
Not familiar with lake Anne facility
not go that place
Not sure
Not sure
Not sure
Not sure.
Not sure. Is there a theater at Lake Anne. A large arena stage would be welcome there I'm
sure.
Not sure; I've only been there once.
Not surev

E3aLA- What updates or renovations would you like to see done to the Lake Ann facility?

Nothing. Good facility.

NR

outdoor SEATED facility for talks, music, etc

Outside evaluator to assess the property so that we can be intentional about making sure the facilities are around in the future.

parking

Parking lot is horrible (potholes and not enough parking spots) and I feel unsafe leaving art class at night-which is why I prefer daytime classes

PARKING TRANSPORTATION

Pave the parking lot!! Make it look more inviting- use artistic talent to create some art at Plaza - needs some color and style other than Eastern Bock.

pools/swim classes at Lake Anne; hot tub; larger rooms for exercising; movie theater; Center Stage; picnic area

Precious metal casting facilities.

Pretty good the way it is. Clean. Good restrooms. Usually sufficient seating capacity for when we attend

Put in a weight room!

Put water bottle fillers on all water fountains in both buildings

Really good sound-proofing, or stop allowing loud events in the gallery. It is unfair to staff and bothersome and unpleasant for other visitors. Similarly, it was shocking when there were renovations to see staff forced to work in unsuitable environment, and we have seen similar situations when there are other problems in the building (staff working in what seem like inappropriate work conditions). Renovations should have been done as they do (or hopefully do) them in schools, ensuring any functioning parts of the building are free from pollutants and excess noise. Also, it is sad that the small rooms that used to be able to be rented out by families, etc., at a reasonable rate are now unavailable. We used that several times, and it would be great if such space could be added (at Lake Anne and/or HW). Similarly, it would be great if perhaps the art workshop could be rented by small groups, if necessary with a staff monitor.

Redesign the studios used for fitness classes — such as the construction of a moveable or folding wall — so that classes of both larger and smaller sizes could be accommodated.

Regular Maintenance.

Repave the parking lot

Better signage from the parking lot showing how to find LACC

rooms are too small for some fitness classes - too many people

Safety of the shopping center - was there when fight broke out in front of RCC and police called

Same

Same as above

Same as above

Saturday Morning coffee donuts like at Hunters Woods.

E3aLA- What updates or renovations would you like to see done to the Lake Ann facility? Security

See above.

See above. Although is slightly more updates than HW.

Seems fine as is.

slightly larger and more classrooms for exercise. But keep the facility at Lake Anne. it's very convenient.

small room to rent out

sound system

sound system needs upgrading-it's poor

larger space for exercise classes

Speakers, Shaded windows

Sufficient parking

Tear it down and leave the rotting husk of Lake Anne.

That facility should be replaced. Find a better place. It is a depressing facility. If you don't want to move, come up with a major design of the space. It is the last place I would want to go to at Lake Anne Center.

The Art Lab is a little rustic and not warm and cozy. It has a cold feeling resembling a factory.

The artists' solo shows are wonderful. Some times I wish I could buy some of the school kids' artworks as they can be so colorful and amazing for their age. Will I ever be able to buy some of their work.

are so mature

The entire Lake Anne plaza needs renovation! The parking lot is in horrible shape, and the plaza facilities appear maintained just enough to keep functional.

The fitness rooms used for the drop in fitness classes need to be larger

The Halls

The women's bathroom has newer toilets but the whole room could be so much nicer and more pleasant. Herndon's rec center is a good model. I mean, a little paint and accessorizing might improve it a bit. See previous answer re. the small fitness room.

Those in current plan.

Totally unaware of any activities that take place there.

Update bathrooms.

Updated restrooms

Updates to the entrance. It doesn't look very welcoming to passersby.

While "homey," it could use some "spiffing up." More rooms - if adjoining space becomes available.

Would like to be able to purchase tickets for Center Stage at Lake Anne

Yes, but I dont want this to cost us more on the fees or HOA cost.

Add a fitness center

Add a gym and lower the price on the pool

All the above.

allof the above- a bit o each depending

Any renovation of facilities should come from this. No new taxes and no deals with Boston Properties, which would almost certainly double or triple fees and gouge us for parking as well. If that happens, expecty boycotts as RTC has been boycotted by many.

Augment the pay for instructors

Better instructors for some of the classes

Build a decent concert venue

Build an endowment so that RCC could be self sustaining and not rely on tax dollars.

Build bigger/better facility. Performing arts groups are struggling because of lack of venue space.

Change the Hunter Woods facility to allocate more space for swimming and sauna/steam room, less space for "arts".

CLEAN AND UPGRADE THE BUILDING.

Close

Close RCC and cease the tax

collaborate and create a larger venue

combination of above

Consider lowering tax rate

Continue to increase access and rsepond to community needs. Invest in other

programs/partnerships that meet needs.

continue to offer high quality programs and advertise more

Create a higher-value facility

Create green rooms for performers

cut operating costs

Decrease the tax rate from 4.7 cents per 100 dollars.

Disolve RCC as an entity separate from FFX County Rec Centers

do all of the above three choices

Don't raise my taxes

Eliminate RCC tax district and change facility to be a Fairfax county rec center .

Eliminate STD5

Expand to offer programs to immigrant families residing in Reston

Experiment with all the above.

figure out a novel way to pull people in and let them know what is going on. We no longer read newspapers or read the mail coming into our mailboxes. You can increase programming all you want, but if people don't know about what is going on, they won't come.

find a new venue

Get rid of tax district #5

Greater outreach, I'm totally unaware of all of this

Hard to chose between the first two options-- it critical that these programs that are so enriching not be limited to those with \$\$

Health club like facility for us to use, and wellness classes like yoga and also more dog training.

Hire and pay for more competent staff in RCC.

Hire off duty Police Officers to keep the area safer.

improve existing

Improve infrastructure!

Improve safety with police cooperation

Invest in schools in Reston

invest it for unexpected repairs

Invest the money in infrastructure improvements that will create long term gains (specifically building improvements) or invest the money in a reserve fund that could be used for larger expenses so that the tax rate wouldn't have to increase in the future or could increase at a slower rate. Don't overspend a windfall, act like it's not going to last instead and make sure you employ long term thinking and strategies to lessen the impact of the tax rate on Reston residents who are already struggling.

Just don't

Keep doing what you're doing. DONT build another building.

Larger arts venue.

lower prices for seniors

Lower property tax- it's ridiculous

lower resident's fees

Lower tax rate for residential properties and maintain for commercial

Lower Tax Rates for Residential properties; keep commercial rates

lower taxes

lower taxes

Lower the price/fees to Reston residents/increase the prices/fees to non-Reston residents

Lower the property tax rate.

Lower the tax rate

Lower the tax rate for residential properties; maintain it as is on commercial

Lower the tax rate for residential properties; maintain it as is on commercial.

Lower the tax rate for residential properties; maintain it as is on commercial.

LOWER THE TAX RATE!!!

Lower the tax rate.

Lower the tax we pay each year

More ambitious/expensive programs

more bus tours

More decent parks for kids (i.e. turf, , updated play areas)

More good music - not noise

more visibility

Most folks work. More evening exercise events

New performing arts center

No more taxes

not interested

Not sure Boston Property's will be on the lookout of the community interest. Isn't Boston properties who charges for parking at RTC making it less accessible?

Not sure, but costs are already low. Perhaps subsidize for low incone, but an across theboard cut seems unecessary.

NOTHING

offer pay what you can

Partner with Boston Properties to build a performing arts center

Police presence at HW

Provide more free programs.

RCC fundedd by tax district should be stopped

Reduce my tax rate. The benefit of living in this tax area doesn't equate with the value I gain in discounts if we sign up for a class. Everything you offer should be FREE if we live in the tax district given I am already paying \$300 per year to support the center.

Reduce RCC tax rate.

Reduce tax

reduce the tax

reduce the tax

reduce the tax

reduce the tax rate

reduce the tax rate

reduce the tax rate by the amount of new revenue

Reducing the rate of tax

Refund it back to the taxpayers

Reston needs a Recreation center similar to others in the county.

return it to the tax payers

Return it to the tax payers like me

Revert funds to Fairfax County General Fund.

Some sort of balance between the first two--lowering prices somewhat for accessibility plus increasing range somewhat.

Stop gearing such a large amount of programming to over 55 wealthy

STOP RAISING TAXES EVERY YEAR

Stop taxing residents.

Tax is too high for many. My home is now appraised at \$780000 so I am paying around \$400 for RCC and I went to two Reston Chorale events there in the last year. I am on a very low fixed income & cannot afford to go to most of the events. The middle class and elderly are being aged out. Reston Assn is doing a much more equitable job than rcc.

Tear the place down and stop taking my money

THERE are Many programs from GMu and other local universities , public facilites and some businesses that are free that could be added to RCC programming

Update the community centers to be less drab. Loudoun County Center's are more updated and modern.

we should not fund this with our taxes and using more taxes to do anything else is bad and wrong

Why don't we have facilities like Oak Marr? Where does our Fairfax County taxes for recreation go to? Why can't we have that money??

E11_6_TEXT: RCC provides a fee waiver program to help people with limited economic means still participate in RCC programming. Qualifying for fee waiver status is based on income levels. Those participants pay a nominal fee to enroll or purchase tickets or passes. Qualified fee waiver patrons with children may enroll them in as many summer camp programs as desired (paying a nominal fee per offering). To what extent do you favor continuing this type of program to provide economic accessibility to RCC? "Depends (please specify)"

As a single working parent I have in the pass struggle to pay and placed on waiting list. I have witnessed people bumped on waiting list on scholarships...I'm willing to pay but don't considere fare that some recipients of scholarships take priority when waitlists forms. I no longer participate if classes for my children...but remember struggling to "make it" sometimes

As long as there is also access for all members of the community,

depends on what % of participants take advantage of this...

Didn't know this program existed.

Don't care

Extent of support given and to which programming and how often

honestly i don't care. i cannot believe you get thousands of dollars from taxes AND charge a fee

I didn't know about this

I'd like to see stats about how this is used.

No handouts. If I have to pay to have access to this programming, everyone else should to. Designate a couple of programs as being free instead.

Not supportive if the end result is the after school programs equate to free daycare. I'm already paying \$1400/month for daycare... my \$300/year for the RCC shouldn't be used to subsidize something else

on how financial need is assessed

on how objective the it is in determining who qualifies

see previous question, do not spend any more money of developer's ideas of what they think Reston needs.

Some abuse this privilege

test

C1c_11_TEXT: Why have you and/or your household not attended a class, workshop, or event at RCC or an RCC-sponsored event in the past 12 months? "Other"

Age demographic of programs is either for the very young or geriatric group.

Difficult to find relevant classes for adults (many are for seniors only)

Difficult to register

either didn't know or not interested

events closed quickly

I forget about them, not enough advertising. I get the catalog, look at it, say hmm that looks fun but then forget.

Most programs are geared toward the very young or very old.

moved back to Reston

no particular reason. Why should I attend?

not interested in the offered activities

Not interested in the programs and events RCC offered

Not interesting offerings or classes were full

Pool closed

RCC is not the center of my universe. The area offers many other activities

Someone threw out my catalog of events

the pool is closed

Their speakers are community activist & racist

There needs to be a better varity and range of activites. Also the RCC Hunters Woods needs to offer fitness classes

Too much crime in/near Hunter's Woods Plaza

D2a_6_TEXT: Specifically, what kinds of programs or activities would you like to
participate in or attend more? "Other" Acquatics
Adapting to technical changes on computers, iPhones etc.
Aquatics classes when pool is finished.
as stated above
Civic engagement opportunities, really appreciated the cultural exchange series that was
presented this past year; political and civic leaders
Community social events, especially one-time events that don't require a multi-week
commitment. Things like the Halloween event, National night out, Letters to Santa, etc
events
Events that focus on people meeting people and gaining friends therefrom
Exercise facilities.
exercise types for elders
Fitness
fitness center and classes
Fitness Center if available
Fitness including swimming
Fitness/gym/indoor sport fields
free music performances
Lecture
Lecture series
Lectures
Love the take a breaks
more for seniors offered in eveningssome of us still work
More social activities for active seniors
Music
not sure
Not sure
OLLIE classes on day other than Wednesday
open studio time
outdoor nature related activities in Reston
pool
Pool and spa
precious metal casting
Seated exercise
Social support groups
speakers
Swim
Swim lessons
Swimming
swimming

D2a_6_TEXT: Specifically, what kinds of programs or activities would you like to participate in or attend more? "Other"

swimming

Swimming in lanes. Steam bath and/or sauna.

swimming pool

Swimming pool

teaching ESOL

teen woodshop programs

use of pool

Volunteer opportunities

Workout facility and pool (drop in swim in colder months)

E4_11_TEXT- Which of the following types of art content do you or other members of your household like? "Something Else"

Action Movies

All the things!

Always attend RSC performances!

Americana music, songwriters

Battle of the bands

Blues, Rock, Bluegrass music, events

Boston Properties has ruined the Reston Town Center. We don't need their money. Use a bond. We don't need to beholden to companies like them or Comstock.

Cabaret performances

Children's performances

Children's choirs; Gospel music; country music; family-friendly storytellers; family friendly improv workshop

Children's theater

Choral ensembles

Classes in acting, playing instruments, and voice

Classic music -symphony

Classical music

Classical music (e.g., chamber music, classical guitar)

community theater (Reston Players); performances by Reston Chorale

Concerts

Concerts

European countries have culture.

Game night, topic-specific festivals relating to music (blues, odd musical instruments, folk, programs integrating science into music (WHY instruments sound the way they do and how they are played)

handmade craft/art fairs

Historically-oriented programming

I don't think our government should be doing this. We should have more spaces for artists to do this themselves. I have never been intersted in ANY of the events Hunters Woods has offered in its theater.

I have never met a type of performance that I wouldn't try- I would never write off an entire "genre" though I have very been to performances that I didn't enjoy as I might have hoped

inexpensive or cheap or free

More chances for actors of color to audition for plays and films here

More covert events and easy listening

Musicals

N/A

nature related activities

none

none

None

E4_11_TEXT- Which of the following types of art content do you or other members of your household like? "Something Else"
None
none of the above
None of the above
None of the above
Not sure
Nothing listed
Open mic nights
Opera and operetta
Orchestra and chorale
performances by large orchestras & choruses (currently, once the orchestra & chorus are set
up in the Community Room, there's barely room for an audience!)
Plays, not musicals
Please don't have us pay for a new faculty then fill it with poetry readings/visual arts
displays/other indie exhibits which only cater to an incredibly niche crowd
Please don't let Boston Properties start charging for parking at RCC
Podcast live shows
Poetry jams young people
Poetry slam
Political debates, dance performance by area dance schools,
Pop/Rock bands, local/regional/national musical acts (solo and bands)
Puppetry (the sophisticated kind), and mixed-media innovative content. Also, I checked
everything above, but would definitely like more lectures. (Note: Below I say "somewhat
interested" in larger venue because I don't know if "larger" is a good or bad thing. I like the
idea of more, but not necessarily a shift to "large" events. Except perhaps for something like
bringing the Maker Faire back to Reston, or other festival-like or exhibit/fair-like things.)
Sign Language
Stop taxing us for this.
Storytelling
Tear it down and stop taking my money
Travel shows
Unique shows like abbreviated Shakespeare Company
Vocal performances by soloists or chorales
Youth/ Highschool showcases cabarets

F1_10_TEXT- What types of media do you use on a regular basis? "Something else"
Announcements from staff
Direct mail
Email
email
E-mail
email e-flyers
emails catelogue
Emails from groups in Reston that I subscribe to.
Events sites
flyers at RCC and library
Google; fcps education; friends & children.
I seek out program listings as print booklets or PDFs and look for classes of interest.
independent journalism
Internet search engines when I'm interested
LinkedIn
Local information
Mailed flyer from a venue
Music streaming
Nextdoor
Podcasts
print & tele broadcast limited. Mostly computer, phone, android.
program catalogs
Public radio is a major source of info for me. Facebook keeps me nudge about current events
Quaterly RCC booklet
RCC catalog
Rcc catalogue
RestonNow, RestonPatch
word of mouth
YouTube
YouTube

F2_6_TEXT- Which of the following local broadcast TV stations do you regularly watch?	?
"TV Station not listed"	
22,26 32	
22; 26	
26	
26	
26, CNN	
603	
Animal Planet	
BBC America	
CABLE NBC	
Cable news	
channel 729 and 230	
Channel 8	
Cnbc	
CNN	
CNN, BBC	
CNN, MSNBC PBS	
CW	
CW, USA, MSNBC, WETA, MUSIC STATIONS	
Fox News, Smithsonian	
Fox News; ESPN	
Have cable	
HGTV	
HGTV	
Local PBS station	
MPT	
MPT	
MPT. BBC. PBS	
MSNBC	
MSNBC, npr	
MSNBC, PBS	

^{22_6_} TEXT- Which of the following local broadcast TV stations do you regularly watch 'TV Station not listed"	?
MSNBC, WETA	
MSNBC,WETA, PBS News, but WAMU is on a lot.	
NPR	
NMC	
PBS	
bs	
bs	
PBS	
bs	
PBS	
PBS	
PBS	
bs	
PBS	
PBS (2 stations)	
PBS 20,26.32	
PBS 22, 26, 32	
PBS 26	
PBS 26	
PBS 26 and MPT 22	
PBS and BBC	
PBS CNN	

F2_6_TEXT- Which of the following local broadcast TV stations do you regularly watch? "TV Station not listed"
PBS cnn msnbc
PBS CNN MSNBC BBC
PBS For News st 7:00.
PBS stations
PBS stations WETA and MPT
PBS, CNN
PBS, HGTV, Tennis Ch
PBS, MD or DC
PBS, MSNBC, CNN, TCM
PBS, Netflix, Prime
pbs, sometimes; weather channel
PBS, WETA
PBS. MPT. CNN
PBS. CNN
Please don't advertise on TV - waste of money
public stations, 26
Public tele
public television
Public tv
rarely
seldom watch TV, ch 7 or CNN for news
Univision 14
WDVM
We do not watch TV at all
WETA
Weta

F2_6_TEXT- Which of the following local broadcast TV stations do you regularly watch? "TV Station not listed"
Weta
WETA & WETA UK
WETA 26
WETA 26
WETA 26
weta and nhk
WETA AND WAMU
WETA UK, PBS
WETA, MPT(2PBSstations), MSMBC, CNN
What is the relevance of this question.
WNED, MPT

F3_10_TEXT- Which of the following local news outlets and magazines (online or in print) do you regularly read? "Local news outlets/magazines not listed"

Wtop, Loudoun Now

F4_12_TEXT- When you listen to local radio stations (including via satellite	e radio), which
of the following stations do you typically listen to? "Radio stations not lis	
101.1	
101.1	
101.1	
101.1	
101.1	
101.1	
101.1	_
101.1 WWDC	
102.3; 96.3	
102.7	
105.1 WAVA	
107.3	
107.3; 97.1; 92.5 Wink FM	
570 am	
39.3	
39.3	
39.3	
39.3	
39.3 WPFW	
90.1	
90.1	
91.4	
91.5	
91.5, Baltimore	
91.9	
91.9	
91.9	
91.9	
91.9 and 104.1	
91.9 wgts	
91.9 WGTS	
91.9 WGTS	
91.9: Md PBS	
92.5	
92.5	
93.9; 102.3	
96.7, 102.3	
97.1	
97.1	
97.1	
/1,1	

F4_12_TEXT- When you listen to local radio stations (including via satellite radio), which of the following stations do you typically listen to? "Radio stations not listed"
97.1
97.1
97.1
97.1
97.1 WASH
99.9
AM 570
Broadway xm
CNN radio
DC 101
DC 101
DC 101
Dc101
NPR
Npr
Npr
NPR 89.3 Jazz and Justice
POTUS
Sirius Progressive radio
sirius xm
Sirius XM Satellite Channels 49 & 50
Sirrus
Sirrus
Sirus
WGTS
WGTS
WGTS 91.9
WJUR AND 104.1
WMAL
wPFW
wtop

F5_14_TEXT- How do you find out about RCC programs and activities? "Other"	
91.9 WGTS	
co-worker	
Local businesses	
Please don't pay to advertise	
RCC lobby notices	
Reston magazine	
Reston Museum	
Walking in RTC	
Website	

F6_10_TEXT- Outside of RCC programs, how do you find out about leisure-time activity options generally? "Other"
Brochures sent in post (hard copy) or flyers picked up at library
Church newsletter
Church, CertifiKID
Dullesmoms.com
Flyers at local shops that I frequent
Internet ads
kennedy center.org
Mailed flyers from venues
mailed schedules
mailers that come to the house
Mailings from venues
Mailings via P.O.
meet up groups
Meetup.com
Meetup.com
Northern Virginia magazine
Ocassional mailings from Kennedy Center, Wolftrap, etc.
organizations like Reston Association and Reston Runners
paper flyers, etc.mailed, avail. in libraries, RCC, other public sites.
RA magazine
RCC publications
Reston Now
seeing giant tents from the metro
Signs in my neighborhood
Washington Post & Washingtonian magazine
Washington Post weekend section
Wolf Trap website and mailings
womens club
WP
WP weekend section

G4_3_TEXT- Do you own your home or rent it? "Other"

Grew up in Reston> Parents lived there since [YEAR REDACTED] but I live in Ashburn and work in Reston.

I help a home owner pay.

Live with daughter

Neither

Parents own

G6_3_TEXT- How would you describe yourself [in terms of your gender]? "Prefer to provide own description"

Transhuman

G8_9_TEXT- Which of the following [work statuses] best describes you? "Other"

And student

I teach art classes Part time self employed

Retired, doing lots of volunteer teaching, etc., to help community.

small business owner

Stay at home parent who does volunteer work.

Volunteer

Volunteer at [PLACE REDACTED]

Waiting for the economy to tank

G8a_4_TEXT- Is your job located in Reston? "Other"

Delivery driver all over NoVa

Fairfax

Herndon

My job is in Reston, but slightly outside small district 5

Reston and other areas

self-employed

Several towns

Teach at various Fairfax County locations

G11a – What language is primarily spoken in your household?
Arabic
Arabic
Arabic
Farsi
French
German
Hindi
Japanese
Klingonese
Russian
Russian
Spanish
Spanish
Spanish - my wife is a native Spanish speaker (Ecuadorian)
TELUGU
Telugu
Thai-English
Ukrainian

G13_7_TEXT- With which of the following racial or ethnic categories do you identify? "Category not listed"
American
American
American
American Mix
Caucasion
Hispanic
human
Human Race - stop obsessing about race, you sound like trumpian Nazis
I am TIRED of these questions
I don't particularly identify
Italian American
Jewish
Jewish
Jewish
Turkish

Appendix H: Methodology

About the Survey

The Reston Community Center (RCC) contracted and funded the Center for Survey Research (CSR) to conduct the 2019 Reston Community Center Survey. The purpose of the survey was to assess awareness and support for RCC, to understand current and projected use of programs, to identify barriers to RCC use, to assess the level of support for a performing arts center, and to identify accessible sources for information on leisure activities.

Responses were collected by mail and online among probability and non-probability samples. The probability address-based sample (ABS) was based on all households in Reston, and ABS sample members were contacted via postal mail following a mail-forward design with a staggered invitation to complete online. The probability sample provides the survey's basis for statistical inference to the Reston population. To ensure all Reston community members could voice their perspectives and participate in the survey, non-probability methods were included in the study design as well. First, an open-source online version of the questionnaire was posted to RCC's website and available for any individual to complete. In addition, RCC had paper copies of the questionnaire publicly available for community members to pick up, complete, and mail directly to CSR.

Survey Development

On February 4, 2019, CSR presented a survey proposal to the RCC Board of Governors. Based on trends in response rate and cost, this proposal advocated for a shift in the survey design from phone (which was the mode used in the 2009 Citizen Satisfaction Survey) to a dual-mode design of paper and web. In addition, the 2019 survey proposal included non-probability methods as a supplement to the probability design. After receiving support from the Board of Governors on the initial proposal, CSR returned to Reston on March 11, 2019, to present a more detailed scope of work and budget to the Board.

Questionnaire Design

In early 2019, the RCC Board of Governors Long Range Planning Committee designated the following key topic areas for the 2019 survey:

- RCC identity and funding
- Programs and services
- Barriers to participation
- Facilities
- Communications

Together, CSR and Leila Gordon, Executive Director of RCC, developed a conceptual outline around the Board's topic areas. Using the conceptual outline and consideration of the 2009 survey, CSR prepared an initial questionnaire.

This questionnaire was pretested by a focus group held at RCC on June 4, 2019. RCC recruited participants, and CSR moderated the pretest. Twelve participants attended the focus group, where they were provided dinner and given \$20 as compensation for their participation. During the focus group, participants were asked to first complete the questionnaire individually. In group discussion, participants were then given the opportunity to provide feedback on the content of the questionnaire and pose questions regarding the intent of the survey. Based on pretest feedback, significant edits were made to the questionnaire, including clarification of the survey's purpose, reformatting of the questionnaire, and reorganization of questions to improve flow and facilitate conditional question logic.

The final questionnaire was formatted for paper and programmed online in Qualtrics. The questionnaire was available online in English and Spanish, and was available on paper in English, Spanish, Chinese, Russian, and Arabic. A full copy of the paper questionnaire can be found in Appendix E.

Sampling

As noted, the survey employed both probability and non-probability recruitment methods. The non-probability version of the survey was available to any adult interested in sharing their feedback and was not limited to residents of Reston. This open-access survey was important to allow non-Reston residents to still participate in the survey as RCC serves not just residents but also individuals who work in Reston. The probability sampling method is described in detail below.

Probability Sample

The population of interest for the probability sample was Reston residents. To reach this population, CSR purchased an address-based sample of residential addresses from Dynata, Inc. (formerly known as SSI or Survey Sampling International), a nationally recognized vendor for scientific survey samples. The sample is based on the address lists compiled and maintained by the U.S. Postal Service. The sample excluded addresses listed by the post office as businesses, vacant or seasonal homes, and P.O. Box addresses. The sampling vendor appended names of household occupants to the addresses where those were known, using data from white pages telephone directories and other sources.

In an effort to maximize the number of completes from all areas of Reston, the sample was stratified based on the Census Bureau's Low Response Score (LRS) of Census tracts into three stratum: Low response propensity, average response propensity, and high response propensity. Households in the low response propensity stratum were then sampled at a higher rate in an attempt to increase the number of survey completes from these seemingly harder to reach respondents. Likewise, households in the high response propensity stratum were sampled at a lower rate since a high response is expected from households in that stratum. Specifically, households in the low response stratum were

over-sampled at a rate of 1.083, those in the average response rate stratum were sampled at a rate of 1.033, and households in the higher response stratum were under-sampled at a rate of 0.896.

After refining the stratified sample to only include households within Reston (Small Tax District 5), a final sample size of 5,500 households was achieved. The table below presents the breakdown of the final sample across the strata.

Stratum	Category	Number of households in final sample	Percent of households within final sample
1	Low response propensity	1,336	24.3%
2	Average response propensity	2,571	46.8%
3	High response propensity	1,593	29.0%
	Total	5,500	100.0%

 Table 1-H. Sampling Stratification Summary

Out of the 5,500 addresses to which mail was sent, 464 addresses (about 8.4%) were identified as bad addresses and returned to CSR by the post office. However, since it is not known whether these addresses were actually unoccupied or non-residential units, we do not exclude these cases from the denominator when computing response rates.

Data Collection

The survey launched on July 3, 2019 with the mailing of an advance letter to the ABS sample of 5,500 households. The open-source web survey launched on August 5, 2019. Data collection, across all samples and modes, closed on September 16, 2019. The probability data collection followed a confidential protocol to facilitate targeted follow-up to non-respondents. The non-probability data collection followed an anonymous protocol. Greater detail across each mode of data collection is provided below.

Probability Data Collection

The first contact with the 5,500 households in the ABS sample was the mailed advance letter (signed by RCC Board of Governors Chair Beverly Ann Cosham) on July 3, 2019. This letter was followed by the questionnaire packet, mailed on July 15, 2019. The questionnaire packet included a cover letter (signed by CSR Academic Director Tom Guterbock), questionnaire booklet, foreign language request postcard, and prepaid return envelope. After the first packet was mailed, it was discovered an insert of program type descriptions was mistakenly left out of the packet. The insert was intended as a reference

to guide respondents when reporting on their participation across RCC's various program types. To address this omission, CSR separately mailed out the insert accompanied by a cover letter explaining the error and reminding households to participate in the survey. This reminder letter was sent on July 25, 2019.

The second questionnaire packet was mailed to non-respondents on August 15, 2019. The second packet included a modified cover letter that included a short url and unique access code to allow participants to complete the survey online. As a final contact, on August 30, non-respondents were sent a closeout postcard that encouraged immediate participation as the survey would soon close. The postcard also included instructions to complete the questionnaire online. Data collection closed on September 16. The full production timeline can be seen below.

Task	Date
Mail advance letters	July 3, 2019
Mail first questionnaire packets	July 15, 2019
Mail reminder letter	July 25, 2019
Mail second questionnaire, web-referral packets	August 15, 2019
Mail closeout reminder postcard	August 30, 2019
Close data collection	September 16, 2019

Table 2-H. Production Timeline for Probability Data Collection

Non-probability Data Collection

Data collection for the online open-source survey began on August 5th, 2019. RCC managed promotion of the non-probability, publicly available survey. Participants could access the public link to complete the questionnaire on the RCC website. The first question in this version asked the respondent if they were accessing the questionnaire on either a personal computer/device or a public computer/device (e.g., at a library, school, etc.). A setting was programmed for the open-source online questionnaire that permitted only one completion per IP Address for respondents who indicated they were using a personal device. This setting was enabled to inhibit the same individual from taking the survey multiple times, also known as "ballot box stuffing."

As an alternative to the web, CSR provided RCC with 400 paper survey packets to make publicly available for community members to pick up. The packet was identical to the one that the ABS participants received, including a language request postcard and prepaid return envelope. These paper packets were made available in early August, around the same time the open-source web survey was launched. Data collection for non-probability responses ended on September 16, 2019.

CSR managed the tracking of responses and performed data entry for all paper completions. Data entry validation was performed on 15% of submitted questionnaires.

Survey Response

In total 1,906 completed responses were collected. This completion count includes probability and non-probability cases across both paper and web completions. The specific breakdown is presented in Table 3 below. Probability responses were deduplicated across the two modes of data collection to ensure only a single response per household was recorded. In instances when a household completed the questionnaire more than once, the first submission was accepted and subsequent entries dropped from the data file.

	Mode of Data Collection									
Sample Type	Paper Web <i>Total</i>									
Probability	1,011	78	1,089							
Non-probability	7	810	817							
Total	1,018	888	1,906							

Table 3-H. Survey completes by mode and sample type

Response Rate

Among the probability sample, 1,089 respondents submitted a completed questionnaire.¹ Following the American Association for Public Opinion Research (AAPOR) disposition codes and response rate calculations,² this number of completes yields an estimated response rate (RR3) of 19.8%. Table 4 presents the counts of final dispositions of all households from the probability sample using AAPOR dispositions.

In addition to the 1,089 completions, five individuals opted-out of the survey. One individual logged into the online survey, but did not answer any questions. Twenty-seven additional, non-duplicate questionnaires were returned to CSR but received after the data collection window had closed. These 27 questionnaires are neither included in the final data file/analysis nor the response rate calculation. The single miscellaneous case refers to an individual that requested a Chinese language version of the questionnaire, and a translated paper questionnaire was sent but the participant never returned it. Four hundred and sixty-three households in the sample had bad mailing addresses and could

¹ A response rate cannot be calculated for the non-probability completions as there is not a starting target sample from which to calculate response. In other words, it is unknown the number of individuals who were aware of the opportunity to participate in the open-source survey yet did not complete a questionnaire for a given reason.

² American Association for Public Opinion Research. *Standard Rates and Definitions: Final dispositions of case codes and outcome rates for surveys*. Ninth Edition, 2016. Available at: http://www.aapor.org/AAPOR_Main/media/publications/Standard-Definitions20169theditionfinal.pdf

not be reached. The mail sent to these 463 households was returned to CSR by the postal service and marked as undeliverable.

AAPOR Code	AAPOR Disposition	Counts	Percent
1.1000	Complete	1,089	19.80%
2.1100	Refusal (Opt-out)	5	0.09%
2.1121	Logged on to survey, did not complete any item	1	0.02%
2.2700	Completed questionnaire, but not returned during field period	27	0.49%
2.900	Miscellaneous	1	0.02%
3.1900	Non-interview – Nothing returned	3,914	71.16%
3.2500	Bad mailing address	463	8.42%
	Total	5,500	100.0%

Table 4-H. Probability sample dispositions

Data Preparation

CSR carried out the data preparation for analysis, which required the labeling, cleaning, and merging of paper and online data across both sample types. While the probability and non-probability data were aggregated, the data were analyzed separately. A comparison of the two sample across all survey questions can be reviewed in Appendix B. All data preparation and analysis was carried out using SPSS.

Weighting

As noted, the probability sampling design for the study included stratification across three strata as a means to increase representativeness across Reston. The low response propensity stratum was sampled at a higher rate while the high response propensity stratum was sampled at a lower rate. To produce accurate survey estimates of Reston as a whole, the probability data were weighted so that each household receives a weight inverse to its probability of selection under the specified sampling design. This weighted adjustment to accommodate the effects of the sampling design is known as base weighting, and was applied to the probability sample.

Once the base-weights were applied, an additional step known as post-stratification weighting was performed on the probability data. When surveying the general population, the demographic profile of the survey respondents rarely matches the profile of the population under study. To address this, post-stratification weighting adjusts the survey data to match the population on selected demographics. By doing so, representativeness of the sample data is improved. Further, to the extent that answers to

survey questions are related to the demographic variables included in the weighting, these post-stratification adjustments also reduce biases in survey estimates.

For this study, CSR weighted the probability data on one variable: race by homeownership. This variable contained eight categories: White homeowner, White renter, African American/Black homeowner, African American/Black renter, Asian homeowner, Asian renter, Multiracial/Other race homeowner, Multiracial/Other race renter. A statistical method called 'rim weighting' or 'raking' was used to adjust the sample proportions on this variable to closely approximate the population proportions on this same demographic.

As can be seen in the table below, renters were under-represented across racial/ethnic affiliations, and White homeowners were over-represented. Post-stratification weighting helped to bring the probability sample in closer alignment to the Reston population on this measure.

	Non- probability Sample		probability Sample		Sam	bility ple hted	Reston		
	Own	Rent	Own			Rent	Own	Rent	
White	76.9%	7.4%	73.4%	10.1%	52.4%	27.5%	51.6%	27.1%	
African- American/Black	2.5%	1.5%	2.6%	1.2%	2.9%	4.2%	2.8%	5.2%	
Asian	3.4%	0.5%	5.9%	1.8%	5.2%	4.1%	5.1%	4.5%	
Multiracial/Other race	6.6%	1.2%	4.2%	0.7%	1.3%	2.5%	1.3%	2.4%	
Total	89.4%	10.6%	86.2%	13.8%	61.8%	38.2%	60.8%	39.2%	

Table 5-H. Samp	le and po	pulation	distributions	across race	by hom	eownership
Table 9 III Sump	ie ana po	paration	ansermonomo	acro 555 ra 66	ny nom	co where ship

The Reston population figures used in weighting and shown in these tables are from the U.S. Census Bureau's American Community Survey (ACS) 5-year Estimates (2012-2017).

Demographic Overview

While the post-stratification weighting only incorporated race by homeownership in its statistical process, other demographic proportions within the weighted probability sample were impacted by weighting.

As seen in Table 6, approximately 61% of the weighted probability respondents were female. The non-probability sample had an even larger portion female (78%). Slightly more than a third of the weighted probability respondents (34%) were over 64 years old, 29% were between the ages of 50 and 64, 13% were aged 40 to 49, and 24% were under 40 years of age. The probability respondents were slightly younger than respondents from the non-probability sample, though both still skewed older than the population. The average age of the weighted probability sample was 55 years old.

	Non- probability		Sa	ability mple	San	ability nple	Reston	
					phted			
	Ν	%	Ν	%	Ν	%	Ν	%
Gender								
Male	146	22.3%	410	39.8%	397	38.7%	22958	47.0%
Female	508	77.7%	619	60.2%	630	61.3%	25879	53.0%
Total	654	100.0%	1029	100.0%	1028	100.0%	48837	100.0%
Age								
18-29	10	1.6%	41	4.1%	73	7.5%	8943	18.3%
30-39	86	14.0%	146	14.7%	163	16.8%	9774	20.0%
40-49	114	18.5%	135	13.6%	124	12.7%	8940	18.3%
50-64	154	25.0%	286	28.9%	279	28.6%	12184	25.0%
65 and above	251	40.8%	382	38.6%	336	34.4%	8996	18.4%
Total	615	100.0%	990	100.0%	975	100.0%	48837	100.0%
Marital status								
Married	469	69.9%	689	66.1%	647	62.2%	25586	52.4%
Divorced or Separated	88	13.1%	142	13.6%	150	14.4%	6835	12.4%
Widowed	47	7.0%	79	7.6%	83	7.9%	1871	3.8%
Single	67	10.0%	132	12.7%	160	15.4%	14545	29.8%
Total	671	100.0%	1089	100.0%	1040	100.0%	48837	100.0%
Household has children in	the hor	ne						
No children	467	70.4%	738	77.5%	741	78.8%	18987	74.6%
Yes, have children	196	29.6%	214	22.5%	199	21.2%	6451	25.4%
Total	663	100.0%	952	100.0%	939	100.0%	25438	100.0%
Hispanic/LatinX origin								
Yes	17	2.6%	51	5.0%	55	5.4%	5284	10.8%
No	628	97.4%	959	95.0%	954	94.6%	43553	89.2%
Total	645	100.0%	1010	100.0%	1009	100.0%	48837	100.0%
Primary language spoken								
English	660	96.6%	985	93.5%	965	91.6%	35431	72.5%
Language other than								
English	23	3.4%	68	6.5%	88	8.4%	13406	27.5%
Total	683	100.0%	1053	100.0%	1053	100.0%	48837	100.0%

Table 6-H. Sample and population distributions across gender, age, marital status, children, Hispanic origin, and language

Approximately 62% of weighted probability respondents were married, with 21% of weighted probability respondents reporting that they had children living in the household. Both the probability and non-probability samples reflect the population well in the proportion of households with children.

Five percent of probability respondents identified themselves as being of Hispanic or LatinX origin, which is a greater proportion than represented in the non-probability sample, though both survey samples show underrepresentation compared to the population of Reston.

Nine in ten weighted probability respondents (92%) reported English to be the primary language spoken in their household, compared to 73% in the population. Of those reporting languages other than English, nearly one-quarter (24%) reported Spanish and an additional one-fifth (20%) reported Chinese as the primary language spoken in their household.

As seen in Table 7, 54% of weighted probability respondents were working full-time, an additional 10% were either working part-time or were self-employed, and 28% percent were retired.

	Non- Probability Sample		Probability Sample Unweighted		Probability Sample Weighted		Reston	
	Ν	%	Ν	%	Ν	%	N	%
Employment status ¹								
Working full-time	297	44.1%	521	50.0%	562	53.8%		
Working part-time	43	6.4%	62	5.9%	59	5.6%		
Working self-employed	38	5.6%	51	4.9%	39	3.7%		
Homemaker	28	4.2%	35	3.4%	39	3.8%		
Retired	244	36.2%	340	32.6%	290	27.8%		
Other	24	3.6%	34	3.3%	54	5.2%		
Total	674	100.0%	1043	100.0%	1043	100.0%		
Household income								
Less than \$50,000	40	8.6%	61	7.8%	94	11.7%	4276	16.8%
\$50,000 to \$99,999	118	25.4%	179	22.8%	222	27.5%	6668	26.2%
\$100,000 to \$149,999	110	23.7%	182	23.2%	177	21.8%	5709	22.4%
\$150,000 and higher	197	42.4%	362	46.2%	316	39.0%	8785	34.5%
Total	465	100.0%	784	100.0%	804	100.0%	25438	100.0%
Education								
Some college or less	65	9.7%	128	12.3%	152	14.7%	17794	36.4%
4-year college	179	26.7%	286	27.4%	302	29.0%	16991	34.8%
Some graduate school or								
more	426	63.6%	630	60.3%	586	56.3%	14052	28.8%
Total	670	100.0%	1044	100.0%	1040	100.0%	48837	100.0%

Table 7-H. Sample and population distributions across employment status, income, and education

¹ Comparable categories are not available in the American Community Survey

Of those reporting their income, 12% had annual household incomes less than \$50,000, over one-quarter (28%) earned \$50,000 to \$100,000, one-fifth (22%) earned \$100,000 to \$150,000, and two-fifths (39%) earned \$150,000 or more. The survey samples did skew towards a higher average income than the general population, though representation is fairly well matched in the middle income categories from \$50,000 to \$149,999.

Approximately 15% of weighted probability residents' highest achieved educational level was some college or less. Twenty-nine percent had attained a four-year college degree. Over half (56%) had done some graduate work or completed a graduate program. Both survey samples skewed toward more education than the general Reston population.

Margin of Error

The margin of error for the *probability* sample³ is approximately +/- 3.7 percent at the 95 percent level of confidence. This means that if the survey was repeated with 100 different random samples, the results of the survey would be within 3.7 percentage points of the population mean in 95 out of those 100 iterations of the survey. If there were no other sources of error in the survey besides sampling error, it would also mean that these probability survey results have a 95% chance of being within 3.7 percentage points of the results that would have been obtained if all households in Reston had been surveyed and all had responded. Note that there are other sources of error in surveys besides sampling error that can be difficult or impossible to measure, these include measurement error (problems with question wording) and non-response bias (differences between those who respond and those who do not).

The margin of error is affected by the weighting of the probability dataset. The estimate of +/- 3.7 percent takes that design effect⁴ into account. The margin of error also takes the finite population correction factor (FPC)⁵ into account. Note, that every question on the survey has its own margin of error. The overall calculation presented here is for a question answered by all respondents with a 50-50 response distribution. Margins of error would be larger for questions answered by smaller numbers of respondents or for subgroups in the data. On the other hand, questions with a lopsided response pattern (e.g. an 80-20 response pattern) and answered by all respondents will have a smaller margin of error.

³ A margin of error cannot be calculated for the study's non-probability sample.

⁴ The design effect due to weighting is 1.625.

⁵ The probability sample's finite population correction factor is 0.978. The FPC is appropriate when the sample is drawn without replacement from more than 5% of the population, which applies to this study's probability sampling technique.